BOROUGH OF KEANSBURG COUNTY OF MONMOUTH, NEW JERSEY

AUDIT REPORT FOR THE YEAR ENDED DECEMBER 31, 2022

BOROUGH OF KEANSBURG COUNTY OF MONMOUTH, NEW JERSEY TABLE OF CONTENTS FOR THE YEAR ENDED DECEMBER 31, 2022

	<u>Exhibit</u>	Page
Independent Auditor's Report		1
Independent Auditor's Report on Internal Control Over Financial		
Reporting and on Compliance and Other Matters Based on an Audit of		-
Financial Schedules Performed in Accordance with Government Auditing Standards		5
Financial Schedules		
Current Fund		
Statements of Assets, Liabilities, Reserves and Fund Balance - Regulatory Basis	A	9
Statements of Operations and Changes in Fund		
Balance - Regulatory Basis	A-1	11
Statement of Revenues - Regulatory Basis	A-2	12
Statement of Expenditures - Regulatory Basis	A-3	14
<u>Trust Fund</u>		
Statements of Assets, Liabilities, Reserves and Fund Balance - Regulatory Basis	В	21
General Capital Fund		
Statements of Assets, Liabilities, Reserves and Fund Balance - Regulatory Basis	C	22
Statement of Fund Balance - Regulatory Basis	C-1	23
Water/Sewer Utility Fund		
Statements of Assets, Liabilities, Reserves and Fund Balance - Regulatory Basis	D	24
Statements of Operations and Changes in Fund		
Balance – Regulatory Basis	D-1	26
Statement of Fund Balance - Regulatory Basis	D-2	27
Statement of Revenues - Regulatory Basis	D-3	28
Statement of Expenditures - Regulatory Basis	D-4	29
General Fixed Assets Account Group		
Statements of Assets, Liabilities, Reserves and Fund Balance - Regulatory Basis	Е	30
Notes to Financial Schedules		33

BOROUGH OF KEANSBURG COUNTY OF MONMOUTH, NEW JERSEY TABLE OF CONTENTS

FOR THE YEAR ENDED DECEMBER 31, 2022

Additional Information	Schedule	Page
Current Fund		
Schedule of Cash and Investments - Treasurer	A-4	81
Schedule of Change Fund and Petty Cash Fund	A-5	82
Schedule of Due From State of New Jersey -		
Senior Citizens' and Veterans' Deductions	A-6	83
Schedule of Taxes Receivable and Analysis of Property Tax Levy	A-7	84
Schedule of Tax Title Liens Receivable	A-8	85
Schedule of Property Acquired for Taxes	A-9	86
Schedule of Revenue Accounts Receivable	A-10	87
Schedule of Reserve for Grants - Appropriated	A-11	88
Schedule of Reserve for Grants - Unappropriated	A-12	89
Schedule of 2021 Appropriation Reserves	A-13	90
Schedule of Accounts Payable	A-14	92
Schedule of Encumbrances Payable	A-15	93
Schedule of Prepaid Taxes	A-16	94
Schedule of Property Tax Overpayments	A-17	95
Schedule of Local School District Tax Payable	A-18	96
Schedule of County Taxes Payable	A-19	97
Schedule of Outside Liens Payable	A-20	98
Schedule of Payroll Deductions Payable	A-21	99
Schedule of Due to State	A-22	100
Schedule of Various Reserves	A-23	101
Schedule of Grants Receivable	A-24	102
Schedule of Encumbrances Payable	A-25	103
<u>Trust Fund</u>		
Schedule of Cash	B-1	107
Schedule of Due From State of New Jersey - Animal Control Trust Fund	B-2	108
Schedule of Reserve for Animal Control Fund Expenditures	B-3	109
Schedule of Reserve for Various Trust Funds	B-4	110
Schedule of Reserve for Funds Held by Trustee - LOSAP	B-5	111
Schedule of Investments - LOSAP	B-6	112
	<u>Schedule</u>	Page
General Capital Fund Sala dula of Caph and Investments Transporter	C_{i}^{2}	115
Schedule of Cash and Investments - Treasurer	C-2	115
Schedule of General Capital Fund Cash	C-3	116
Schedule of Deferred Charges to Future Taxation - Funded	C-4	117
Schedule of Deferred Charges To Future Taxation - Unfunded	C-5	118
Schedule of State, Federal, and Local Grants Receivable	C-6	119
Schedule of Encumbrances Payable	C-7	120
Schedule of Serial Bonds Payable	C-8	121
Schedule of Bond Anticipation Notes	C-9	122
Schedule of MCIA Equipment Lease Purchase Obligations Payable	C-10	123
Schedule of General Capital Loan Payable - Green Acres Loan	C-11	124
Schedule of Improvement Authorizations	C-12	125
Schedule of Miscellaneous Reserves	C-13	126
Schedule of Bonds and Notes Authorized But Not Issued	C-14	127

BOROUGH OF KEANSBURG COUNTY OF MONMOUTH, NEW JERSEY TABLE OF CONTENTS FOR THE YEAR ENDED DECEMBER 31, 2022

Water/Sewer Utility Fund		
Schedule of Cash and Investments - Treasurer	D-5	131
Schedule of Analysis of Water and Sewer Utility Cash	D-6	132
Schedule of Change Funds	D-7	133
Schedule of Consumer Accounts Receivable	D-8	134
Schedule of Deposit with Bayshore Regional Sewerage Authority	D-9	135
Schedule of Fixed Capital	D-10	136
Schedule of Fixed Capital Authorized and Uncompleted	D-11	137
Schedule of 2021 Appropriation Reserves	D-12	138
Schedule of Prepaid Rents	D-13	139
Schedule of Encumbrances Payable	D-14	140
Schedule of Water and Sewer Rents Overpayments	D-15	141
Schedule of Due from Water and Sewer Utility Capital Fund	D-16	142
Schedule of Accrued Interests on Bonds, Notes, and Loans	D-17	143
Schedule of Serial Bonds	D-18	144
Schedule of Environmental Infrastructure Trust Loans	D-19	145
Schedule of Reserve for Capital Projects	D-20	146
Schedule of Improvement Authorizations	D-21	147
Schedule of Reserve for Amortization	D-22	148
Schedule of Reserve for Deferred Amortization	D-23	149
Schedule of Reserve for Capital Improvement Fund	D-24	150
Schedule of Municipal Liens	D-25	151
Schedule of Bonds and Notes Authorized But Not Issued	D-26	152
General Fixed Assets Account Group		
Schedule of Changes in General Fixed Assets	E-1	155
PART II		
Schedule of Financial Statement Findings - Government Auditing Standards		
Independent Auditor's Report on Compliance for Each Major Program and On		
Internal Control Over Compliance Required by NJ OMB Circular 15-08		161
Schedule of Expenditures of State Financial Assistance		165
Notes to Schedule of Expenditures of State Financial Assistance		167
Schedule of Findings and Questioned Costs		169
Summary Schedule of Prior Year Audit Findings & Questions Costs		
as Prepared by Management		173
PART III		
Letter of Comments and Recommendations - Regulatory Basis		
Officials in Office		177
Contracts and Agreements Required to be Advertised by (N.J.S.A.40A:11-4)		179
Collection of Interest on Delinquent Taxes and Assessments		180
Other Comments (Findings)		180
Recommendations		180
Appreciation		181



BOROUGH OF KEANSBURG COUNTY OF MONMOUTH

PART I

INDEPENDENT AUDITOR'S REPORTS AND FINANCIAL STATEMENTS FOR THE YEAR ENDED DECEMBER 31, 2022



INDEPENDENT AUDITOR'S REPORT

Honorable Mayor and Members of the Borough Council Borough of Keansburg Keansburg, New Jersey 07734

Opinions

We have audited the accompanying financial statements of the various funds and account group of the Borough of Keansburg, which comprise the statements of assets, liabilities, reserves and fund balance – regulatory basis as of December 31, 2022 and 2021, and the related statements of operations and changes in fund balance – regulatory basis for the years then ended and the statements of revenues – regulatory basis and statement of expenditures – regulatory basis for the year ended December 31, 2022, and the related notes to the financial statements.

Unmodified Opinion on Regulatory Basis of Accounting

In our opinion, the financial statements referred to above present fairly, in all material respects, the assets, liabilities, reserves and fund balance – regulatory basis of the Borough of Keansburg, as of December 31, 2022 and 2021, and the results of its operations and changes in fund balance – regulatory basis for the years then ended and the statements of revenues – regulatory basis, statements of expenditures – regulatory basis for the year ended December 31, 2022, in accordance with the financial reporting provisions of the Division of Local Government Services, Department of Community Affairs, State of New Jersey as described in Note 1.

Adverse Opinion on U.S. Generally Accepted Accounting Principles

In our opinion, because of the significance of the matter discussed in the Basis for Adverse Opinion on U.S. Generally Accepted Accounting Principles section of our report, the financial statements referred to above do not present fairly, in accordance with accounting principles generally accepted in the United States of America, the financial position of the Borough of Keansburg, as of December 31, 2022 and 2021, or the results of its operations and changes in fund balance for the years then ended.

Basis for Opinions

We conducted our audit in accordance with auditing standards generally accepted in the United States of America and the standards applicable to financial audits contained in *Government Auditing Standards*, issued by the Comptroller General of the United States; and in compliance with audit requirements prescribed by the Division of Local Government Services, Department of Community Affairs, State of New Jersey. Our responsibilities under those standards are further described in the Auditor's Responsibilities for the Audit of the Financial Statements section of our report. We are required to be independent of the Borough of Keansburg and to meet our other ethical responsibilities, in accordance with the relevant ethical requirements relating to our audit. We believe that the audit evidence we have obtained is sufficient and appropriate to provide a basis for our audit opinions.

Basis for Adverse Opinion on U.S. Generally Accepted Accounting Principles

As described in Note 1, the financial statements are prepared by the Borough of Keansburg, on the basis of the financial reporting provisions of the Division of Local Government Services, Department of Community Affairs, State of New Jersey, which is a basis of accounting other than accounting principles generally accepted in the United States of America, to meet the requirements of the Division of Local Government Services, Department of Community Affairs, State of New Jersey. The effects on the financial statements of the variances between the regulatory basis of accounting described in Note 1 and accounting principles generally accepted in the United States of America, although not reasonably determinable, are presumed to be material and pervasive.

Responsibilities of Management for the Financial Statements

Management is responsible for the preparation and fair presentation of these financial statements in accordance with the financial reporting provisions of the Division of Local Government Services, Department of Community Affairs, State of New Jersey. Management is also responsible for the design, implementation, and maintenance of internal control relevant to the preparation and fair presentation of financial statements that are free from material misstatement, whether due to fraud or error.

Auditor's Responsibilities for the Audit of the Financial Statements

Our objectives are to obtain reasonable assurance about whether the financial statements as a whole are free from material misstatement, whether due to fraud or error, and to issue an auditor's report that includes our opinion. Reasonable assurance is a high level of assurance but is not absolute assurance and therefore is not a guarantee that an audit conducted in accordance with generally accepted auditing standards, *Government Auditing Standards*, and audit requirements prescribed by the Division of Local Government Services, Department of Community Affairs, State of New Jersey will always detect a material misstatement when it exists. The risk of not detecting a material misstatement resulting from fraud is higher than for one resulting from error, as fraud may involve collusion, forgery, intentional omissions, misrepresentations, or the override of internal control. Misstatements are considered material if there is a substantial likelihood that, individually or in the aggregate, they would influence the judgment made by a reasonable user based on the financial statements.

In performing an audit in accordance with generally accepted auditing standards, *Government Auditing Standards*, and audit requirements prescribed by the Division of Local Government Services, Department of Community Affairs, State of New Jersey, we:

- Exercise professional judgment and maintain professional skepticism throughout the audit.
- Identify and assess the risks of material misstatement of the financial statements, whether due to fraud or error, and design and perform audit procedures responsive to those risks. Such procedures include examining, on a test basis, evidence regarding the amounts and disclosures in the financial statements.
- Obtain an understanding of internal control(s) relevant to the audit in order to design audit procedures that are appropriate in the circumstances, but not for the purpose of expressing an opinion on the effectiveness of the Borough of Keansburg's internal control. Accordingly, no such opinion is expressed.
- Evaluate the appropriateness of accounting policies used and the reasonableness of significant accounting estimates made by management, as well as evaluate the overall presentation of the financial statements.
- Conclude whether, in our judgment, there are conditions or events, considered in the aggregate, that raise substantial doubt about the Borough of Keansburg's ability to continue as a going concern for a reasonable period of time.

We are required to communicate with those charged with governance regarding, among other matters, the planned scope and timing of the audit, significant audit findings, and certain internal control-related matters that we identified during the audit.

Supplementary Information

Our audit was conducted for the purpose of forming opinions on the financial statements that collectively comprise the Borough of Keansburg's basic financial statements. The accompanying supplemental schedules presented for the various funds and letter of comments and recommendations section are presented for purposes of additional analysis as required by the Division of Local Government Services, Department of Community Affairs, State of New Jersey and are not a required part of the basic financial statements. The schedule of state financial assistance, as required by New Jersey OMB's Circular 15-08, Single Audit Policy for Recipients of Federal Grants, State Grants, and State Aid are also presented for purposes of additional analysis and are not a required part of the basic financial statements. Such information is the responsibility of management and was derived from and relates directly to the underlying accounting and other records used to prepare the basic financial statements. The information has been subjected to the auditing procedures applied in the audit of the basic financial statements and certain additional procedures, including comparing and reconciling such information directly to the underlying accounting and other records used to prepare the basic financial statements themselves, and other additional procedures in accordance with auditing standards generally accepted in the United States of America. In our opinion, the information is fairly stated, in all material respects, in relation to the financial statements of each of the respective individual funds and account group taken as a whole.

Other Reporting Required by Government Auditing Standards

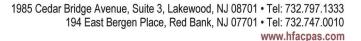
In accordance with Government Auditing Standards, we have also issued our report dated July 12, 2023, on our consideration of the Borough of Keansburg's internal control over financial reporting and on our tests of its compliance with certain provisions of laws, regulations, contracts, and grant agreements and other matters. The purpose of that report is solely to describe the scope of our testing of internal control over financial reporting and compliance and the results of that testing, and not to provide an opinion on the effectiveness of the Borough of Keansburg's internal control over financial reporting or on compliance. That report is an integral part of an audit performed in accordance with Government Auditing Standards in considering the Borough of Keansburg's internal control over financial reporting and compliance.

Respectfully submitted,

HOLMAN FRENIA ALLISON, P.C.

Robert W. Allison Certified Public Accountant Registered Municipal Accountant RMA No. 483

Lakewood, New Jersey July 12, 2023 This page intentionally left blank





INDEPENDENT AUDITOR'S REPORT ON INTERNAL CONTROL OVER FINANCIAL REPORTING AND ON COMPLIANCE AND OTHER MATTERS BASED ON AN AUDIT OF FINANCIAL STATEMENTS PERFORMED IN ACCORDANCE WITH GOVERNMENT AUDITING STANDARDS

Honorable Mayor and Members of the Borough Council Borough of Keansburg Keansburg, New Jersey 07734

We have audited, in accordance with the auditing standards generally accepted in the United States of America, the standards applicable to financial audits contained in *Government Auditing Standards* issued by the Comptroller General of the United States and audit requirements as prescribed by the Division of Local Government Services, Department of Community Affairs, State of New Jersey, the financial statements-regulatory basis of the Borough of Keansburg, as of and for the year ended December 31, 2022, and the related notes to the financial statements, which collectively comprise the Borough's basic financial statements, and have issued our report thereon dated July 12, 2023. Our report indicated that the Borough's financial statements were not prepared in accordance with accounting principles generally accepted in the United States of America but rather prepared in accordance with the regulatory basis of accounting prescribed by the Division of Local Government Services, Department of Community Affairs, State of New Jersey.

Report on Internal Control Over Financial Reporting

In planning and performing our audit of the financial statements, we considered the Borough's internal control over financial reporting (internal control) as a basis for designing audit procedures that are appropriate in the circumstances for the purpose of expressing our opinions on the financial statements, but not for the purpose of expressing an opinion on the effectiveness of the Borough's internal control. Accordingly, we do not express an opinion on the effectiveness of the Borough's internal control.

A deficiency in internal control exists when the design or operation of a control does not allow management or employees, in the normal course of performing their assigned functions, to prevent, or detect and correct, misstatements on a timely basis. A material weakness is a deficiency, or a combination of deficiencies, in internal control, such that there is a reasonable possibility that a material misstatement of the entity's financial statements will not be prevented, or detected and corrected on a timely basis. A significant deficiency is a deficiency, or a combination of deficiencies, in internal control that is less severe than a material weakness, yet important enough to merit attention by those charged with governance.

Our consideration of internal control was for the limited purpose described in the first paragraph of this section and was not designed to identify all deficiencies in internal control that might be material weaknesses or significant deficiencies. Given these limitations, during our audit we did not identify any deficiencies in internal control that we consider to be material weaknesses. However, material weaknesses or significant deficiencies may exist that have not been identified.

Report on Compliance and Other Matters

As part of obtaining reasonable assurance about whether the Borough's financial statements are free from material misstatement, we performed tests of its compliance with certain provisions of laws, regulations, contracts, and grant agreements, noncompliance with which could have a direct and material effect on the determination of financial statement amounts. However, providing an opinion on compliance with those provisions was not an objective of our audit, and accordingly, we do not express such an opinion. The results of our tests disclosed no instances of noncompliance or other matters that are required to be reported under *Government Auditing Standards* and audit requirements as prescribed by the Division of Local Government Services, Department of Community Affairs, State of New Jersey.

Purpose of this Report

The purpose of this report is solely to describe the scope of our testing of internal control and compliance and the results of that testing, and not to provide an opinion on the effectiveness of the Borough's internal control or on compliance. This report is an integral part of an audit performed in accordance with *Government Auditing Standards* and audit requirements as prescribed by the Division of Local Government Services, Department of Community Affairs, State of New Jersey in considering the Borough's internal control and compliance. Accordingly, this communication is not suitable for any other purpose.

Respectfully Submitted,

HOLMAN FRENIA ALLISON, P.C.

Robert W. Allison Certified Public Accountant Register Municipal Accountant RMA No. 483

Lakewood, New Jersey July 12, 2023 BASIC FINANCIAL STATEMENTS

This page intentionally left blank

BOROUGH OF KEANSBURG COUNTY OF MONMOUTH, NEW JERSEY CURRENT FUND

STATEMENTS OF ASSETS, LIABILITIES, RESERVES AND FUND BALANCE - REGULATORY BASIS DECEMBER 31, 2022 AND 2021

Assets	Reference	2022	<u>2021</u>
Cash and Investments - Treasurer	A-4	\$ 6,357,737.26	\$ 6,460,298.60
Change Fund and Petty Cash Fund	A-5	675.00	625.00
Due From State of New Jersey -			
Chap. 73, P.L. 1976	A-6	6,141.34	7,141.34
		6,364,553.60	6,468,064.94
Receivables and Other Assets With			
Full Reserves:			
Taxes Receivable	A-7	531,471.65	611,646.21
Tax Title Liens	A-8	-	193,366.81
Property Acquired for Taxes			
Assessed Valuation	A-9	1,018,900.00	453,200.00
Due From Grant Fund	A	-	6,914.00
Due from Animal Control	В	2,090.86	
		1,552,462.51	1,265,127.02
Deferred Charges:			
Special Emergency Appropriations	A	120,000.00	180,000.00
		120,000.00	180,000.00
Total Operating Fund		8,037,016.11	7,913,191.96
State and Federal Grant Fund:			
Cash	A-4	15,503.93	592,224.51
Grants Receivable	A-24	1,062,570.49	59,157.48
Total Grant Fund		1,078,074.42	651,381.99
Total Assets		\$ 9,115,090.53	\$ 8,564,573.95

BOROUGH OF KEANSBURG COUNTY OF MONMOUTH, NEW JERSEY CURRENT FUND

STATEMENTS OF ASSETS, LIABILITIES, RESERVES AND FUND BALANCE - REGULATORY BASIS DECEMBER 31, 2022 AND 2021

<u>Liabilities</u> , Reserves and Fund Balance	Reference	2022	<u>2021</u>
Appropriation Reserves	A-3	\$ 797,119.39	\$ 982,449.12
Accounts Payable	A-14	219,691.29	192,984.28
Encumbrances Payable	A-15	581,026.39	523,989.30
Prepaid Taxes	A-16	182,807.53	200,948.77
Tax Overpayments	A-17	13,532.90	-
County Taxes Payable	A-19	-	2,128.09
Outside Liens Payable	A-20	12,656.84	-
Payroll Deductions Payable	A-21	180,794.87	151,558.49
Due To State of New Jersey:			
Marriage License Fees	A-22	1,298.00	898.00
Reserve for:			
Municipal Relief Fund	A-23	95,232.00	-
Revaluation	A-23	-	9,614.75
Demolitions	A-23	24,185.90	99,185.90
Tax Appeals	A-23	 188,166.55	 200,000.00
		2,296,511.66	2,363,756.70
Reserve for Receivables	A	1,552,462.51	1,265,127.02
Fund Balance	A-1	 4,188,041.94	 4,284,308.24
Total Operating Fund		 8,037,016.11	 7,913,191.96
State and Federal Grant Fund:			
Encumbrances Payable	A-25	29,226.75	29,830.30
Due to Trust Other Fund	A	900,000.00	-
Due to Current Fund	A	-	6,914.00
Reserve for Grants:			
Appropriated	A-11	119,199.02	82,021.24
Unappropriated	A-12	29,648.65	532,616.45
Total Grant Fund		 1,078,074.42	651,381.99
Total Liabilities, Reserves and Fund Balance		\$ 9,115,090.53	\$ 8,564,573.95

BOROUGH OF KEANSBURG COUNTY OF MONMOUTH, NEW JERSEY CURRENT FUND

STATEMENTS OF OPERATIONS AND CHANGES IN FUND BALANCE - REGULATORY BASIS

FOR THE YEARS ENDED DECEMBER 31, 2022 AND 2021

	2022	<u>2021</u>
Revenue and Other Income Realized:	A 2 177 000 00	Ф. 2227.404.55
Fund Balance Utilized	\$ 2,175,000.00	\$ 2,237,494.55
Miscellaneous Revenues Anticipated	5,161,666.95	4,069,020.99
Receipts From Delinquent Taxes	645,028.42	687,152.23
Receipts From Current Taxes	20,400,899.78	19,316,255.21
Non-Budget Revenue Other Credit To Income:	567,335.90	543,295.34
Net Cancellation of Grants	_	6,914.00
Unexpended Balance of Appropriation Reserves	893,925.31	1,253,489.99
Prior Years Interfunds Returned	6,914.00	787.32
Adjustment to Change Fund	50.00	_
Cancellation of Accounts Payable	300.00	5,050.41
,		
Total Revenue	29,851,120.36	28,119,460.04
Expenditures:		
Budget Appropriations Within "CAPS":		
Operations:		
Salaries and Wages	7,754,100.00	7,547,500.00
Other Expenses	6,265,850.00	6,168,800.00
Deferred Charges and Statutory		
Expenditures	2,114,333.00	2,002,809.00
Appropriations Excluded From "CAPS":		
Operations:	227 522 00	225 522 00
Salaries and Wages	237,532.00	235,532.00
Other Expenses	1,152,573.14	193,276.13
Capital Improvement Fund	50,000.00	50,000.00
Municipal Debt Service Deferred Charges	1,607,240.67 60,000.00	1,572,140.66 60,000.00
Local District School Tax	6,490,490.00	5,820,240.00
County Taxes Payable	1,979,578.20	1,805,297.96
Interfunds Advances	1,777,376.20	6,914.00
Adjustment to Payroll	51,951.93	15,504.03
Cancel Outside Lien	8,737.72	<u> </u>
Total Expenditures	27,772,386.66	25,478,013.78
Excess/(Deficit) in Revenue	2,078,733.70	2,641,446.26
Fund Balance, January 1	4,284,308.24	3,880,356.53
	6,363,041.94	6,521,802.79
Decreased By: Utilized as Anticipated Revenue	2,175,000.00	2,237,494.55
•		
Fund Balance, December 31	\$ 4,188,041.94	\$ 4,284,308.24

BOROUGH OF KEANSBURG COUNTY OF MONMOUTH, NEW JERSEY CURRENT FUND STATEMENT OF REVENUES - REGULATORY BASIS

FOR THE YEAR ENDED DECEMBER 31, 2022

Miscellaneous Revenues]	Budget	Budget <u>Amendments</u>	Realized		Excess/ (Deficit)
Alcoholic Beverages	Fund Balance Anticipated	\$ 2	,175,000.00	\$ -	\$ 2,175,000.00	\$	
Abbabic Reverages							
Other 30,000,00 41,815,00 11,815,00 Fees and Centits 500,000,00 42,95,305,7 (70,469,43) Fines and Costs: 310,000,00 386,758,46 76,788,46 Interest and Costs on Taxes 125,000,00 156,697,17 31,697,17 Parking Mexes 255,000,00 81,848,28 66,484,28 PILCT: 600,000,00 \$81,848,28 66,848,28 PILCT: 700,000,00 \$81,844,28 66,842,28 PILCT: 600,000,00 \$82,619,75 (73,80,25) Church St. Corp - Fallon Manor 5,000,00 \$82,619,75 (73,80,25) Church St. Corp - Fallon Manor 5,000,00 \$20,450,00							
Fines and Permits	_			-			
Fines and Costs:				-			
Municipal Court			500,000.00	-	429,530.57		(70,469.43)
Interest and Costs on Taxes			310 000 00		386 758 46		76 758 46
Parking Meters 255,000.00 315,488.90 60,488.90 Interest on Investments and Deposits 15,000.00 315,488.90 66,484.28 PILOT: Grandview Apartments 90,000.00 - 82,619.75 (7,380.25) Church St. Corp - Fallon Manor 5,000.00 - 5,396.00 366.00 Church St. Corp - Fallon Manor 5,000.00 - 5,396.00 366.00 Church St. Corp - Fallon Manor 5,000.00 - 5,381.25 8811.25 Rental of Borough Property 35,000.00 - 5,831.25 8811.25 Rental of Borough Property 35,000.00 - 205,112.70 (14,887.28) Consolidated Municipal Property Tax Relief Aid 182,107.00 - 182,1	*			-			
Interest on Investments and Deposits 15,000.00 - 81,484.28 66,484.28 PIL.OT: Grandview Apartments 90,000.00 - 82,619.75 (7,380.25) Ghurch St. Corp - Fallon Manor 5,000.00 - 5,396.00 396.00 Church St. Corp - McGrath Towers 15,000.00 - 5,381.25 831.25				_			
PILOT: Grandview Apartments 90,000.00 \$82,619.75 (7,380.25) Church St. Corp - Fallon Manor 5,000.00 \$2,000.00 396.00 Church St. Corp - Fallon Manor 5,000.00 \$2,0245.00 52,45.00 Church St. Corp - McGrath Tovers 15,000.00 \$2,000.00 \$2,4125.00 62,200.00 Church St. Corp - McGrath Tovers 15,000.00 \$3,831.25 831.25 Rental of Borough Property 35,000.00 \$41,250.00 62,200.00 Cove on the Bay 220,000.00 \$2,000.12.72 (4,887.28) Consolidated Municipal Property Tax Relief Aid 182,107.00 \$184,134.00 \$182,107.00 \$184,134.00 \$182,107.00 \$184,134.00 \$182,107.00 \$184,134.00 \$184	e e e e e e e e e e e e e e e e e e e			_			
Charle St. Corp - Fallon Manor	*		10,000.00		01,101120		00,101120
Church St. Corp - Fallon Manor			90,000.00	-	82,619.75		(7,380.25)
Church St. Corp. McGrath Towers	*		5,000.00	-	5,396.00		396.00
Rental of Borough Property			15,000.00	-	20,245.00		5,245.00
Cove on the Bay 220,000.00 - 205,112.72 (14,887.28) Consolidated Municipal Property Tax Relief Aid 182,107.00 - 182,107.00 - Energy Receipts Tax (P.L. 1997, Chaps. 162 & 167) 1,643,524.00 - 1,643,524.00 - Uniform Construction Code Fees 150,000.00 - 154,134.00 4,134.00 Interlocal Service Agreement - School Resource Officer 63,000.00 - 63,000.00 - Public and Private Revenues OffSet with Appropriations: 8,000.00 - 2,587.01 - Body Armor Grant 2,587.01 - 2,587.01 - Highway Safety 400.00 - 400.00 - Safe and Secure Communities 3,991.00 - 3,290.00 - Recycling Tonnage Grant 720.00 - 720.00 - Drunk Driving Enforcement Grant 720.00 - 720.00 - State Parks Grant 894.46 - 894.46 - NDICA - Public Beach House Renovation - 1,000.00 <td< td=""><td>Keansburg Housing Authority</td><td></td><td>5,000.00</td><td>-</td><td>5,831.25</td><td></td><td>831.25</td></td<>	Keansburg Housing Authority		5,000.00	-	5,831.25		831.25
Consolidated Municipal Property Tax Relief Aid 182,107.00 - 182,107.00 - 1	Rental of Borough Property		35,000.00	-	41,250.00		6,250.00
Energy Receipts Tax (P.L. 1997, Chaps. 162 & 167)	Cove on the Bay		220,000.00	-	205,112.72		(14,887.28)
Diniform Construction Code Fees 150,000.00 - 154,134.00 4,134.00 1.1016 m Construction Code Fees 150,000.00 - 63,0			182,107.00	-	182,107.00		-
Public and Private Revenues Offset with Appropriations: Body Armor Grant	Energy Receipts Tax (P.L. 1997, Chaps. 162 & 167)	1	,643,524.00	-	1,643,524.00		-
Public and Private Revenues Offset with Appropriations: Body Armor Grant				-			4,134.00
Body Armor Grant			63,000.00	-	63,000.00		-
Highway Safety	11 1						
Safe and Secure Communities Program 32,400.00 - 32,400.00 - Recycling Tonnage Grant 3,991.90 - 3,991.90 - Drunk Driving Enforcement Grant 720.00 - 720.00 - Clean Communities 19,939.32 - 19,939.32 - State Parks Grant 894.46 - 894.46 - NIDCA - Public Beach House Renovation - 1,000,000.00 1,000,000.00 - Bulletproof Vest Partnership Grant - 10,460.45 10,460.45 - Others Special Items: - 10,460.45 10,460.45 - Uniform Fire Safety Act 5,000.00 - 4,864.00 (136.00) Cable TV Fees 125,000.00 - 130,007.67 5,007.67 Leased Property - Cingular Wireless 45,000.00 - 46,838.04 1,838.04 Reserve for Demolition 75,000.00 - 75,000.00 - 75,000.00 - Total Miscellaneous Revenues 3,969,563.69 1,010,460.45 5,	•			-			-
Recycling Tonnage Grant 3,991.90 - 3,991.90 - Drunk Driving Enforcement Grant 720.00 - 720.00 - Clean Communities 19,393.22 - 19,939.32 - State Parks Grant 894.46 - 894.46 - NIDCA - Public Beach House Renovation - 1,000,000.00 1,000,000.00 - Bulletproof Vest Partnership Grant - 10,460.45 10,460.45 - Other Special Items: Total Items: Total Mescalare Very Property - Cingular Wireless 125,000.00 - 4,864.00 (136.00) Cable TV Fees 125,000.00 - 4,864.00 (136.00) Cable TV Fees 125,000.00 - 46,838.04 1,838.04 Reserve for Demolition 75,000.00 - 75,000.00 - Total Miscellaneous Revenues 3,969,563.69 1,010,460.45 5,161,666.95 181,642.81 Amount to be Raised by Taxes for Support of Municipal Purposes Including Reserve for Uncollected Taxes 12,434,300.86 - 12,930,831.58 496,530.72<				-			-
Drunk Driving Enforcement Grant 720.00 - 720.00 - Clean Communities 19,939.32 - 19,939.32 - State Parks Grant 894.46 - 894.46 - NIDCA - Public Beach House Renovation - 1,000,000.00 1,000,000.00 - Bulletproof Vest Partnership Grant - 10,460.45 10,460.45 - - Other Special Items: Uniform Fire Safety Act 5,000.00 - 4,864.00 (136.00) Cable TV Fees 125,000.00 - 130,007.67 5,007.67 Leased Property - Cingular Wireless 45,000.00 - 46,838.04 1,838.04 Reserve for Demolition 75,000.00 - 75,000.00 - 75,000.00 - Total Miscellaneous Revenues 3,969,563.69 1,010,460.45 5,161,666.95 181,642.81 Receipts From Delinquent Taxes 660,000.00 - 645,028.42 (14,971.58) Amount to be Raised by Taxes for Support of Municipal Budget: 1,2434,300.86 - 12,930,831.58 4				-			-
Clean Communities 19,939.32 - 19,939.32 - State Parks Grant 894.46 - 894.46 - NJDCA - Public Beach House Renovation - 1,000,000.00 1,000,000.00 - Bulletproof Vest Partnership Grant - 10,460.45 10,460.45 - Other Special Items: - 10,460.45 10,460.45 - Uniform Fire Safety Act 5,000.00 - 4,864.00 (136.00) Cable TV Fees 125,000.00 - 130,007.67 5,007.67 Leased Property - Cingular Wireless 45,000.00 - 46,838.04 1,838.04 Reserve for Demolition 75,000.00 - 75,000.00 - Total Miscellaneous Revenues 3,969,563.69 1,010,460.45 5,161,666.95 181,642.81 Receipts From Delinquent Taxes 660,000.00 - 645,028.42 (14,971.58) Amount to be Raised by Taxes for Support of Municipal Purposes Including Reserve for Uncollected Taxes 12,434,300.86 - 12,930,831.58 496,530.72 Budget Totals				-			-
State Parks Grant 894.46 - 894.46 - 894.46 - NDDCA - Public Beach House Renovation - 1,000,000.00 1,000,000.00 -	e e e e e e e e e e e e e e e e e e e			-			-
NJDCA - Public Beach House Renovation - 1,000,000.00 1,000,000.00 - 1,000,000.00 - 1,000,000.0				-			-
Bulletproof Vest Partnership Grant - 10,460.45 10,460.45 - Other Special Items: Uniform Fire Safety Act 5,000.00 - 4,864.00 (136.00) Cable TV Fees 125,000.00 - 130,007.67 5,007.67 Leased Property - Cingular Wireless 45,000.00 - 46,838.04 1,838.04 Reserve for Demolition 75,000.00 - 75,000.00 - - Total Miscellaneous Revenues 3,969,563.69 1,010,460.45 5,161,666.95 181,642.81 Receipts From Delinquent Taxes 660,000.00 - 645,028.42 (14,971.58) Amount to be Raised by Taxes for Support of Municipal Budget: Local Tax for Municipal Purposes Including Reserve for Uncollected Taxes 12,434,300.86 - 12,930,831.58 496,530.72 Budget Totals 19,238,864.55 1,010,460.45 20,912,526.95 663,201.95 Non-Budget Revenue - - 567,335.90 567,335.90				1 000 000 00			-
Other Special Items: 5,000.00 - 4,864.00 (136.00) Cable TV Fees 125,000.00 - 130,007.67 5,007.67 Leased Property - Cingular Wireless 45,000.00 - 46,838.04 1,838.04 Reserve for Demolition 75,000.00 - 75,000.00 - 75,000.00 - Total Miscellaneous Revenues 3,969,563.69 1,010,460.45 5,161,666.95 181,642.81 Receipts From Delinquent Taxes 660,000.00 - 645,028.42 (14,971.58) Amount to be Raised by Taxes for Support of Municipal Budget: Local Tax for Municipal Purposes Including Reserve for Uncollected Taxes 12,434,300.86 - 12,930,831.58 496,530.72 Budget Totals 19,238,864.55 1,010,460.45 20,912,526.95 663,201.95 Non-Budget Revenue - - 567,335.90 567,335.90							-
Uniform Fire Safety Act 5,000.00 - 4,864.00 (136.00) Cable TV Fees 125,000.00 - 130,007.67 5,007.67 Leased Property - Cingular Wireless 45,000.00 - 46,838.04 1,838.04 Reserve for Demolition 75,000.00 - 75,000.00 - 75,000.00 Total Miscellaneous Revenues 3,969,563.69 1,010,460.45 5,161,666.95 181,642.81 Receipts From Delinquent Taxes 660,000.00 - 645,028.42 (14,971.58) Amount to be Raised by Taxes for Support of Municipal Budget: Local Tax for Municipal Purposes Including			-	10,400.43	10,400.43		-
Cable TV Fees 125,000.00 - 130,007.67 5,007.67 Leased Property - Cingular Wireless 45,000.00 - 46,838.04 1,838.04 Reserve for Demolition 75,000.00 - 75,000.00 - Total Miscellaneous Revenues 3,969,563.69 1,010,460.45 5,161,666.95 181,642.81 Receipts From Delinquent Taxes 660,000.00 - 645,028.42 (14,971.58) Amount to be Raised by Taxes for Support of Municipal Budget: Local Tax for Municipal Purposes Including Reserve for Uncollected Taxes 12,434,300.86 - 12,930,831.58 496,530.72 Budget Totals 19,238,864.55 1,010,460.45 20,912,526.95 663,201.95 Non-Budget Revenue - - 567,335.90 567,335.90	*		5 000 00	_	4 864 00		(136.00)
Leased Property - Cingular Wireless 45,000.00 - 46,838.04 1,838.04 Reserve for Demolition 75,000.00 - 75,000.00 - Total Miscellaneous Revenues 3,969,563.69 1,010,460.45 5,161,666.95 181,642.81 Receipts From Delinquent Taxes 660,000.00 - 645,028.42 (14,971.58) Amount to be Raised by Taxes for Support of Municipal Budget: 12,434,300.86 - 12,930,831.58 496,530.72 Budget Totals 19,238,864.55 1,010,460.45 20,912,526.95 663,201.95 Non-Budget Revenue - - 567,335.90 567,335.90	*			_			
Reserve for Demolition 75,000.00 - 75,000.00 - Total Miscellaneous Revenues 3,969,563.69 1,010,460.45 5,161,666.95 181,642.81 Receipts From Delinquent Taxes 660,000.00 - 645,028.42 (14,971.58) Amount to be Raised by Taxes for Support of Municipal Budget:				_			
Total Miscellaneous Revenues 3,969,563.69 1,010,460.45 5,161,666.95 181,642.81 Receipts From Delinquent Taxes 660,000.00 - 645,028.42 (14,971.58) Amount to be Raised by Taxes for Support of Municipal Budget:				-			
Receipts From Delinquent Taxes 660,000.00 - 645,028.42 (14,971.58) Amount to be Raised by Taxes for Support of Municipal Budget:							
Amount to be Raised by Taxes for Support of Municipal Budget: Local Tax for Municipal Purposes Including Reserve for Uncollected Taxes 12,434,300.86 - 12,930,831.58 496,530.72 Budget Totals 19,238,864.55 1,010,460.45 20,912,526.95 663,201.95 Non-Budget Revenue 567,335.90	Total Miscellaneous Revenues	3	,969,563.69	1,010,460.45	 5,161,666.95		181,642.81
Municipal Budget: Local Tax for Municipal Purposes Including Reserve for Uncollected Taxes 12,434,300.86 - 12,930,831.58 496,530.72 Budget Totals 19,238,864.55 1,010,460.45 20,912,526.95 663,201.95 Non-Budget Revenue - - 567,335.90 567,335.90	Receipts From Delinquent Taxes		660,000.00		 645,028.42		(14,971.58)
Municipal Budget: Local Tax for Municipal Purposes Including Reserve for Uncollected Taxes 12,434,300.86 - 12,930,831.58 496,530.72 Budget Totals 19,238,864.55 1,010,460.45 20,912,526.95 663,201.95 Non-Budget Revenue - - 567,335.90 567,335.90							
Local Tax for Municipal Purposes Including Reserve for Uncollected Taxes 12,434,300.86 - 12,930,831.58 496,530.72 Budget Totals 19,238,864.55 1,010,460.45 20,912,526.95 663,201.95 Non-Budget Revenue - - 567,335.90 567,335.90							
Reserve for Uncollected Taxes 12,434,300.86 - 12,930,831.58 496,530.72 Budget Totals 19,238,864.55 1,010,460.45 20,912,526.95 663,201.95 Non-Budget Revenue - - 567,335.90 567,335.90							
Budget Totals 19,238,864.55 1,010,460.45 20,912,526.95 663,201.95 Non-Budget Revenue - - 567,335.90 567,335.90		12	424 200 86		12 020 021 50		407 520 72
Non-Budget Revenue 567,335.90 567,335.90	Reserve for Uncollected Taxes	12	,434,300.86		 12,930,831.38	-	496,530.72
<u> </u>	Budget Totals	19	,238,864.55	1,010,460.45	20,912,526.95		663,201.95
<u>\$ 19,238,864.55</u>	Non-Budget Revenue				 567,335.90		567,335.90
		\$ 19	,238,864.55	\$ 1,010,460.45	\$ 21,479,862.85	\$	1,230,537.85

BOROUGH OF KEANSBURG COUNTY OF MONMOUTH, NEW JERSEY CURRENT FUND STATEMENT OF REVENUES - REGULATORY BASIS

FOR THE YEAR ENDED DECEMBER 31, 2022

Analysis of Realized Revenue

Allocation of Current Tax Collections: Revenue From Collections Allocated To School and County Taxes	\$	20,400,899.78 8,470,068.20
Balance for Support of Municipal Budget Appropriations		11,930,831.58
Add: Reserve for Uncollected Taxes		1,000,000.00
Amount for Support of Municipal Budget Appropriations	\$	12,930,831.58
Receipts From Delinquent Taxes: Delinquent Tax Collections Tax Title Lien Collections	\$	610,751.75 34,276.67
	\$	645,028.42
Analysis of Non-Budget Revenue		
Miscellaneous Revenue Not Anticipated: Various Other MRNA Statewide Insurance Premium Returned Construction Office Tax Assessor Disability/Workers Comp Reimbursement BOE Sanitation/Fuel Reimbursement Senior Citizen & Veteran Admin Fee Sale of Various Equipment Tax Sale Premiums Returned Utility Reimbursements Ecrow Reimbursements Indirect Cost Reimbursements Film Company-Fireman Reimbursement Various Misc. Refunds Other Fees Collected	\$	16,440.57 14,430.00 19,191.25 270.00 339,409.12 44,420.00 773.90 37,482.00 12,000.00 7,216.32 7,027.50 46,580.00 2,630.00 19,402.24 63.00
	\$	567,335.90

BOROUGH OF KEANSBURG
COUNTY OF MONMOUTH, NEW JERSEY
CURRENT FUND
STATEMENT OF APPROPRIATIONS - REGULATORY BASIS
FOR THE YEAR ENDED DECEMBER 31, 2022

	Original <u>Budget</u>	Appropriations Chapter 159	Budget After Modifications	Paid or Charged	Encumbered	Reserved	Cancelled
General Appropriations Operations - Within "CAPS"							
GENERAL GOVERNMENT Borough Council:							
Salaries and Wages	\$ 37,500.00	· •	\$ 37,500.00	\$ 37,500.00	· •	· ·	· · · · · · · · · · · · · · · · · · ·
Other Expenses	9,000.00	1	9,000.00	1,893.47	•	7,106.53	•
Office of Borougn Manager: Salaries and Wages	297,000.00		297,000.00	293,914.92		3,085.08	1
Other Expenses	16,600.00	1	16,600.00	12,926.04	367.95	3,306.01	•
Office of the Borough Clerk:							
Salaries and Wages	172,000.00	•	172,000.00	168,256.66	•	3,743.34	•
Other Expenses	22,500.00	•	22,500.00	13,488.05	1,393.56	7,618.39	•
Legal Services and Costs:							
Other Expenses	200,000.00	•	200,000.00	132,259.04	5,433.00	62,307.96	1
Elections: Salarise and Waree	00 000 00	1	00 000 00	20 107 22	2 78	,	1
Salatics and Wages	70,700.00	•	20,200,00	20,131.22	0/:7	•	1
DEPARTMENT OF FINANCE							
Office of Director of Finance:							
Salaries and Wages	155,000.00	1	155,000.00	148,634.37		6,365.63	1
Other Expenses	20,400.00	•	20,400.00	16,911.36	1	3,488.64	•
Annual Audit	77,000.00	•	77,000.00	9,500.00	67,500.00	•	1
Division of Tax Collector:							
Salaries and Wages	50,000.00	1	50,000.00	44,687.14	•	5,312.86	1
Other Expenses	20,000.00		20,000.00	11,152.26	1,585.48	7,262.26	1
Division of Tax Assessor:							
Salaries and Wages	70,000.00	•	70,000.00	58,515.82		11,484.18	•
Other Expenses	5,800.00	ı	5,800.00	5,360.29	1	439.71	ı
DEPARTMENT OF PUBLIC SAFETY							
Police:							
Salaries and Wages	4,947,600.00	1	4,947,600.00	4,671,768.61		275,831.39	1
Other Expenses	135,600.00		135,600.00	121,230.95	8,135.97	6,233.08	1
Dispatchers:	000		0000				
Salaries and Wages	191,500.00	•	194,500.00	194,500.00			1
Other Expenses	1,000.00	•	1,000.00	1	•	1,000.00	•

The accompanying Notes to Financial Statements are an integral part of this Statement.

BOROUGH OF KEANSBURG
COUNTY OF MONMOUTH, NEW JERSEY
CURRENT FUND
STATEMENT OF APPROPRIATIONS - REGULATORY BASIS
FOR THE YEAR ENDED DECEMBER 31, 2022

Appropriations

		appropriations					
	Original		Budget After	Paid or			
	Budget	Chapter 159	Modifications	Charged	Encumbered	Reserved	Cancelled
Detective Bureau:							
Other Expenses	10,000.00		10,000.00	7,626.48		2,373.52	•
Bureau of Street Crossing Guards:							
Salaries and Wages	74,000.00		74,000.00	67,716.78		6,283.22	
Other Expenses	4,250.00	•	4,250.00	829.40		3,420.60	•
DIVISION OF FIRE							
Emergency Medical Services							
Other Expenses	35,000.00		35,000.00	23,986.19	8,018.45	2,995.36	1
Fire Department:							
Other Expenses	110,000.00	ı	110,000.00	71,303.89	29,192.90	9,503.21	1
UNIFORM CONSTRUCTION CODE							
Code Enforcement:							
Salaries and Wages	214,000.00	ı	214,000.00	201,846.80		12,153.20	
Other Expenses	5,000.00	1	5,000.00	2,308.03	63.99	2,627.98	•
Uniform Fire Safety Act:							
Salaries and Wages	36,000.00	1	36,000.00	31,062.00		4,938.00	•
Other Expenses	4,000.00	ı	4,000.00	1,751.20	ı	2,248.80	•
PUBLIC WORKS							
Division of Engineering:							
Other Expenses	350,000.00		350,000.00	347,272.48		2,727.52	•
Division of Streets and Roads:							
Salaries and Wages	680,000.00	•	700,000.00	699,550.17		449.83	1
Other Expenses	76,000.00	•	76,000.00	45,423.23	27,807.48	2,769.29	1
Division of Snow Removal:							
Salaries and Wages	5,000.00		5,000.00	•	•	5,000.00	•
Other Expenses	10,000.00		10,000.00	4,733.42	2,700.00	2,566.58	
Division of Parking Meter Maintenance:							
Salaries and Wages	36,000.00		36,000.00	36,000.00			
Other Expenses	22,500.00		22,500.00	20,228.85	1,425.00	846.15	1
Division of Buildings and Grounds:							
Other Expenses	141,000.00	•	143,000.00	130,039.16	8,022.50	4,938.34	1
Municipal Garage:							
Salaries and Wages	130,000.00	1	130,000.00	130,000.00	•	1	•
Other Expenses	88,000.00	ı	88,000.00	72,681.16	15,318.84	ı	•

The accompanying Notes to Financial Statements are an integral part of this Statement.

BOROUGH OF KEANSBURG
COUNTY OF MONMOUTH, NEW JERSEY
CURRENT FUND
STATEMENT OF APPROPRIATIONS - REGULATORY BASIS
FOR THE YEAR ENDED DECEMBER 31, 2022

		Appropriations					
	Original <u>Budget</u>	Chapter 159	Budget After <u>Modifications</u>	Paid or <u>Charged</u>	Encumbered	Reserved	Cancelled
Sanitation:							
Contract	652,000.00	,	652,000.00	635,055.95	10,300.00	6,644.05	1
Landfill Solid Waste Disposal Fees	445,000.00	1	445,000.00	382,333.32	60,000.00	2,666.68	ı
DEPARTMENT OF HEALTH AND WELFARE							
Division of Health:							
Salaries and Wages	10,000.00	,	10,000.00	6,628.68	ı	3,371.32	
Other Expenses	1,000.00	•	1,000.00	74.32	198.00	727.68	•
Dog Regulation	37,000.00	1	37,000.00	31,932.30	3,841.00	1,226.70	ı
DEPARTMENT OF RECREATION PARKS AND PLAYGROUNDS	COUNDS						
Recreation, Parks and Playgrounds:							
Salaries and Wages	22,000.00		22,000.00	22,000.00			1
Other Expenses	28,000.00	1	28,000.00	21,862.00	2,000.00	4,138.00	1
Historical Society:							
Other Expenses	3,000.00	1	3,000.00	00.89	1,198.80	1,733.20	ı
MUNICIPAL PROSECUTOR							
Municipal Prosecutor:							
Salaries and Wages	23,000.00	1	23,000.00	21,754.72	1	1,245.28	
OTHER MUNICIPAL OPERATIONS							
MUNICIPAL LAND USE LAW (N.J.S.A. 40:55D-1)							
Planning Board of Adjustment:							
Salaries and Wages	35,000.00	•	35,000.00	34,182.57	•	817.43	1
Other Expenses	23,000.00		23,000.00	20,559.77	2,248.00	192.23	
Emergency Management Services:							
Salaries and Wages	19,000.00		19,000.00	19,000.00	•		•
Other Expenses	5,000.00	1	5,000.00	2,500.00		2,500.00	ı
INSURANCES: N.J.S.A. 40A:4-45.3(00)							
Group Insurance Plan for Employees	2,200,000.00	•	2,097,000.00	1,709,222.43	283,953.50	103,824.07	1
Group Salary Insurance	25,000.00	•	25,000.00	6,603.41	•	18,396.59	1
Workers Compensation	425,000.00	1	425,000.00	412,684.50		12,315.50	ı
Other Insurance - Liability Insurance	430,000.00	•	430,000.00	429,938.74	•	61.26	,
Disability Insurance	25,000.00	1	25,000.00	ı	1	25,000.00	ı

The accompanying Notes to Financial Statements are an integral part of this Statement.

BOROUGH OF KEANSBURG
COUNTY OF MONMOUTH, NEW JERSEY
CURRENT FUND
STATEMENT OF APPROPRIATIONS - REGULATORY BASIS
FOR THE YEAR ENDED DECEMBER 31, 2022

ı		Appropriations					
	Original Budget	Chapter 159	Budget After Modifications	Paid or Charged	Encumbered	Reserved	Cancelled
SENIOR CITIZENS							
Transportation of Senior Citizens:							
Other Expenses	11,000.00	•	11,000.00	11,000.00	•	•	
Senior Citizens Center:							
Other Expenses	3,000.00	ı	3,000.00	i	ı	3,000.00	i
MUNICIPAL COURT							
Municipal Court:							
Salaries and Wages	207,500.00	1	207,500.00	193,362.86		14,137.14	•
Other Expenses	7,000.00		7,000.00	6,328.41	450.92	220.67	ı
MUNICIPAL LIBRARY							
Library:							
Salaries and Wages	41,000.00	1	41,000.00	38,472.45		2,527.55	,
Other Expenses	7,000.00	1	7,000.00	3,248.79	607.13	3,144.08	ı
PUBLIC EMPLOYEES OCCUPATIONAL SAFETY AND HEALTH ACT	3ALTH ACT						
Board of Health:							
Other Expenses	2,000.00	ı	2,000.00	1	ı	2,000.00	ı
UNIFORM CONSTRUCTION CODE APPROPRIATIONS							
OFFSET BY DEDICATED REVENUES (N.J.A.C. 5:23-4.17)							
State Uniform Construction Code Officials:	00 000 636		00 000 230	240 740 33		030	
Salaries and Wages	723,000.00	i	253,000.00	248,040.33		4,339.07	
Other Expenses	5,000.00	1	5,000.00	4,611.87	64.00	324.13	ı
UNCLASSIFIED							
Utilities:							
Electricity	95,000.00	ı	100,000.00	99,804.54	139.54	55.92	1
Street Lighting	120,000.00	1	120,000.00	96,982.16	8,338.34	14,679.50	1
Telephone	90,000.00	1	130,000.00	109,797.89	2,939.90	17,262.21	1
Natural Gas	32,000.00	1	37,000.00	32,399.56	4,000.00	600.44	
Telecommunications Costs	6,000.00	•	6,000.00	8,352.25	1	647.75	•
Gasoline and Fuel Oil	155,000.00	1	155,000.00	143,466.05	9,778.96	1,754.99	1
Celebration of Public Events	25,000.00	1	25,000.00	17,845.98	3,000.40	4,153.62	ı

The accompanying Notes to Financial Statements are an integral part of this Statement.

BOROUGH OF KEANSBURG
COUNTY OF MONMOUTH, NEW JERSEY
CURRENT FUND
STATEMENT OF APPROPRIATIONS - REGULATORY BASIS
FOR THE YEAR ENDED DECEMBER 31, 2022

		Appropriations					
	Original		Budget After	Paid or			
	Budget	Chapter 159	Modifications	Charged	Encumbered	Reserved	Cancelled
Contingent	98,000.00	•	98,000.00	44,661.75	11,000.00	42,338.25	1
Total Operations - Within "CAPS"	14,047,950.00		14,019,950.00	12,672,431.04	581,026.39	766,492.57	1
Detail: Salaries and Wages Other Expenses	7,726,300.00	1 1	7,754,100.00 6,265,850.00	7,374,598.29	581,026.39	379,501.71 386,990.86	
Statutory Expenditures: Contribution To: Public Employees' Retirement System	362,827.00	,	362,827.00	362,827.00	,		,
Social Security System (O.A.S.I.) Police and Firemen's Retirement System of N.J.	310,000.00 1,413,506.00		338,000.00 1,413,506.00	335,983.18 1,413,506.00		2,016.82	
Total Deferred Charges and Statutory Expenditures - Municipal - Within "CAPS"	2,086,333.00		2,114,333.00	2,112,316.18		2,016.82	1
Total General Appropriations for Municipal Purposes - Within "CAPS"	16,134,283.00		16,134,283.00	14,784,747.22	581,026.39	768,509.39	
General Appropriations for Municipal Purposes - Excluded from "CAPS"							
Length of Service Award Program ("LOSAP")	52,000.00	ı	52,000.00	49,850.00	1	2,150.00	1
711 Entergency Disparen - Police. Other Expenses	15,000.00		15,000.00	13,540.00		1,460.00	1
	67,000.00		67,000.00	63,390.00		3,610.00	•
Shared Service Agreements: Interlocal Service Agreement - School Resource Officer	65,000.00	•	65,000.00	65,000.00		,	
Total Shared Service Agreements:	65,000.00		65,000.00	65,000.00	,		1

The accompanying Notes to Financial Statements are an integral part of this Statement.

BOROUGH OF KEANSBURG
COUNTY OF MONMOUTH, NEW JERSEY
CURRENT FUND
STATEMENT OF APPROPRIATIONS - REGULATORY BASIS
FOR THE YEAR ENDED DECEMBER 31, 2022

		Appropriations					
	Original		Budget After	Paid or			
\$ 6 0 0 0 0 0 0 0 0 0 0 0 0 0 0 0 0 0 0	Budget	Chapter 159	Modifications	Charged	Encumbered	Reserved	Cancelled
Public and Private Programs Offset by Revenues:							
Clean Communities	19,939.32		19,939.32	19,939.32			
Recycling Tonage Grant	3,991.90	•	3,991.90	3,991.90		ı	
Safe and Secure Communities	32,400.00		32,400.00	32,400.00	•		
Safe and Secure Communities - Match:							
Salaries and Wages	140,132.00		140,132.00	140,132.00	,	•	,
Other Expenses	46.580.00	•	46.580.00	46.580.00	,		•
	00.000		00.000	0000000			
Drunk Driving Enforcement	720.00	•	0.02/	720.00			
Body Armor Grant	2,587.01	1	2,587.01	2,587.01		1	
Highway Safety Grant	400.00		400.00	400.00			
State Parks Grant	894.46	•	894.46	894.46			
NJDCA - Public Beach House Renovation		1,000,000.00	1,000,000.00	1,000,000.00			•
Bulletproof Vest Partnership Grant	1	10,460.45	10,460.45	10,460.45	1	1	1
Total Public and Private Programs Offset by Revenues	247,644.69	1,010,460.45	1,258,105.14	1,258,105.14			1
Total Operations - Excluded from "CAPS"	379,644.69	1,010,460.45	1,390,105.14	1,386,495.14		3,610.00	
Detail:	205 122 00		727 527 00	727 627 00			
Salatics allu Wages	203,132.00	Ī	237,334.00	00.755,157	ı	ı	ı
Other Expenses	174,512.69	1,010,460.45	1,152,573.14	1,148,963.14		3,610.00	•
Capital Improvement Fund:							
Capital Improvement Fund:	25,000.00	1	25,000.00	25,000.00			1
Acquisition of Equipment/Various Improvements	25,000.00		25,000.00			25,000.00	
Total Capital Improvement Fund	50,000.00		50,000.00	25,000.00		25,000.00	
Municipal Debt Service - Excluded From "CAPS"							
Payment of Bond Principal	955,000.00	ı	955,000.00	955,000.00	1	1	1
Payment of Bond Anticipation Notes and Capital Notes	50,000.00	•	50,000.00	50,000.00		•	
Interest on Bonds	399,706.26		399,706.26	399,706.26			
Interest on Notes	11,354.62		11,354.62	3,685.77			7,668.85
Green Trust Loan Program:							
Loan Repayments for Principal and Interest	8,025.98	•	8,025.98	8,008.89	•		17.09
Capital Lease Program	190,850.00	1	190,850.00	190,839.75	1	1	10.25
Total Municipal Debt Service - Excluded From "CAPS"	1,614,936.86	1	1,614,936.86	1,607,240.67		1	7,696.19

The accompanying Notes to Financial Statements are an integral part of this Statement.

BOROUGH OF KEANSBURG
COUNTY OF MONMOUTH, NEW JERSEY
CURRENT FUND
STATEMENT OF APPROPRIATIONS - REGULATORY BASIS
FOR THE YEAR ENDED DECEMBER 31, 2022

Deferred Charges - Municipal - Excluded From "CAPS"	Original <u>Budget</u>	Appropriations Chapter 159	Budget After Modifications	Paid or Charged	Encumbered	Reserved	Cancelled
Deferred Charges: 5 Year Special Emergency Authorizations	60,000.00		60,000.00	60,000.00		1	1
Total Deferred Charges - Municipal - Excluded From "CAPS"	60,000.00	1	60,000.00	60,000.00	1	1	1
Total General Appropriations for Municipal Purposes - Excluded From "CAPS"	2,104,581.55	1,010,460.45	3,115,042.00	3,078,735.81	1	28,610.00	7,696.19
Subtotal General Appropriations	18,238,864.55	1,010,460.45	19,249,325.00	17,863,483.03	581,026.39	797,119.39	7,696.19
Reserve for Uncollected Taxes	1,000,000.00	,	1,000,000.00	1,000,000.00	1	1	
Total General Appropriations	\$ 19,238,864.55	\$ 1,010,460.45	\$ 20,249,325.00	\$ 18,863,483.03	\$ 581,026.39	\$ 797,119.39	\$ 7,696.19

The accompanying Notes to Financial Statements are an integral part of this Statement.

Reserve for Grants-Appropriated

Emergency Appropriations

Reserve for Uncollected Taxes

Cash Disbursements

\$ 1,000,000.00 16,732,089.89 1,071,393.14 60,000.00

\$ 18,863,483.03

BOROUGH OF KEANSBURG COUNTY OF MONMOUTH, NEW JERSEY TRUST FUND

STATEMENTS OF ASSETS, LIABILITIES, RESERVES AND FUND BALANCE - REGULATORY BASIS DECEMBER 31, 2022 AND 2021

Assets	Reference	<u>2022</u>	<u>2021</u>
Animal Control Fund: Cash Change Fund	B-1 B	\$ 5,149.06 25.00	\$ 3,464.35 50.00
		5,174.06	3,514.35
Other Trust Funds: Cash Due from Grant Fund Due from General Capital Fund	B-1 B B	915,136.74 900,000.00 175,000.00	2,037,261.65
		1,990,136.74	2,037,261.65
Length of Service Award Program Fund ("LOSAP"):	D. C	511 026 12	5(2.104.27
Cash and Investments - Trustee	B-6	511,926.12	562,104.27
Total Assets		\$ 2,507,236.92	\$ 2,602,880.27
Liabilities and Reserves	Reference	2022	<u>2021</u>
Animal Control Trust Fund: Due To:			
Current Fund Reserve for Animal Control Expenditures	B-3 B-3	2,090.86 3,083.20	3,514.35
Reserve for Alliniar Control Expenditures	Б-3		
		5,174.06	3,514.35
Other Trust Funds: Encumbrances Payable Reserve for Various Trust Activities	B-4 B-4	146,507.70 1,843,629.04	267,483.71 1,769,777.94
		1,990,136.74	2,037,261.65
Length of Service Award Program			
Fund ("LOSAP"): Reserve for Funds Held by Trustee	B-5	511,926.12	562,104.27
Total Liabilities and Reserves		\$ 2,507,236.92	\$ 2,602,880.27

BOROUGH OF KEANSBURG COUNTY OF MONMOUTH, NEW JERSEY GENERAL CAPITAL FUND STATEMENTS OF ASSETS, LIABILITIES, RESERVES AND FUND BALANCE - REGULATORY BASIS DECEMBER 31, 2022 AND 2021

Assets	Reference	<u>202</u>	<u> 22</u>	<u>2021</u>
Cash and Investments	C-2	\$ 20	6,110.32	\$ 199,772.04
State, Federal, Local Grants Receivable	C-6		7,907.59	795,856.19
Deferred Charges To Future Taxation:				
Funded	C-4	7,88	7,030.54	8,849,100.14
Funded - Leases	C-4	85	6,000.00	997,000.00
Unfunded	C-5	3,07	1,558.00	1,941,278.00
Total Assets		\$ 12,58	8,606.45	\$ 12,783,006.37
Liabilities and Reserves	Reference	202	22	2021
			<u></u>	
Encumbrances Payable	C-7	\$ 73	6,673.92	\$ 206,891.08
Serial Bonds	C-8	7,84	5,000.00	8,800,000.00
Bond Anticipation Notes	C-9	51	7,731.00	567,731.00
Leases Payable	C-10	85	6,000.00	997,000.00
Environmental Infrastructure Trust Loan	C-11		-	-
Green Acres Loan	C-11		2,030.54	49,100.14
Due to Water and Sewer Capital	C		0,000.00	-
Due to Trust Fund	C	17.	5,000.00	-
Improvement Authorizations:				
Funded	C-12		5,001.23	296,998.60
Unfunded	C-12	42.	3,522.55	492,771.34
Reserve for:				
Capital Improvement Fund	C-13		9,708.96	456,828.96
Sandy Insurance Claims	C-13		0,000.00	50,000.00
Payment of Debt Service	C-13		6,250.00	46,250.00
Capital Repairs - Pump Station/Stormwater	C-13		0,000.00	150,000.00
FEMA Proceeds	C-13		6,748.68	326,748.68
Reserve for Grant Receivable	C-6		5,000.00	85,000.00
Fund Balance	C-1	5	9,939.57	257,686.57
Total Liabilities and Reserves		\$ 12,58	8,606.45	\$ 12,783,006.37

There were bonds and notes authorized but not issued on December 31, 2022 of \$2,553,827.00 and on December 31, 2021 of \$1,373,547.00.

BOROUGH OF KEANSBURG COUNTY OF MONMOUTH, NEW JERSEY GENERAL CAPITAL FUND STATEMENT OF CAPITAL FUND BALANCE-REGULATORY BASIS FOR THE YEAR ENDED DECEMBER 31, 2022

Balance, December 31, 2021	\$ 257,686.57
Increased By:	
Cancel Various Reserves	 2,253.00
	259,939.57
Decreased By:	
Improvement Authorizations Funded	 200,000.00
Balance, December 31, 2022	\$ 59,939.57

BOROUGH OF KEANSBURG COUNTY OF MONMOUTH, NEW JERSEY WATER AND SEWER UTILITY FUND STATEMENTS OF ASSETS, LIABILITIES, RESERVES AND FUND BALANCE - REGULATORY BASIS DECEMBER 31, 2022 AND 2021

Assets	Reference	<u>2022</u>	<u>2021</u>
Operating Fund:			
Cash and Investments	D-5	\$ 3,044,302.11	\$ 2,379,734.25
Change Fund	D-7	150.00	250.00
		3,044,452.11	2,379,984.25
Receivables With Offsetting			
Reserves:			
Consumer Accounts Receivable	D-8	194,647.26	267,183.74
Municipal Liens	D-25	-	6,099.79
Deposit with Bayshore Regional			
Sewerage Authority	D-9	268,708.27	268,094.19
		463,355.53	541,377.72
Total Operating Fund		3,507,807.64	2,921,361.97
Capital Fund:			
Cash and Investments	D-5	129,470.62	1,077,912.74
Due from General Capital	D	750,000.00	-
Fixed Capital	D-10	24,325,610.83	24,325,610.83
Fixed Capital Authorized and			
Uncompleted	D-11	8,995,000.00	6,261,250.00
Total Capital Fund		34,200,081.45	31,664,773.57
Total Assets		\$ 37,707,889.09	\$ 34,586,135.54

BOROUGH OF KEANSBURG COUNTY OF MONMOUTH, NEW JERSEY WATER AND SEWER UTILITY FUND STATEMENTS OF ASSETS, LIABILITIES, RESERVES AND FUND BALANCE - REGULATORY BASIS DECEMBER 31, 2022 AND 2021

Liabilities, Reserves and Fund Balances	Reference	<u>2022</u>	<u>2021</u>
Operating Fund:			
Appropriation Reserves	D-4	\$ 498,052.55	\$ 756,420.92
Prepaid Water/Sewer rents	D-13	3,512.10	1,902.00
Encumbrances Payable	D-14	418,688.74	117,731.13
Water and Sewer Rent Overpayments	D-15	12,877.71	10,666.25
Accrued Interest on Bonds, Notes & Loans	D-17	14,904.16	15,925.01
Accounts Payable	D-12	7,672.09	 5,000.00
		 955,707.35	 907,645.31
Reserve for Receivables	D	463,355.53	541,377.72
Fund Balance	D-1	2,088,744.76	1,472,338.94
	2 1	2,000,71170	 1,172,0000
Total Operating Fund		 3,507,807.64	2,921,361.97
Capital Fund:			
Serial Bonds Payable	D-18	2,655,000.00	2,760,000.00
Trust Loans Payable	D-19	528,135.78	596,440.85
Encumbrances Payable	D-21	637,198.55	64,656.41
Improvement Authorization:			
Funded	D-21	35,218.83	35,218.83
Unfunded	D-21	830,000.00	-
Reserve for:			
Amortization	D-22	27,352,599.81	27,245,419.98
Deferred Amortization	D-23	1,939,875.24	-
Capital Improvement Fund	D-24	88,500.00	488,500.00
Capital Projects	D-20	97,671.40	438,655.66
Fund Balance	D-2	35,881.84	35,881.84
Total Capital Fund		 34,200,081.45	31,664,773.57
Total Liabilities, Reserves and Fund Balances		\$ 37,707,889.09	\$ 34,586,135.54

There were bonds and notes authorized but not issued on December 31, 2022 of \$860,000.00 and on December 31, 2021 of \$0.

BOROUGH OF KEANSBURG COUNTY OF MONMOUTH, NEW JERSEY WATER AND SEWER UTILITY OPERATING FUND STATEMENTS OF OPERATIONS AND CHANGES IN FUND BALANCE -REGULATORY BASIS

FOR THE YEARS ENDED DECEMBER 31, 2022 AND 2021

	2022	<u>2021</u>
Revenue and Other Income Realized:		
Fund Balance Anticipated	\$ 500,000.00	\$ 150,000.00
Miscellaneous Revenues Anticipated	4,544,603.59	4,934,429.04
Miscellaneous Revenues Not Anticipated	543.55	37,007.27
Other Credits To Income:		
Unexpended Balance of Appropriation Reserves	690,131.57	382,774.72
Accrued Interest Cancelled	 2,261.33	834.15
Total Revenue	5,737,540.04	5,505,045.18
Expenditures:		
Operating	3,819,650.00	3,900,000.00
Capital Improvements	400,000.00	200,000.00
Debt Service	311,384.22	316,770.03
Statutory Expenditures	90,000.00	83,000.00
Other Debits To Income:		
Adjustment to Change Fund	 100.00	
Total Expenditures	 4,621,134.22	4,499,770.03
Excess/(Deficit) in Revenue	1,116,405.82	1,005,275.15
Fund Balance, Beginning	 1,472,338.94	617,063.79
Degraced Pro	2,588,744.76	1,622,338.94
Decreased By: Utilized as Anticipated Revenue	500,000.00	150,000.00
Fund Balance, December 31	\$ 2,088,744.76	\$ 1,472,338.94

BOROUGH OF KEANSBURG COUNTY OF MONMOUTH, NEW JERSEY WATER AND SEWER UTILITY CAPITAL FUND STATEMENT OF FUND BALANCE -REGULATORY BASIS FOR THE YEARS ENDED DECEMBER 31, 2022 AND 2021

Balance, December 31, 2022 & 2021

\$ 35,881.84

BOROUGH OF KEANSBURG COUNTY OF MONMOUTH, NEW JERSEY WATER AND SEWER UTILITY OPERATING FUND -STATEMENT OF REVENUES - REGULATORY BASIS FOR THE YEAR ENDED DECEMBER 31, 2022

	Budget	Realized	Excess/ (Deficit)
Operating Surplus Anticipated	\$ 500,000.00	\$ 500,000.00	\$ -
Water/Sewer Rents	4,081,000.00	4,449,351.07	368,351.07
Interest on:			
Sewer	40,000.00	71,751.86	31,751.86
Investments	34.22	23,500.66	23,466.44
	\$ 4,621,034.22	\$ 5,044,603.59	\$ 423,569.37

BOROUGH OF KEANSBURG
COUNTY OF MONMOUTH, NEW JERSEY
WATER AND SEWER UTILITY OPERATING FUND STATEMENT OF APPROPRIATIONS - REGULATORY BASIS
FOR THE YEAR ENDED DECEMBER 31, 2022

	Original <u>Budget</u>	Budget After Modifications	Paid or <u>Charged</u>	Encumbered	Reserved	Cancelled
Operating: Salaries and Wages Other Expenses	\$ 729,000.00 3,097,650.00	\$ 749,000.00	\$ 741,684.51	.51 \$ - .86 418,688.74	\$ 7,315.49 89,150.40	· '
Total Operating	3,826,650.00	3,819,650.00	3,304,495.37	418,688.74	96,465.89	1
Capital Improvements: Construction of Bathhouse	400,000.00	400,000.00		 	400,000.00	
Total Capital Improvements	400,000.00	400,000.00			400,000.00	
Debt Service: Payment of Bond Principal Interest on Bonds NJEIT Loan	105,000.00 125,662.49 80,721.73	105,000.00 125,662.49 80,721.73	105,000.00 125,662.49 80,721.73	.00 - 49		
Total Debt Service	311,384.22	311,384.22	311,384.22		1	
Statutory Expenditures: Contributions To: Public Employees' Retirement System Social Security System (O.A.S.I.)	35,000.00	35,000.00 55,000.00	35,000.00 53,413.34	000	1,586.66	
Total Statutory Expenditures	83,000.00	90,000.00	88,413.34		1,586.66	
Total Sewer Utility Appropriations	\$ 4,621,034.22	\$ 4,621,034.22	\$ 3,704,292.93	.93 \$ 418,688.74	\$ 498,052.55	
Cash Disbursements Accrued Interest on Bonds, Notes & Loans			\$ 3,703,052.45	45		
			\$ 3,704,292.93	93		

The accompanying Notes to Financial Statements are an integral part of this Statement.

BOROUGH OF KEANSBURG COUNTY OF MONMOUTH, NEW JERSEY GENERAL FIXED ASSETS ACCOUNT GROUP STATEMENTS OF ASSETS, LIABILITIES, RESERVES AND FUND BALANCE - REGULATORY BASIS DECEMBER 31, 2022 AND 2021

<u>Assets</u>	Reference	<u>2022</u>	<u>2021</u>
Land	E-1	\$ 5,649,364.47	\$ 5,649,364.47
Buildings	E-1	7,446,993.26	6,471,728.52
Improvements	E-1	10,987,710.50	10,974,310.50
Machinery and Equipment	E-1	8,675,790.29	7,354,119.76
Total Assets		\$ 32,759,858.52	\$ 30,449,523.25
<u>Liabilities</u>	Reference	2022	<u>2021</u>
Investment in Fixed Assets	E-1	\$ 32,759,858.52	\$ 30,449,523.25
Total Liabilities		\$ 32,759,858.52	\$ 30,449,523.25

BOROUGH OF KEANSBURG COUNTY OF MONMOUTH, NEW JERSEY

NOTES TO FINANCIAL STATEMENTS FOR THE YEAR ENDED DECEMBER 31, 2022

This page intentionally left blank

Note 1. Summary of Significant Accounting Policies

Description of Financial Reporting Entity

The Borough of Keansburg, County of Monmouth, New Jersey (hereafter referred to as the "Borough") is governed by the Borough form of government, with a mayor and a 5-member Borough Council. Administrative responsibilities are assigned to the Borough Manager. Policy is determined by Council and the Manager is responsible for carrying out such policy.

Component Units - GASB Statement 14, as amended by GASB Statements 39, 61, 80, 90, and 97, establishes criteria to be used in determining the component units, which should be included in the financial statements of a primary government. The financial statements of the Borough are not presented in accordance with GAAP, and therefore the financial statements are not presented in accordance with GASB Statement No. 14, as amended by GASB Statement 39, 61, 80, 90, and 97. Had the financials been in accordance with GAAP, the financial statements of the following component units would have been either blended or discretely presented with the financial statements of the Borough, the primary government:

Keansburg Borough Housing Authority

Basis of Accounting, Measurement Focus and Basis of Presentation - The financial statements of the Borough contain all funds and account groups in accordance with the "Requirements of Audit" as promulgated by the State of New Jersey, Department of Community Affairs, Division of Local Government Services. The principles and practices established by the Requirements of Audit are designed primarily for determining compliance with legal provisions and budgetary restrictions and as a means of reporting on the stewardship of public officials with respect to public funds. Generally, the financial statements are presented using the flow of current financial resources measurement focus and modified accrual basis of accounting with minor exceptions as mandated by these "Requirements". In addition, the prescribed accounting principles previously referred to differ in certain respects from accounting principles generally accepted in the United State of America applicable to local government units. The more significant differences are explained further in this note.

In accordance with the "Requirements", the Borough accounts for its financial transactions through the use of separate funds, which are described as follows:

Current Fund – This fund accounts for revenues and expenditures for governmental operations of a general nature, including federal and state grant funds.

Trust Funds – These funds account for receipts, custodianship and disbursement of funds in accordance with the purpose for which each reserve was created.

General Capital Fund – This fund accounts for receipt and disbursement of funds for the acquisition of general capital facilities, other than those acquired in the Current Fund.

Utility Operating and Capital Funds – These funds accounts for utility operations that are financed through user fees. The funds are operated on a basis similar to private business enterprises where the intent is that the costs of providing the utility to the general public be financed through user fees. Operations relating to the acquisition of capital facilities for utility purposes are recorded in the Utility Capital Fund.

Note 1. Summary of Significant Accounting Policies (continued):

General Fixed Asset Account Group – The Fixed Asset Account Group of accounts is utilized to account for property, land, buildings, and equipment that have been acquired by other funds of the Borough.

Budgets and Budgetary Accounting - The Borough must adopt an annual budget for its Current and Utility Fund in accordance with *N.J.S.A.40A:4* et seq. *N.J.S.A.40A:4-5* requires the governing body to introduce and approve the annual municipal budget no later than February 10th of each year. At introduction, the governing body must fix the time and place for a public hearing on the budget and must advertise the time and place at least ten days prior to the hearing in a newspaper published and circulating in the municipality. The public hearing must not be held less than twenty-eight days after the date the budget was introduced. After the hearing has been held, the governing body may, by majority vote, adopt the budget or may amend the budget in accordance with *N.J.S.A.40A:4-9*. Amendments to adopted budgets, if any are detailed in the statements of revenues and expenditures.

An extension of the statutory dates for introduction, approval and adoption of the municipal budget may be granted by the Director of Local Government Services, with the permission of the Local Finance Board. Budgets are adopted on the same basis of accounting utilized for the preparation of the Borough's financial statements. Once a budget is approved it may be amended after November 1, by a resolution adopted by the governing body.

Cash, Cash Equivalents and Investments - Cash and Cash equivalents include petty cash, change funds and cash on deposit with public depositories. All certificates of deposit are recorded as cash regardless of the date of maturity. Under GAAP, investments are reported at fair value but under regulatory basis of accounting, investments are stated at cost with the exception of LOSAP investments which are reported at fair value. Therefore, unrealized gains or losses on investments have not been recorded.

New Jersey municipal units are required by *N.J.S.A.40A:5-14* to deposit public funds in a bank or trust company having its place of business in the State of New Jersey and organized under the laws of the United States or of the State of New Jersey or in the New Jersey Cash Management Fund. *N.J.S.A.40A:5-15.1* provides a list of investments, which may be purchased by New Jersey municipal units. In addition, other State statutes permit investments in obligations issued by local utilities and other state agencies.

N.J.S.A.17:9-41 et seq. establishes the requirements for the security of deposits of governmental units. The statute requires that no governmental unit shall deposit public funds in a public depository unless such funds are secured in accordance with the Governmental Unit Deposit Protection Act, which was enacted in 1970 to protect governmental units from a loss of funds on deposit with a failed banking institution in New Jersey. Public depositories include State or federally chartered banks savings banks or associations located in or having a branch office in the State of New Jersey, the deposits of which are federally insured. All public depositories must pledge collateral, having a market value at least equal to five percent of the average daily balance of collected public funds, to secure the deposits of Governmental Units. If a public depository fails, the collateral it has pledged, plus the collateral of all other public depositories, is available to pay the amount of their deposits to the Governmental Units.

The cash management plan adopted by the Borough requires it to deposit funds in public depositories protected from loss under the provisions of the Act.

Note 1. Summary of Significant Accounting Policies (continued):

Interfunds - Interfund receivables and payables that arise from transactions between funds are recorded by all funds affected by such transactions in the period in which the transaction is executed. Interfund receivables in the Current Fund are recorded with offsetting reserves, which are created by charges to operations. Income is recognized in the year the receivables are liquidated. Interfund receivables in the other funds are not offset by reserves.

Inventories and Supplies - The cost of inventories of supplies for all funds are recorded as expenditures at the time individual items are purchased. The costs of inventories are not included on the various statements of assets, liabilities, reserves and fund balance.

General Fixed Assets – Accounting for governmental fixed assets, as required by N.J.A.C.5:30-5.6, differs in certain respects from accounting principles generally accepted in the United States of America. In accordance with the regulations, all local units, including municipalities, must maintain a general fixed assets reporting system that establishes and maintains a physical inventory of nonexpendable, tangible property as defined and limited by the U.S. Office of Management and Budget Circular A-87 (Attachment B, Section 19), except that the useful life of such property is at least five years. The Borough has adopted a capitalization threshold of \$5,000.00, the maximum amount allowed by the Circular. Generally, assets are valued at historical cost; however, assets acquired prior to December 31, 1985 are valued at actual historical cost or estimated historical cost. In some instances, assets are valued at the assessed valuation of the property at the time of acquisition, which approximates fair value. No depreciation of general fixed assets is recorded. Donated general fixed assets are recorded at their acquisition value as of the date of the transaction. Interest costs relative to the acquisition of general fixed assets are recorded as expenditures when paid. Public domain ("infrastructure") general fixed assets consisting of certain improvements such as roads, bridges, curbs and gutters, streets and sidewalks and drainage systems are not capitalized. Expenditures for construction in progress are recorded in the capital funds until such time as the construction is completed and put into operation. The Borough is required to maintain a subsidiary ledger detailing fixed assets records to control additions, retirements, and transfers of fixed assets. In addition, a statement of general fixed assets, reflecting the activity for the year, must be included in the Borough's basic financial statements.

The regulations require that general fixed assets, whether constructed or acquired through purchase, grant or gift be included in the aforementioned inventory. In addition, property management standards must be maintained that includes accurate records indicating asset description, source, ownership, acquisition cost and date, the percentage of federal participation (if any), and the location, use, and condition of the asset. Periodically, physical inventories must be taken and reconciled with these records. All fixed assets must be adequately controlled to safeguard against loss, damage, or theft.

Utility Fixed Assets – Property and equipment purchases by a utility fund are recorded in the utility capital account at cost and are adjusted for disposition. The amounts shown do not represent replacement cost or current value. The reserve for amortization and deferred reserve for amortization in the utility capital fund represent the cost of the utility fixed assets reduced by the outstanding balances of bonds, loans, notes, or other borrowings that are attributable to the acquisition, construction or improvement of those assets.

Note 1. Summary of Significant Accounting Policies (continued):

Foreclosed property – Foreclosed Property or "Property Acquired for Taxes" is recorded in the Current Fund at the assessed valuation when such property was acquired and is fully reserved. Ordinarily it is the intention of the Borough to resell foreclosed property in order to recover all or a portion of the delinquent taxes or assessments and to return the property to a taxpaying basis. For this reason, the value of foreclosed property has not been included in the General Fixed Assets Account Group. If such property is converted to a municipal use, it will be recorded in the General Fixed Assets Account Group.

Deferred Charges – The recognition of certain expenditures is deferred to future periods. These expenditures or deferred charges are generally overexpenditures of legally adopted budget appropriations or emergency appropriations made in accordance with *N.J.S.A.40A:4-46* et seq. Deferred charges are subsequently raised as items of appropriation in budgets of succeeding years.

Fund Balance – Fund Balance included in the Current and Utility Operating Fund represent the amount available for anticipation as revenue in future year's budgets, with certain restrictions.

Revenues – are recorded when received in cash except for certain amounts, which are due from other governmental units. Revenue from Federal and State grants are realized when anticipated as such in the Borough's budget. Receivables for property taxes are recorded with offsetting reserves on the statement of assets, liabilities, reserves and fund balance of the Borough's Current Fund; accordingly, such amounts are not recorded as revenue until collected. Other amounts that are due the Borough, which are susceptible to accrual are also recorded as receivables with offsetting reserves and recorded as revenues when received.

Utility Revenues — Utility charges are levied semi-annually based upon a flat service charge and if applicable, an excess consumption or usage charge. Revenues from these sources are recognized on a cash basis. Receivables that are susceptible to accrual are recorded with offsetting reserves on the balance sheet of the Boroughs utility operating fund.

Property Tax Revenues – are collected in quarterly installments due February 1, May 1, August 1 and November 1. The amount of tax levied includes not only the amount required in support of the Borough's annual budget, but also the amounts required in support of the budgets of the County of Monmouth and Keansburg School District. Unpaid property taxes are subject to tax sale in accordance with statutes.

County Taxes – The municipality is responsible for levying, collecting and remitting County taxes for the County of Monmouth. Operations is charged for the amount due the County for the year, based upon the ratables required to be certified to the County Board of Taxation by January 10th of the current year. In addition, operations is charged for the County share of Added and Omitted Taxes certified to the County Board of Taxation by October 10th of the current year and due to be paid to the County by February 15th of the following year.

School Taxes – The municipality is responsible for levying, collecting and remitting school taxes for the Keansburg School District. Operations are charged for the full amount required to be raised from taxation to operate the local school district January 1st to December 31st.

Deferred School Taxes – School taxes raised in advance in the Current Fund for a school fiscal year (July I to June 30) which remain unpaid at December 31 of the calendar year levied may be deferred to fund balance to the extent of not more than 50% of the annual levy providing no requisition has been made by the school district for such amount.

Note 1. Summary of Significant Accounting Policies (continued):

Reserve for Uncollected Taxes – The inclusion of the "Reserve for Uncollected Taxes" appropriation in the Borough's annual budget protects the Borough from taxes not paid currently. The Reserve, the minimum amount of which is determined on the percentage of collections experienced in the immediate preceding year, with certain exceptions, is required to provide assurance that cash collected in the current year will provide sufficient cash flow to meet expected obligations.

Expenditures – are recorded on the "budgetary" basis of accounting. Generally, expenditures are recorded when an amount is encumbered through the issuance of a numerically controlled purchase order or when a contract is executed as required by Technical Accounting Directive No. 85-1. When an expenditure is paid, the amount encumbered is simultaneously liquidated in its original amount. Encumbrances are offset by an account entitled reserve for encumbrances. The reserve is classified as a cash liability under New Jersey municipal accounting. At December 31, this reserve represents the portion of appropriation reserves that has been encumbered and is subject to the same statutory provisions as appropriation reserves. Appropriations for interest payments on outstanding general capital bonds and notes are provided on the cash basis. Appropriations for interest payments on outstanding utility capital bonds and notes are provided on the accrual basis.

Appropriation Reserves – Appropriation reserves covering unexpended appropriation balances are automatically created at year-end and recorded as liabilities, except for amounts, which may be cancelled by the governing body. Appropriation reserves and reserve for encumbrances at current year end are available until December 31st of the succeeding year to meet specific claims, commitments or contracts incurred during the preceding year. Any unspent balances at this time are lapsed appropriation reserves and recorded as income.

Long-Term Debt - Long-Term Debt relative to the acquisition of capital assets, is recorded as a liability in the General and Utility Capital Fund. Where an improvement is a "local improvement", i.e. assessable upon completion, long-term debt associated with that portion of the cost of the improvement to be funded by assessments is transferred to the Trust Fund upon the confirmation of the assessments or when the improvement is fully and permanently funded.

Compensated Absences – Expenditures relating to obligations for unused vested accumulated vacation and sick leave are not recorded until paid; however, municipalities may establish and budget reserve funds subject to NJSA 40A:4-39 for the future payment of compensated absences.

Recent Accounting Pronouncements – The Governmental Accounting Standards Board (GASB) is the accepted standard-setting body for establishing governmental accounting and financial reporting principles. GASB adopts accounting statements to be used by governmental units when reporting financial position and results of operations in accordance with accounting principles generally accepted in the United States of America (GAAP). The municipalities in the State of New Jersey do not prepare their financial statements in accordance with GAAP and thus do not comply with all of the GASB pronouncements. The following GASB pronouncement effective for the current year did have a significant impact on the Borough's financial statements.

Note 1. Summary of Significant Accounting Policies (continued):

Accounting Pronouncements Adopted in Current Year

The following GASB Statements became effective for the fiscal year ended December 31, 2022:

- Statement No. 87, *Leases*.
- Statement No. 93, Replacement of Interbank Offered Rates.
- Statement No. 97, Certain Component Unit Criteria, and Accounting and Financial Reporting for Internal Revenue Code Section 457 Deferred Compensation Plans an amendment of GASB Statements No. 14 and No. 84 and a supersession of GASB Statement No. 32. Requirements of this pronouncement related to paragraphs 4 and 5 were implemented in the prior year.

Management has determined that the implementation of these Statements did not have a significant impact on the Borough's financial statements.

Accounting Pronouncements Effective in Future Reporting Periods

The following accounting pronouncements will become effective in future reporting periods:

- Statement No. 96, Subscription-Based Information Technology Arrangements. The requirements of this Statement are effective for fiscal years beginning after June 15, 2022.
- Statement No. 100, Accounting Changes and Error Corrections an amendment of GASB Statement No. 62. The requirements of this Statement are effective for fiscal years beginning after June 15, 2023.
- Statement No. 101, *Compensated Absences*. The requirements of this Statement are effective for fiscal years beginning after December 15, 2023.

Management has not yet determined the potential impact these Statements will have on the Borough's financial statements.

Note 2. Deposits and Investments

The Borough is governed by the deposit and investment limitations of New Jersey state law.

Deposits

Custodial Credit Risk Related to Deposits - Custodial credit risk is the risk that, in the event of a bank failure, the Borough's deposits may not be returned. Although the Borough does not have a formal policy regarding custodial credit risk, NJSA 17:9-41 et seq. requires that the governmental units shall deposit public funds in public depositories protected from loss under the provisions of the Governmental Unit Deposit Protection Act (GUDPA). GUDPA is a supplemental insurance program set forth by the New Jersey Legislature to protect the deposits of local governmental agencies. The program is administered by the Commissioner of the New Jersey Department of Banking and Insurance. Under the Act, the first \$250,000 of governmental deposits in each insured depository is protected by FDIC. Public funds owned by the Borough in excess of FDIC insured amounts are protected by GUDPA. However, GUDPA does not protect intermingled trust funds such as salary withholdings, bail funds or funds that may pass to the Borough relative to the happening of a future condition. Such funds are shown as Uninsured and Uncollateralized in the schedule below.

Note 2. Deposits and Investments (continued)

As of December 31, 2022, the Borough's bank balance of \$13,272,221.41 was insured or collateralized as follows:

Insured under FDIC and GUDPA	\$ 9,572,335.00
Uninsured and Uncollateralized	1,063,950.39
	\$ 10,636,285.39

Investments

Under the regulatory basis of accounting, investments are measured at cost in the Borough's financial statements. However, had the financial statements been prepared in accordance with generally accepted accounting principles (GAAP), investments would be reported at fair value (except for fully benefit-responsive investment contracts, which0 would be reported at contract value). Contract value is the relevant measure for the portion of the Length of Service Awards Program (LOSAP) Plan attributable to fully benefit-responsive investment contracts because contract value is the amount participants normally would receive if they were to initiate permitted transactions under the terms of the LOSAP Plan.

Investments at Fair Value – The fair value measurements of investments are required to be reported based on the hierarchy established by GAAP. Under GAAP, investments are required to be categorized based on the fair value of inputs of Levels 1, 2 and 3. Under Level 1 inputs, investments are required to be categorized based on quoted market prices in active markets for identical investments. Level 2 inputs are based primarily on using observable measurement criteria, including quoted market prices of similar investments in active and inactive markets and other observable corroborated factors. Level 3 inputs are assets measured at fair value on a recurring basis using significant unobservable measurement criteria based on the best information available. As of December 31, 2021, the Borough had no investments held at Level 2 or 3.

Following is a description of the valuation methodologies used for investments measured at fair value.

Money Market Funds: Valued at the quoted NAV of shares held by the Borough at year-end.

Mutual Funds: Valued at quoted market prices which represent the net asset value ("NAV") shares held by the Borough at year-end.

The Borough's fair value, hierarchy level and maturities of its investments at December 31, 2022 was as followed:

Note 2. Deposits and Investments (continued)

						Investment Iaturities (in
	F	air Value as o	f De	cember 31,		Years)
Carrying		20	22			Less Than
<u>Value</u>		Level 1		Total		1 Year
\$ 8,161.19	\$	8,161.19	\$	8,161.19	\$	8,161.19
203,973.94		203,973.94		203,973.94		203,973.94
_						_
\$ 212,135.13	\$	212,135.13	\$	212,135.13	\$	212,135.13
\$ 212,135.13	\$	212,135.13	\$	212,135.13	\$	212,135.13
\$ 212,135.13	\$	212,135.13	\$	212,135.13	\$	212,135.13
\$	\$ 8,161.19 203,973.94 \$ 212,135.13 \$ 212,135.13	Carrying Value \$ 8,161.19 \$ 203,973.94 \$ 212,135.13 \$ \$ 212,135.13 \$	Carrying 20 Value Level 1 \$ 8,161.19 \$ 8,161.19 203,973.94 203,973.94 \$ 212,135.13 \$ 212,135.13 \$ 212,135.13 \$ 212,135.13	Carrying 2022 Value Level 1 \$ 8,161.19 \$ 8,161.19 203,973.94 203,973.94 \$ 212,135.13 \$ 212,135.13 \$ 212,135.13 \$ 212,135.13	Value Level 1 Total \$ 8,161.19 \$ 8,161.19 \$ 8,161.19 \$ 203,973.94 203,973.94 203,973.94 \$ 212,135.13 \$ 212,135.13 \$ 212,135.13 \$ 212,135.13 \$ 212,135.13 \$ 212,135.13	Fair Value as of December 31, Carrying Value Level 1 \$ 8,161.19 \$ 8,161.19 \$ 8,161.19 \$ 203,973.94 \$ 212,135.13 \$ 212,135.13 \$ 212,135.13 \$ \$ 212,135.13 \$ 212,135.13 \$ 212,135.13 \$

Investments at Contract Value - The Borough held a fully benefit-responsive investment contract with the Lincoln Financial Group (Lincoln) totaling \$299,790.99 as of December 31, 2022. Lincoln maintains the contributions in the group fixed annuity contract (fixed account). The account is credited with earnings on the underlying investments and charged for participant withdrawals and administrative expenses. The traditional investment contract held by the Borough is a guaranteed investment contract. The contract issuer is contractually obligated to repay the principal and interest at a specified interest rate that is guaranteed to the LOSAP Plan. The Borough's ability to receive amounts due in accordance with the fully benefit-responsive investment contract is dependent on the contract issuer's ability to meet its financial obligations. The fixed account continues in-force until they are terminated by Lincoln or the LOSAP Plan and do not define a maturity date.

No events are probable of occurring that might limit the ability of the LOSAP Plan to transact at contract value with the contract issuer and also limit the ability of the LOSAP Plan to transact at contract value with participants. This contract meets the fully benefit-responsive investment contract criteria and therefore is reported at contract value. The total Trust Fund LOSAP value held by the Borough at December 31, 2021 was as follows:

10/21/2022

	12/31/2022
Trust Fund - LOSAP (Fair Value)	\$ 212,135.13
Trust Fund - LOSAP (Contract Value)	299,790.99
Total Trust Fund - LOSAP	\$ 511,926.12

Note 2. Deposits and Investments (continued)

<u>Custodial credit risk related to Investments</u> - This is the risk that in the event of the failure of the counterparty (e.g., broker-dealer) to a transaction, the Borough will not be able to recover the value of its investment or collateral securities that are in the possession of another party. Other than the rules and regulations promulgated by N.J.S.A. 40A:5-15.1, the Borough has no investment policy to limit exposure to custodial credit risk.

<u>Interest rate risk</u> - This is the risk that changes in interest rates will adversely affect the fair value of an investment. Generally, the longer the maturity of an investment, the greater the sensitivity of its fair value to changes in market interest rates. Other than the rules and regulations promulgated by N.J.S.A. 40A:5-15.1, the Borough does not have a formal investment policy that limits investment maturities as a means of managing its exposure to fair value losses arising from increasing interest rates.

<u>Credit risk</u> - Credit risk is the risk that an issuer to an investment will not fulfill its obligation to the holder of the investment. This is measured by assignment of a rating by a nationally recognized rating organization. U.S. Government securities or obligations explicitly guaranteed by the U.S. government are not considered to have credit risk exposure.

Concentration of Credit Risk – Concentration of credit risk is the risk of loss attributed to the magnitude of a government's investment in a single issuer. Other than the rules and regulations promulgated by N.J.S.A. 40A; 5-15.1, the Borough's investment policies place no limit in the amount the Borough may invest in any one issuer. More than 5% of the Borough's investments are in LOSAP. These investments represent 100% of the Borough's total investments.

Note 3. Property Taxes

The following is a three-year comparison of certain statistical information relative to property taxes and property tax collections for the current and previous two years.

Comparison	Cobodulo	of Tor Dates
Comparison	Scheunie	OF TAX MALES

	2022	<u>2021</u>	2020
Tax Rate	\$ 2.527	\$ 3.076	\$ 4.007
Apportionment of Tax Rate:			
Municipal	1.503	1.901	2.534
County General	0.239	0.278	0.359
Local School	0.785	0.897	1.114

Assessed Valuation

Year	Amount
2022	\$ 827,247,205.00
2021	649,031,974.00
2020	475,451,618.00

Note 3. Property Taxes (continued):

Comparison of Tax Levies and Collections

<u>Year</u>	<u>Tax Levy</u>	Cash Collections	Percentage Of Collection
2022	\$ 20,982,295.15	\$20,400,899.78	97.22%
2021	19,991,551.99	19,316,255.21	96.62%
2020	19,161,181.54	18,407,961.76	96.06%

Delinquent Taxes and Tax Title Liens

Year	Tax Title <u>Liens</u>	Delinquent <u>Taxes</u>	Total <u>Delinquent</u>	Percentage Of <u>Tax Levy</u>
2022	\$ -	\$ 531,471.65	\$ 531,471.65	2.53%
2021	193,366.81	611,646.21	805,013.02	4.03%
2020	182,367.85	655,476.15	837,844.00	4.37%

Number of Tax Title Liens

<u>Year</u>	Number
2022	-
2021	17
2020	15

The last tax sale was held on December 1, 2022.

Note 4. Property Acquired By Tax Title Lien Liquidation

The value of properties acquired by liquidation of tax title liens based on the last assessed valuation of such properties as of December 31, was as follows:

Year	<u>Amount</u>
2022	\$ 1,018,900.00
2021	453,200.00
2020	307,010.40

Note 5. Water/Sewer Utility Service Charges

The following is a three-year comparison of Water/Sewer utility charges (rents) and collections for the current and previous two years.

					Cash	Percentage Of
Year	Begi	inning Balance	<u>Levy</u>	Total	Collections	Collection
2022	\$	267,183.74	\$ 4,376,814.59	\$ 4,643,998.33	\$ 4,449,351.07	95.80%
2021		196,214.58	4,952,004.29	5,148,218.87	4,881,035.13	94.81%
2020		126,899.98	4,668,091.16	4,794,991.14	4,598,776.56	95.90%

Note 6. Fund Balances Appropriated

The following schedule details the amount of fund balances available at the end of the current year and two previous years and the amounts utilized in the subsequent year's budgets:

<u>Year</u>	Balance December 31,	Suc	Utilized in Budget of cceeding Year	Percentage of Fund Balance Used
Current Fund:				
2022	\$ 4,188,041.94	\$	2,000,000.00	47.76%
2021	4,284,308.24		2,175,000.00	50.77%
2020	3,880,356.53		2,237,494.55	57.66%
Water-Sewer Operating	Fund:			
2022	\$ 2,088,744.76	\$	500,000.00	23.94%
2021	1,472,338.94		500,000.00	33.96%
2020	617,063.79		150,000.00	24.31%

Note 7. Disaggregated Receivable and Payable Balances

There are no significant components of receivable and payable balances reported in the financial statements.

Note 8. Interfund Receivables, Payables and Transfers

The following interfund balances were recorded in the various statements of assets, liabilities, reserves and fund balances at December 31, 2022:

Interfund Receivable	Interfund Payable
\$ 2,090.86	\$ -
-	900,000.00
-	2,090.86
1,075,000.00	-
-	925,000.00
750,000.00	
\$ 1,827,090.86	\$ 1,827,090.86
	\$ 2,090.86 - - 1,075,000.00 - 750,000.00

The summary of interfund transfers follows:

	Transfers	Transfers		
Fund	In	Out		
Current Fund	\$ 6,914.00	\$ -		
Grant	900,000.00	510,997.76		
Animal Control	-			
Trust Other Fund	-	1,075,000.00		
Capital Fund	175,000.00	-		
Water-Sewer Capital	504,083.76			
	\$ 1,585,997.76	\$ 1,585,997.76		

Note 9. Fixed Assets

The following is a summary of changes in the General Fixed Assets Account Group for the year ended December 31, 2022.

	Balance	Balance				
I	December 31,			December 31,		
	<u>2021</u> <u>Ad</u>		Additions		2022	
\$	5,649,364.47	\$	-	\$	5,649,364.47	
	6,471,728.52	2	2,196,062.79		8,667,791.31	
	10,974,310.50	.50 13,400.00			10,987,710.50	
	7,354,119.76	1	1,321,670.53		8,675,790.29	
\$	30,449,523.25	\$ 3	3,531,133.32	\$	33,980,656.57	
	\$	December 31, 2021 \$ 5,649,364.47 6,471,728.52 10,974,310.50 7,354,119.76	December 31, 2021 \$ 5,649,364.47 \$ 6,471,728.52 2 10,974,310.50 7,354,119.76	December 31,	December 31, Additions \$ 5,649,364.47 \$ - \$ 6,471,728.52 2,196,062.79 10,974,310.50 13,400.00 7,354,119.76 1,321,670.53	

Note 10. Pension Obligations

A. Public Employees' Retirement System (PERS)

Plan Description - The State of New Jersey, Public Employees' Retirement System (PERS) is a cost-sharing multiple-employer defined benefit pension plan administered by the State of New Jersey, Division of Pensions and Benefits (the Division). For additional information about PERS, please refer to Division's Annual Comprehensive Financial Report (ACFR) which can be found at http://www.state.nj.us/treasury/pensions/annual-reports.shtml.

The vesting and benefit provisions are set by N.J.S.A. 43:15A. PERS provides retirement, death and disability benefits. All benefits vest after ten years of service.

The following represents the membership tiers for PERS:

<u>Tier</u>	<u>Definition</u>
1	Members who were enrolled prior to July 1, 2007
2	Members who were eligible to enroll on or after July 1, 2007 and prior to November 2, 2008
3	Members who were eligible to enroll on or after November 2, 2008 and prior to May 22, 2010
4	Members who were eligible to enroll on or after May 22, 2010 and prior to June 28, 2011
5	Members who were eligible to enroll on or after June 28, 2011

Service retirement benefits of 1/55th of final average salary for each year of service credit is available to tiers 1 and 2 members upon reaching age 60 and to tier 3 members upon reaching age 62. Service retirement benefits of 1/60th of final average salary for each year of service credit is available to tier 4 members upon reaching age 62 and tier 5 members upon reaching age 65. Early retirement benefits are available to tiers 1 and 2 members before reaching age 60, tiers 3 and 4 with 25 or more years of service credit before age 62 and tier 5 with 30 or more years of service credit before age 65. Benefits are reduced by a fraction of a percent for each month that a member retires prior to the age at which a member can receive full early retirement benefits in accordance with their respective tier. Tier 1 members can receive an unreduced benefit from age 55 to age 60 if they have at least 25 years of service. Deferred retirement is available to members who have at least 10 years of service credit and have not reached the service retirement age for the respective tier.

Basis of Presentation - The schedules of employer and nonemployer allocations and the schedules of pension amounts by employer and nonemployer (collectively, the Schedules) present amounts that are considered elements of the financial statements of PERS or its participating employers. Accordingly, they do not purport to be a complete presentation of the financial position or changes in financial position of PERS or the participating employers. The accompanying Schedules were prepared in accordance with U.S. generally accepted accounting principles. Such preparation requires management of PERS to make a number of estimates and assumptions relating to the reported amounts. Due to the inherent nature of these estimates, actual results could differ from those estimates.

Note 10. Pension Obligations (continued):

A. Public Employees' Retirement System (PERS) (continued):

Contributions - The contribution policy for PERS is set by N.J.S.A. 43:15A and requires contributions by active members and contributing employers. State legislation has modified the amount that is contributed by the State. The State's pension contribution is based on an actuarially determined amount, which includes the employer portion of the normal cost and an amortization of the unfunded accrued liability. Funding for noncontributory group insurance benefits is based on actual claims paid. For the fiscal year 2022, the State's pension contribution was less than the actuarial determined amount. The local employers' contribution amounts are based on an actuarially determined rate, which includes the normal cost and unfunded accrued liability. Chapter 19, P.L. 2009 provided an option for local employers of PERS to contribute 50% of the normal and accrued liability contribution amounts certified for payments due in State fiscal year 2009. Such employers will be credited with the full payment and any such amounts will not be included in their unfunded liability. The actuaries will determine the unfunded liability of those retirement systems, by employer, for the reduced normal and accrued liability contributions provided under this law. This unfunded liability will be paid by the employer in level annual payments over a period of 15 years beginning with the payments due in the fiscal year ended June 30, 2012 and will be adjusted by the rate of return on the actuarial value of assets. For the year ended December 31, 2022, the Borough's contractually required contribution to PERS plan was \$427,056.

Components of Net Pension Liability - At December 31, 2022, the Borough's proportionate share of the PERS net pension liability was \$5,110,720. The net pension liability was measured as of June 30, 2022. The total pension liability used to calculate the net pension liability was determined using update procedures to roll forward the total pension liability from an actuarial valuation as of July 1, 2021, which was rolled forward to June 30, 2022. The Borough's proportion of the net pension liability was based on the Borough's actual contributions to the plan relative to the total of all participating employers' contributions for the year ended June 30, 2022. The Borough's proportion measured as of June 30, 2022, was 0.0338651655% which was a increase of 0.00108695% from its proportion measured as of June 30, 2021.

Balances at December 31, 2022 and December 31, 2021

		12/31/2022	12/30/2021
Actuarial valuation date (including roll forward)		June 30, 2022	June 30, 2021
Deferred Outflows of Resources	s	489,706	\$ 279,561
Deferred Inflows of Resources		977,386	2,732,543
Net Pension Liability		5,110,720	3,883,071
Borough's portion of the Plan's total Net Pension Liability		0.03387%	0.03278%

Pension Expense/(Credit) and Deferred Outflows/Inflows of Resources - At December 31, 2022, the Borough's proportionate share of the PERS expense, calculated by the plan as of the June 30, 2021 measurement date is \$(292,724). This expense/(credit) is not recognized by the Borough because of the regulatory basis of accounting as described in Note 1, but as previously mentioned the Borough contributed \$427,056 to the plan in 2021.

Note 10. Pension Obligations (continued):

A. Public Employees' Retirement System (PERS) (continued):

At December 31, 2022, the Borough reported deferred outflows of resources and deferred inflows of resources related to PERS from the following sources:

	Deferred Outflows of Resources			red Inflows Resources
Differences between Expected and Actual Experience	\$	36,887	s	32,529
Changes of Assumptions		15,835		765,277
Net Difference between Projected and Actual Earnings on Pension Plan Investments		211,528		-
Changes in Proportion and Differences between Borough Contributions and Proportionate Share of Contributions		225,456		179.580
1 topottomic onat of contributions	•	489,706	•	977,386
	•	402,700	•	277,300

The Borough will amortize the above sources of deferred outflows and inflows related to PERS over the following number of years:

Note 10. Pension Obligations (continued):

A. Public Employees' Retirement System (PERS) (continued):

	Deferred Outflow of Resources	Deferred Inflow of Resources
Differences between Expected		
and Actual Experience		
Year of Pension Plan Deferral:		
June 30, 2017	5.48	-
June 30, 2018	-	5.63
June 30, 2019	5.21	-
June 30, 2020	5.16	-
June 30, 2021	-	5.13
June 30, 2022	-	5.04
Changes of Assumptions		
Year of Pension Plan Deferral:		
June 30, 2017	-	5.48
June 30, 2018	-	5.63
June 30, 2019	-	5.21
June 30, 2020	-	5.16
June 30, 2021	5.13	-
June 30, 2022	-	5.04
Net Difference between Projected		
and Actual Earnings on Pension		
Plan Investments		
Year of Pension Plan Deferral:		
June 30, 2018	-	5.00
June 30, 2019	5.00	-
June 30, 2020	5.00	-
June 30, 2021	-	5.00
June 30, 2022	5.00	-
Changes in Proportion and Differences between Contributions and		
Proportionate Share of Contributions		
Year of Pension Plan Deferral:		
June 30, 2017	5.48	5.48
June 30, 2018	5.63	5.63
June 30, 2019	5.21	5.21
June 30, 2020	5.16	5.16
June 30, 2021	5.13	5.13
June 30, 2022	5.04	5.04

The following is a summary of the deferred outflows of resources and deferred inflows of resources related to PERS that will be recognized in future periods:

Note 10. Pension Obligations (continued):

A. Public Employees' Retirement System (PERS) (continued):

Year Ending December 31,	PERS
2023	\$ (429,217)
2024	(214,171)
2025	(99,747)
2026	246,801
2027	 8,653
	\$ (487,681)

Special Funding Situation – Under N.J.S.A. 43:15A-15, local participating employers are responsible for their own contributions based on actuarially determined amounts, except where legislation was passed which legally obligated the State if certain circumstances occurred. The legislation which legally obligates the State, are Chapter 366, P.L. 2001 and Chapter 133, P.L. 2001.

The amounts contributed on behalf of the local participating employers under this legislation is considered to be a special funding situation as defined by GASB Statement No. 68 and the State is treated as a non-employer contributing entity. Since the local participating employers do not contribute under this legislation directly to the plan (except for employer specific financed amounts), there is no net pension liability to report in the financial statements of the local participating employers related to this legislation. At December 31, 2022, the State's proportionate share of the PERS expense, associated with the Borough of Keansburg, calculated by the plan as of the June 30, 2022 measurement date was \$10,753.

Actuarial Assumptions - The total pension asset/(liability) as of the measurement date was determined by using an actuarial valuation as noted in the table below, with update procedures used to roll forward the total pension liability to the measurement date. The actuarial valuations used the following actuarial assumptions:

Inflation: Price Wage	2.75% 3.25%
Salary Increases:	2.75 - 6.55% Based on Years of Service
Investment Rate of Return	7.00%
Mortality Rate Table PERS	Pub-2010 General Below-Median Income Employee mortality table with fully generational mortality improvement projections from the central year using Scale MP-2021
Period of Actuarial Experience Study upon which Actuarial Assumptions were Based	July 1, 2018 - June 30, 2021

Note 10. Pension Obligations (continued):

A. Public Employees' Retirement System (PERS) (continued):

Pre-retirement mortality rates were based on the Pub-2010 General Below-Median Income Employee Mortality Table with an 82.2% adjustment for males and 101.4% adjustment for females, and with future improvement from the base year of 2010 on a generational basis. Post-retirement mortality rates were based on the Pub-2010 General Below-Median Income Healthy Retiree mortality table with a 91.4% adjustment for males and 99.7% adjustment for females, and with future improvement from the base year of 2010 on a generational basis. Disability retirement rates used to value disabled retirees were based on the Pub-2010 Non-Safety Disabled Retiree mortality table with a 127.7% adjustment for males and 117.2% adjustment for females, and with future improvement from the base year of 2010 on a generational basis. Mortality improvement is based on Scale MP-2021.

The actuarial assumptions used in the July 1, 2021 valuation were based on the results of an actuarial experience study for the period July 1, 2018 to June 30, 2021. It is likely that future experience will not exactly conform to these assumptions. To the extent that actual experience deviates from these assumptions, the emerging liabilities may be higher or lower than anticipated. The more the experience deviates, the larger the impact on future financial statements.

Long-Term Expected Rate of Return - In accordance with State statute, the long-term expected rate of return on plan investments (7.00% at June 30, 2022) is determined by the State Treasurer, after consultation with the Directors of the Division of Investments and Division of Pensions and Benefits, the board of trustees and the actuaries. The long-term expected rate of return was determined using a building block method in which best-estimate ranges of expected future real rates of return (expected returns, net of pension plan investment expense and inflation) are developed for each major asset class. These ranges are combined to produce the long-term expected rate of return by weighting the expected future real rates of return by the target asset allocation percentage and by adding expected inflation. Best estimates of arithmetic rates of return for each major asset class included in PERS's target asset allocation as of June 30, 2022 are summarized in the following table:

Asset Class	Target <u>Allocation</u>	Long-Term Expected Real Rate of Return
U.S. Equity	27.00%	8.12%
Non-U.S. Developed Markets Equity	13.50%	8.38%
Emerging Markets Equity	5.50%	10.33%
Private Equity	13.00%	11.80%
Real Estate	8.00%	11.19%
Real Assets	3.00%	7.60%
High Yield	4.00%	4.95%
Private Credit	8.00%	8.10%
Investment Grade Credit	7.00%	3.38%
Cash Equivalents	4.00%	1.75%
U.S. Treasuries	4.00%	1.75%
Risk Mitigation Strategies	3.00%	4.91%
	100.00%	

Note 10. Pension Obligations (continued):

A. Public Employees' Retirement System (PERS) (continued):

Discount Rate - The discount rate used to measure the total pension liability was 7.00% as of June 30, 2022. The projection of cash flows used to determine the discount rate assumed that contributions from plan members will be made at the current member contribution rates and that contributions from employers and the nonemployer contributing entity will be based on 78% of the actuarially determined contributions for the State employer and 100% of actuarially determined contributions for the local employers. Based on those assumptions, the plan's fiduciary net position was projected to be available to make projected future benefit payments of current plan members. Therefore, the long-term expected rate of return on plan investments was applied to all projected benefit payments to determine the total pension liability.

Sensitivity of the Borough's proportionate share of the Net Pension Liability to Changes in the Discount Rate - The following presents the Borough's proportionate share of the net pension liability calculated using the discount rate as disclosed above, as well as what the Borough's proportionate share of the net pension liability would be if it were calculated using a discount rate that is 1-percentage-point lower (6.00%) or 1-percentage-point higher (8.00%) than the current rate:

	1%	Current	1%
	Decrease (6.00%)	 count Rate (7.00%)	Increase (8.00%)
Borough's Proportionate Share			
of the Net Pension Liability	\$ 6,621,383	\$ 5,110,720	\$ 3,905,202

B. Police and Firemen's Retirement System (PFRS)

As of the date of this report, the New Jersey Division of Pension and Benefits has not provided updated actuarial valuations for pension obligations for the year ended June 30, 2022 for PFRS. The New Jersey Division of Pension and Benefits will post these reports on their website as they are made available. The footnote below includes the most current information made publicly available in regards to PFRS, which had a reporting date of June 30, 2021.

Plan Description – The State of New Jersey, Police and Firemen's Retirement System (PFRS) is a costsharing multiple-employer defined benefit pension plan administered by the State of New Jersey, Division of Pensions and Benefits (the Division). For additional information about PFRS, please refer to the Division's Annual Comprehensive Financial Report (ACFR) which can be found at http://www.state.nj.us/treasury/pensions/annual-reports.shtml.

The vesting and benefit provisions are set by N.J.S.A. 43:16A. PFRS provides retirement as well as death and disability benefits. All benefits vest after ten years of service, except disability benefits which vest after four years of service.

The following represents the membership tiers for PFRS:

Tier Definition

- Members who were enrolled prior to May 22, 2010. 1
- Members who were eligible to enroll on or after May 22, 2010 and prior to June 28, 2011 2

Note 10. Pension Obligations (continued):

B. Police and Firemen's Retirement System (PFRS) (continued):

3 Members who were eligible to enroll on or after June 28, 2011

Service retirement benefits are available at age 55 and are generally determined to be 2% of final compensation for each year of creditable service, as defined, up to 30 years plus 1% for each year of

service in excess of 30 years. Members may seek special retirement after achieving 25 years of creditable service, in which benefits would equal 65% (tiers 1 and 2 members) and 60% (tier 3 members) of final compensation plus 1 % for each year if creditable service over 25 years but not to exceed 30 years. Members may elect deferred retirement benefits after achieving ten years of service, in which case benefits would begin at age 55 equal to 2% of final compensation for each year of service.

Basis of Presentation - The schedule of employer and nonemployer allocations and the schedule of pension amounts by employer and nonemployer (collectively, the Schedules) present amounts that are considered elements of the financial statements of PFRS, its participating employers or the State as a nonemployer contributing entity. Accordingly, they do not purport to be a complete presentation of the financial position or changes in financial position of PFRS, the participating employers, or the State. The accompanying Schedules were prepared in accordance with U.S. generally accepted accounting principles. Such preparation requires management of PFRS to make a number of estimates and assumptions relating to the reported amounts. Due to the inherent nature of these estimates, actual results could differ from those estimates.

Contributions - The contribution policy for PFRS is set by *N.J.S.A.* 43:16A and requires contributions by active members and contributing employers. State legislation has modified the amount that is contributed by the State. The State's contribution amount is based on an actuarially determined rate which includes the normal cost and unfunded accrued liability. For fiscal year 2022, the State contributed an amount less than the actuarially determined amount. The Local employers' contribution amounts are based on an actuarially determined rate which includes the normal cost and unfunded accrued liability. Chapter 19, P.L. 2009 provided an option for local employers of PFRS to contribute 50% of the normal and accrued liability contribution amounts certified for payments due in State fiscal year 2009. Such employers will be credited with the full payment and any such amounts will not be included in their unfunded liability. The actuaries will determine the unfunded liability of those retirement systems, by employer, for the reduced normal and accrued liability contributions provided under this law. This unfunded liability will be paid by the employer in level annual payments over a period of 15 years beginning with the payments due in the fiscal year ended June 30, 2012 and will be adjusted by the rate of return on the actuarial value of assets. For the year ended December 31, 2022, the Borough's contractually required contributions to PFRS plan was \$1,368,256.

Net Pension Liability and Pension Expense - At December 31, 2021 the Borough's proportionate share of the PFRS net pension liability was \$8,580,950. The net pension liability was measured as of June 30, 2021. The total pension liability used to calculate the net pension liability was determined using update procedures to roll forward the total pension liability from an actuarial valuation as of July 1, 2020, to the measurement date of June 30, 2021. The Borough's proportion of the net pension liability was based on the Borough's actual contributions to the plan relative to the total of all participating employers' contributions for the year ended June 30, 2021. The Borough's proportion measured as of June 30, 2021, was 0.1174000768%, which was a decrease of 0.000113014% from its proportion measured as of June 30, 2020.

Note 10. Pension Obligations (continued):

B. Police and Firemen's Retirement System (PFRS) (continued):

Balances at December 31, 2021 and December 31, 2020

	12/31/2021	12/31/2020
Actuarial valuation date (including roll forward)	June 30, 2021	June 30, 2020
Deferred Outflows of Resources	\$ 1,121,507	\$ 2,310,322
Deferred Inflows of Resources	7,572,509	4,700,698
Net Pension Liability	8,580,950	15,184,241
Borough's portion of the Plan's total net pension Liability	0.11740%	0.11751%

Pension Expense/(Credit) and Deferred Outflows/Inflows of Resources – At December 31, 2021, the Borough's proportionate share of the PFRS expense, calculated by the plan as of the June 30, 2021 measurement date was \$(1,174,069). This expense/(credit) is not recognized by the Borough because of the regulatory basis of accounting as described in Note 1, but as previously mentioned the Borough contributed \$1,368,256 to the plan in 2021.

At December 31, 2021, the Borough had deferred outflows of resources and deferred inflows of resources related to PFRS from the following sources:

		red Outflows Resources	 erred Inflows Resources
Differences between Expected and Actual Experience	\$	97,898	\$ 1,027,909
Changes of Assumptions		45,660	2,571,671
Net Difference between Projected and Actual Earnings on Pension Plan Investments		-	3,656,622
Changes in Proportion and Differen between Borough Contributions a	nd	077.040	21.6.207
Proportionate Share of Contributi	0	977,949	 316,307
	\$	1,121,507	\$ 7,572,509

Note 10. Pension Obligations (continued):

B. Police and Firemen's Retirement System (PFRS) (continued):

The Borough will amortize the above sources of deferred outflows and inflows related to PFRS over the following number of years:

	Deferred Outflow of Resources	Deferred Inflow of Resources
Differences between Expected		
and Actual Experience		
Year of Pension Plan Deferral:		
June 30, 2016	-	5.58
June 30, 2017	5.59	-
June 30, 2018	5.73	-
June 30, 2019	-	5.92
June 30, 2020	5.90	_
June 30, 2021	-	6.17
Changes of Assumptions		
Year of Pension Plan Deferral:		
June 30, 2016	5.58	-
June 30, 2017	-	5.59
June 30, 2018	-	5.73
June 30, 2019	-	5.92
June 30, 2020	_	5.90
June 30, 2021	6.17	_
Net Difference between Projected		
and Actual Earnings on Pension		
Plan Investments		
Year of Pension Plan Deferral:		
June 30, 2017	-	5.00
June 30, 2018	-	5.00
June 30, 2019	5.00	-
June 30, 2020	5.00	-
June 30, 2021	-	5.00
Changes in Proportion and Differences		
between Contributions and		
Proportionate Share of Contributions		
Year of Pension Plan Deferral:		
June 30, 2016	5.58	5.58
June 30, 2017	5.59	5.59
June 30, 2018	5.73	5.73
June 30, 2019	5.92	5.92
June 30, 2020	5.90	5.90
June 30, 2021	6.17	6.17

Note 10. Pension Obligations (continued):

B. Police and Firemen's Retirement System (PFRS) (continued):

The following is a summary of the deferred outflows of resources and deferred inflows of resources related to PFRS that will be recognized in future periods:

Year Ending June 30,	Amount
2023	\$ (3,959,414)
2024	(1,350,803)
2025	(976,416)
2026	(395,155)
2027	230,786
	\$ (6,451,002)

Special Funding Situation – Under N.J.S.A. 43:16A-15, local participating employers are responsible for their own contributions based on actuarially determined amounts, except where legislation was passed which legally obligated the State if certain circumstances occurred. The legislation which legally obligates the state is as follows: Chapter 8, P.L. 2000, Chapter 318, P.L. 2001, Chapter 86, P.L. 2001, Chapter 511, P.L, 1991, Chapter 109, P.L. 1979, Chapter 247, P.L. 1993 and Chapter 201, P.L. 2001. The amounts contributed on behalf of the local participating employers under this legislation is considered to be a special funding situation as defined by GASB Statement No. 68 and the State is treated as a non-employer contributing entity. Since the local participating employers do not contribute under this legislation directly to the plan (except for employer specific financed amounts), there is no net pension liability to report in the financial statements of the local participating employers related to this legislation.

Additionally, the State's proportionate share of the PFRS net pension liability attributable to the Borough is \$2,413,391 as of December 31, 2021. The net pension liability was measured as of June 30, 2021. The total pension liability used to calculate the net pension liability was determined using update procedures to roll forward the total pension liability from an actuarial valuation as of July 1, 2020, to the measurement date of June 30, 2021. The State's proportion of the net pension liability associated with the Borough was based on a projection of the Borough's long-term share of contributions to the pension plan relative to the projected contributions of all participating members, actuarially determined. The State's proportion measured as of June 30, 2021 was 0.1174000768%, which was a decrease of 0.000113014% from its proportion measured as of June 30, 2020, which is the same proportion as the Borough's. At December 31, 2021, the Borough's and the State of New Jersey's proportionate share of the PFRS net pension liability were as follows:

Note 10. Pension Obligations (continued):

B. Police and Firemen's Retirement System (PFRS) (continued):

Borough's Proportionate Share of Net Pension Liability \$ 8,580,950

State of New Jersey's Proportionate Share of Net Pension Liability Associated with the Borough

2,413,391

\$10,994,341

At December 31, 2021, the State's proportionate share of the PFRS expense, associated with the Borough, calculated by the plan as of the June 30, 2021 measurement date was \$268,781.

Actuarial Assumptions - The total pension asset/(liability) as of the measurement date was determined by using an actuarial valuation as noted in the table below, with update procedures used to roll forward the total pension liability to the measurement date. The actuarial valuations used the following actuarial assumptions:

Inflation

Price 2.75% Wage 3.25%

Salary Increases:

Through all future years 3.25 - 15.25%

Based on Years of Service

Investment Rate of Return 7.00%

Mortality Rate Table

Pub-2010 Safety Employee mortality table

PFRS with fully generational mortality improvement projections from the central year using Scale MP-2021

Period of Actuarial Experience Study upon which Actuarial Assumptions were Based

July 1, 2013 - June 30, 2018

Pre-retirement mortality rates were based on the Pub-2010 Safety Employee mortality table with a 105.6% adjustment for males and 102.5% adjustment for females, and with future improvement from the base year of 2010 on a generational basis. Post-retirement mortality rates were based on the Pub-2010 Safety Retiree Below-Median Income Weighted mortality table with a 96.7% adjustment for males and 96.0% adjustment for females, and with future improvement from the base year of 2010 on a generational

Note 10. Pension Obligations (continued):

B. Police and Firemen's Retirement System (PFRS) (continued):

basis. For beneficiaries (contingent annuitants), the Pub-2010 General Retiree Below-Median Income Weighted mortality table was used, unadjusted, and with future improvement from the base year of 2010 on a generational basis. Disability rates were based on the Pub-2010 Safety Disabled Retiree mortality table with a 152.0% adjustment for males and 109.3% adjustment for females, and with future improvement from the base year of 2010 on a generational basis. Mortality improvement is based on Scale MP-2020.

The actuarial assumptions used in the July 1, 2021 valuation were based on the results of an actuarial experience study for the period July 1, 2013 to June 30, 2019.

Long-Term Expected Rate of Return - In accordance with State statute, the long-term expected rate of return on plan investments (7.00% at June 30, 2021) is determined by the State Treasurer, after consultation with the Directors of the Division of Investments and Division of Pensions and Benefits, the board of trustees and the actuaries. The long-term expected rate of return was determined using a building block method in which best-estimate ranges of expected future real rates of return (expected returns, net of pension plan investment expense and inflation) are developed for each major asset class. These ranges are combined to produce the long-term expected rate of return by weighting the expected future real rates of return by the target asset allocation percentage and by adding expected inflation. Best estimates of arithmetic rates of return for each major asset class included in PFRS's target asset allocation as of June 30, 2021 are summarized in the following table:

S		Long-Term
Asset Class	Target <u>Allocation</u>	Expected Real Rate of Return
U.S. Equity	27.00%	8.09%
Non-U.S. Developed Markets Equity	13.50%	8.71%
Emerging Markets Equity	5.50%	10.96%
Private Equity	13.00%	11.30%
Real Estate	8.00%	9.15%
Real Assets	3.00%	7.40%
High Yield	2.00%	3.75%
Private Credit	8.00%	7.60%
Investment Grade Credit	8.00%	1.68%
Cash Equivalents	4.00%	0.50%
U.S. Treasuries	5.00%	0.95%
Risk Mitigation Strategies	3.00%	3.35%
-	100.00%	

Note 10. Pension Obligations (continued):

B. Police and Firemen's Retirement System (PFRS) (continued):

Discount Rate - The discount rate used to measure the total pension liability was 7.00% as of June 30, 2021. The projection of cash flows used to determine the discount rate assumed that contributions from plan members will be made at the current member contribution rates and that contributions from employers and the nonemployer contributing entity will be based on 78% of the actuarially determined contributions for the State employer and 100% of actuarially determined contributions for local employers. Based on those assumptions, the plan's fiduciary net position was projected to be available to make all projected future benefit payments of current plan members. Therefore, the long-term expected rate of return on plan investments was applied to all projected benefit payments to determine the total pension liability.

Sensitivity of the Borough's proportionate share of the Net Pension Liability to Changes in the Discount Rate - The following presents the Borough's proportionate share of the net pension liability calculated using the discount rate as disclosed above, as well as what the Borough's proportionate share of the net pension liability would be if it were calculated using a discount rate that is 1-percentage-point lower (6.00%) or 1-percentage-point higher (8.00%) than the current rate:

	1% Decrease (6.00%)	Di	Current iscount Rate (7.00%)	1% Increase (8.00%)
Borough's Proportionate Share of the Net Pension Liability	\$ 13,029,904	\$	8,580,950	\$ 4,877,676
State of New Jersey's Proportionate Share of Net Pension Liability associated with the Borough	3,664,659		2,413,391	1,371,846
	\$ 16,694,563	\$	10,994,341	\$ 6,249,522

Related Party Investments - The Division of Pensions and Benefits does not invest in securities issued by the Borough.

Note 11. Postemployment Benefits Other Than Pensions

As of the date of this report, the New Jersey Division of Pension and Benefits has not provided updated actuarial valuations for other post-employment obligations for the year ended June 30, 2022. The New Jersey Division of Pension and Benefits will post these reports on their website as they are made available. The footnote below includes the most current information made publicly available, which had a reporting date of June 30, 2021.

General Information about the OPEB Plan

The State Health Benefit Local Government Retired Employees Plan (the Plan) is a cost-sharing multiple-employer defined benefit other postemployment benefit (OPEB) plan with a special funding situation. It covers employees of local government employers that have adopted a resolution to participate in the Plan. For additional information about the Plan, please refer to the State of New Jersey (the State), Division of Pensions and Benefits' (the Division) Annual Comprehensive Financial Report (ACFR), which can be found at https://www.state.nj.us/treasury/pensions/financial-reports.shtml.

The Plan provides medical and prescription drug to retirees and their covered dependents of the participating employers. Under the provisions of Chapter 88, P.L 1974 and Chapter 48, P.L. 1999, local government employers electing to provide postretirement medical coverage to their employees must file a resolution with the Division. Under Chapter 88, local employers elect to provide benefit coverage based on the eligibility rules and regulations promulgated by the State Health Benefits Commission. Chapter 48 allows local employers to establish their own age and service eligibility for employer paid health benefits coverage for retired employees. Under Chapter 48, the employer may assume the cost of postretirement medical coverage for employees and their dependents who: 1) retired on a disability pension; or 2) retired with 25 or more years of service credit in a State or locally administered retirement system and a period of service of up to 25 years with the employer at the time of retirement as established by the employer; or 3) retired and reached the age of 65 with 25 or more years of service credit in a State or locally administered retirement system and a period of service of up to 25 years with the employer at the time of retirement as established by the employer; or 4) retired and reached age 62 with at least 15 years of service with the employer. Further, the law provides that the employer paid obligations for retiree coverage may be determined by means of a collective negotiations agreement.

In accordance with Chapter 330, P.L. 1997, which is codified in N.J.S.A 52:14-17.32i, the State provides medical and prescription coverage to local police officers and firefighters, who retire with 25 years of service or on a disability from an employer who does not provide postretirement medical coverage. Local employers were required to file a resolution with the Division in order for their employees to qualify for State-paid retiree health benefits coverage under Chapter 330. The State also provides funding for retiree health benefits to survivors of local police officers and firefighters who die in the line of duty under Chapter 271, P.L.1989.

Pursuant to Chapter 78, P.L, 2011, future retirees eligible for postretirement medical coverage who have less than 20 years of creditable service on June 28, 2011 will be required to pay a percentage of the cost of their health care coverage in retirement provided they retire with 25 or more years of pension service credit. The percentage of the premium for which the retiree will be responsible will be determined based on the retiree's annual retirement benefit and level of coverage.

Note 11. Postemployment Benefits Other Than Pensions (continued)

Basis of Presentation

The schedule of employer and nonemployer allocations and the schedule of OPEB amounts by employer and nonemployer (collectively, the Schedules) present amounts that are considered elements of the financial statements of its participating employers or the State as a nonemployer contributing entity. Accordingly, they do not purport to be a complete presentation of the financial position or changes in financial position of the participating employers or the State. The accompanying Schedules were prepared in accordance with U.S. generally accepted accounting principles. Such preparation requires management of the Plan to make a number of estimates and assumptions relating to the reported amounts. Due to the inherent nature of these estimates, actual results could differ from those estimates.

Allocation Methodology

GASB Statement No. 75 requires participating employers in the Plan to recognize their proportionate share of the collective net OPEB liability, collective deferred outflows of resources, collective deferred inflows of resources, and collective OPEB (benefit) expense. The special funding situation's and nonspecial funding situation's net OPEB liability, deferred outflows of resources, deferred inflows of resources, and OPEB (benefit) expense are based on separately calculated total OPEB liabilities. For the special funding situation and the nonspecial funding situation, the total OPEB liabilities for the year ended June 30, 2021 were \$3,872,142,278 and \$14,177,910,609, respectively. The nonspecial funding situation's net OPEB liability, deferred outflows of resources, deferred inflows of resources, and OPEB (benefit) expense are further allocated to employers based on the ratio of the plan members of an individual employer to the total members of the Plan's nonspecial funding situation during the measurement period July 1, 2020 through June 30, 2021. Employer and nonemployer allocation percentages have been rounded for presentation purposes; therefore, amounts presented in the schedule of OPEB amounts by employer and nonemployer may result in immaterial differences.

Net OPEB Liability

The total OPEB liability as of June 30, 2021 was determined by an actuarial valuation as of June 30, 2021, which was rolled forward to June 30, 2022. The actuarial assumptions vary for each plan member depending on the pension plan the member is enrolled in. This actuarial valuation used the following actuarial assumptions, applied to all periods in the measurement:

Note 11. Postemployment Benefits Other Than Pensions (continued)

Inflation Rate 2.50%

Salary Increases*:

Public Employees' Retirement System (PERS)

Initial Fiscal Year Applied

Rate through 2026 2.00% to 6.00% Rate thereafter 3.00% to 7.00%

Police and Firemen's Retirement System (PFRS)
Rate for all future years 3.25% to 15.25%

Mortality:

PERS Pub-2010 General classification headcount weighted mortality with fully

generational mortality improvement projections from the central year

using Scale MP-2021

Pub-2010 Safety classification headcount weighted mortality with fully

generational mortality improvement projections from the central year

using Scale MP-2021

OPEB Obligation and OPEB (benefit) Expense - The State's proportionate share of the total Other Post-Employment Benefits Obligations, attributable to the Borough's as of June 30, 2021 was \$20,634,769. The Borough's proportionate share was \$0.

The OPEB Obligation was measured as of June 30, 2021, and the total OPEB Obligation used to calculate the OPEB Obligation was determined by an actuarial valuation as of July 1, 2020, which was rolled forward to June 30, 2021. The State's proportionate share of the OPEB Obligation associated with the Borough was based on projection of the State's long-term contributions to the OPEB plan associated with the Borough relative to the projected contributions by the State associated with all participating Municipalities, actuarially determined. At June 30, 2021, the State proportionate share of the OPEB Obligation attributable to the Borough was 0.1146390000%, which was an decrease of 0.0034039982% from its proportion measured as of June 30, 2020.

For the fiscal year ended June 30, 2021, the State of New Jersey recognized an OPEB (benefit) expense in the amount of \$(101,989) for the State's proportionate share of the OPEB (benefit) expense attributable to the Borough. This OPEB (benefit) expense was based on the OPEB plans June 30, 2021 measurement date.

Actuarial assumptions used in the July 1, 2021 valuation were based on the results of the PFRS and PERS experience studies prepared for July 1, 2013 to June 30, 2021 and July 1, 2014 to June 30, 2021, respectively.

100% of active members are considered to participate in the Plan upon retirement.

^{* -} Salary Increases are based on years of service within the respective plan.

Note 11. Postemployment Benefits Other Than Pensions (continued)

Health Care Trend Assumptions

For pre-Medicare medical benefits, the trend rate is initially 5.7% and decreases to a 4.5% long-term trend rate after eight years. For post-65 medical benefits, the actual fully-insured Medicare Advantage trend rates for fiscal year 2021 are reflected. The assumed post-65 medical trend is 4.5% for all future years. For prescription drug benefits, the initial trend rate is 7.5% decreasing to a 4.5% long-term trend rate after eight years.

Discount Rate

The discount rate for June 30, 2021 was 2.16%. This represents the municipal bond return rate as chosen by the State. The source is the Bond Buyer Go 20-Bond Municipal Bond Index, which includes tax exempt general obligation municipal bonds with an average rating of AA/Aa or higher. As the long-term rate of return is less than the municipal bond rate, it is not considered in the calculation of the discount rate, rather the discount rate is set at the municipal bond rate.

Sensitivity of Net OPEB Liability to Changes in the Discount Rate

The following presents the collective net OPEB liability of the participating employers as of June 30, 2021, calculated using the discount rate as disclosed above as well as what the collective net OPEB liability would be if it was calculated using a discount rate that is 1-percentage point lower or 1-percentage-point higher than the current rate:

	De	At 1% ecrease (1.16%)		At Discount Rate (2.16%)	Inc	At 1% crease (3.16%)
State of New Jersey's Proportionate Share of Total OPEB Obligation Associated with The Borough	s	17,955,567.21	s	20,634,769.00	\$	13,557,238.95
State of New Jersey's Total Nonemployer OPEB Liability	1:	5,662,704,137.00		17,999,781,235.00	11	1,826,026,995.00
		87.0161%		0.1146%		65.7009%

Sensitivity of Net OPEB Liability to Changes in the Healthcare Trend Rate:

The following presents the net OPEB liability as of June 30, 2021, calculated using the healthcare trend rate as disclosed above as well as what the net OPEB liability would be if it was calculated using a healthcare trend rate that is 1-percentage point lower or 1-percentage point higher than the current rate:

Note 11. Postemployment Benefits Other Than Pensions (continued)

		1% Decrease	Н	lealthcare Cost Trend Rate		1% Increase
State of New Jersey's Proportionate Share of Total OPEB Obligations Associated with The Borough	s	13,104,630.02	\$	20,634,769.00	\$	18,621,874.75
State of New Jersey's Total Nonemployer OPEB Liability	11	1,431,214,644.00	1	7,999,781,235.00	10	6,243,926,531.00
		63.5075%				90.2451%

Additional Information – The following is a summary of the collective balances of the local group at June 30, 2021:

Collective Balances at December 31, 2021 and December 31, 2020

	12/31/2021	12/31/2020
Actuarial valuation date (including roll forward)	June 30, 2021	June 30, 2020
Collective Deferred Outflows of Resources	\$ 8,536,291,345.00	\$ 7,524,438,130.00
Collective Deferred Inflows of Resources	12,481,961,743.00	11,689,136,161.00
Collective Net OPEB Liability	17,999,781,235.00	17,946,612,946.00
Borough's Portion	0.114639%	0.118043%
Bolough's Foldon	0.11403970	0.11604376

The collective amounts reported as a deferred outflows of resources and deferred inflows of resources related to OPEB will be recognized in OPEB expense as follows:

	_	4 *	-	0.0
Year	HI 11	dino	111th 🛆	201-
	100	unio		, , , ,

181,470,449.00
181,470,449.00
(129,344,414.00)
(769,416,743.00)
(1,077,459,075.00)
(1,076,167,210.00)
(1,074,753,405.00)

Note 11. Postemployment Benefits Other Than Pensions (continued):

Changes in Proportion

The previous amounts do not include employer specific deferred outflows of resources and deferred inflow of resources related to the changes in proportion. These amounts should be recognized (amortized) by each employer over the average remaining service lives of all plan members, which is 8.05, 8.14 and 8.04 years for the 2020, 2019 and 2018 amounts, respectively.

Plan Membership

At June 30, 2021, the Program membership consisted of the following:

	June 30, 2021
Active Plan Members	82,448
Retirees Currently Receiving Benefits	16,707
Total Plan Members	99,155

Changes in the Total OPEB Liability

The change in the State's Total OPEB liability for the fiscal year ended June 30, 2021 (measurement date June 30, 2020) is as follows:

Service Cost	\$	846,075,674.00
Interest on the Total OPEB Liability		413,837,061.00
Change of Benefit Terms		2,029,119.00
Differences Between Expected and Actual Experience		(1,196,197,410.00)
Changes of Assumptions		339,165,715.00
Contributions From the Employer		(325,097,477.00)
Contributions From Non-Employer Contributing Entity		(37,777,433.00)
Net Investment Income		(201,343.00)
Administrative Expense		11,334,383.00
Net Change in Total OPEB Liability		53,168,289.00
Total OPEB Liability (Beginning)	1	17,946,612,946.00
Total OPEB Liability (Ending)	\$ 1	17,999,781,235.00

Note 12. Municipal Debt

The following schedule represents the Borough's summary of debt, as filed in the Borough's Annual Debt Statement required by the Local Bond Law of New Jersey for the current and two previous years:

		2022		2021		2020
Issued:						
General:						
Bonds, Notes and Loans	\$	9,260,761.54	\$	10,413,831.14	\$	11,481,508.29
Utility:						
Bonds, Notes and Loans		3,183,135.78		3,356,440.85		3,529,745.92
Total Debt Issued		12,443,897.32		13,770,271.99		15,011,254.21
Authorized but not issued:						
General:						
Bonds, Notes and Loans		3,413,827.00		1,373,547.00		976,722.00
Total Authorized But Not Issued		2,553,827.00		1,373,547.00		976,722.00
T. (16 P.)	•	15 057 704 22	•	15 142 010 00	•	15 007 076 01
Total Gross Debt	\$	15,857,724.32	3	15,143,818.99	3	15,987,976.21
Deductions:						
General:						
Funds on Hand For Payment of Bonds and Notes:						
Reserve for Debt Service	\$	46,250.00	\$	46,250.00	\$	77,388.73
Utility:						
Self Liquidating Debt		4,043,135.78		3,356,440.85		3,529,745.92
Total Deductions		4,089,385.78		3,402,690.85		3,607,134.65
Total Net Debt	\$	11,768,338.54	\$	11,741,128.14	\$	12,380,841.56

Note 12. Municipal Debt (continued):

Summary of Statutory Debt Condition - Annual Debt Statement

The following schedule is a summary of the previous schedule and is prepared in accordance with the required method of setting up the Annual Debt Statement:

	Gross Debt	<u>Deductions</u>	Net Debt
General Debt	\$ 11,814,588.54	\$ 46,250.00	\$ 11,768,338.54
Utility Debt	4,043,135.78	4,043,135.78	
	\$ 15,857,724.32	\$ 4,089,385.78	\$ 11,768,338.54

Net Debt \$11,768,338.54 divided by the average Equalized Valuation Basis per N.J.S.A 40A:2-2 as amended, \$841,458,723, equals 1.399%. New Jersey statute 40A:2-6, as amended, limits the debt of a Municipality to 3.5% of the last three preceding year's average equalized valuations of real estate, including improvements and the assessed valuation of Class II Railroad Property. The remaining borrowing power in dollars at December 31, 2022 is calculated as follows:

Borrowing Power Under N.J.S. 40A:2-6 as Amended	
3 1/2% of Equalized Valuation Basis (Municipal)	\$ 29,451,055.31
Net Debt	11,768,338.54
Remaining Borrowing Power	\$ 17,682,716.77
Self-Liquidating Utility Calculation per N.J.S.A. 40A:2-46	
Cash Receipts From Fees, Rents	
or Other Charges for the Year	\$ 5,737,540.04
Deductions:	
Operating and Maintenance Costs	\$ 3,811,597.45
Debt Service	311,384.22
Total Deductions	4,122,981.67
Excess/(Deficit) in Revenue	\$ 1,614,558.37

Note 12. Municipal Debt (continued):

General Debt

A. Serial Bonds Payable

On March 2016, the Borough issued \$2,035,000 of Refunding Bonds. The Refunding Bonds were issued at interest rates varying from 4.00% to 5.00% and mature on December 2023.

On November 2012, the Borough issued \$1,690,000 of Refunding Bonds. The Refunding Bonds were issued at interest rates varying from 2.375% to 3.50% and mature on December 2024.

On December 2019, the Borough issued \$8,065,000 of MCIA Pooled Loan Bonds. The Bonds were issued at interest rates varying from 4.00% to 5.00% and matures on December 2039.

Principal and interest due on the outstanding bonds is as follows:

<u>Year</u>	Principal Interest		<u>Interest</u>		<u>Total</u>
2023	\$ 995,000.00	\$	355,762.50	\$	1,350,762.50
2024	550,000.00		309,747.50		859,747.50
2025	420,000.00		285,600.00		705,600.00
2026	420,000.00		264,600.00		684,600.00
2027	420,000.00		243,600.00		663,600.00
2028-2032	2,100,000.00		903,000.00		3,003,000.00
2033-2037	2,100,000.00		420,000.00		2,520,000.00
2038-2039	840,000.00		50,400.00		890,400.00
	\$ 7,845,000.00	\$	2,832,710.00	\$	10,677,710.00

B. Bond Anticipation Notes Payable – Short Term Debt

The following is a summary of bond anticipation notes payable accounted for in the General Capital Fund at December 31, 2022:

<u>Description</u>	Date of <u>Issue</u>	Date of <u>Maturity</u>	<u>Rate</u>	D	ecember 31, 2022
Roadway Drainage	6/3/2022	6/3/2023	1.19%	\$	517,731.00

The purpose of these short-term borrowings was to provide resources for general capital construction, acquisitions or improvement projects and other purposes permitted by State Local Bond Law NJSA 40A:2 et. seq.

Note 12. Municipal Debt (continued):

C. Bonds and Notes Authorized But Not Issued

As of December 31, 2022, the Borough had \$2,553,827 in various General Capital bonds and notes authorized but not issued.

D. Loans Payable

Green Acres Trust

The Borough has entered into the following Green Trust Loan Agreements with the State of New Jersey:

The loans are payable over 20 years at an interest rate of 2.000%.

Principal and Interest due on the outstanding loans is as follows:

<u>Year</u>]	Principal Interest Total			Total	
2023	\$	7,211.70	\$	797.18	\$	8,008.88
2024		7,356.66		652.23		8,008.89
2025		7,504.51		504.36		8,008.87
2026		7,655.36		353.53		8,008.89
2027		5,903.17		209.13		6,112.30
2028		6,399.14		90.48		6,489.62
	\$	42,030.54	\$	2,606.91	\$	44,637.45

E. Capital Lease Payable

In 2020, the Borough entered into a general capital lease purchase agreement in the amount of \$1,249,000.00 for Monmouth County Improvement Authority equipment. The lease obligation was issued at an interest rate of 5.00% and matures on October 2029.

The future minimum lease payments for this lease is as follows:

Note 12. Municipal Debt (continued):

Year Ending December 31,	
2023	\$ 190,800.00
2024	189,400.00
2025	127,700.00
2026	127,700.00
2027	128,450.00
2028-2029	252,950.00
Total Minimum Lease Payments	1,017,000.00
Less: Amount Representing Interest	(161,000.00)
Present Value of Minimum Lease Payments	\$ 856,000.00

Under regulatory basis of accounting, amortization of the leased equipment is not reported in the financial statements.

Water/Sewer Utility Debt

A. Serial Bonds Payable

On March 2016, the Borough issued \$95,000 of Utility Refunding Bonds. The Bonds were issued at interest rates varying from 4.00% to 5.00% and mature on December 2023.

On December 2019, the Borough issued \$2,890,000 of MCIA Pooled Loan Bonds. The Bonds were issued at interest rates varying from 4.00% to 5.00% and matures on December 2039.

Principal and interest due on the outstanding bonds is as follows:

<u>Year</u>	Principal		<u>Interest</u>	Total
2023	\$ 110,000.00	\$	121,950.00	\$ 231,950.00
2024	125,000.00		115,350.00	240,350.00
2025	130,000.00		109,100.00	239,100.00
2026	135,000.00		102,600.00	237,600.00
2027	145,000.00		95,850.00	240,850.00
2028-2032	820,000.00		363,500.00	1,183,500.00
2033-2037	850,000.00		170,000.00	1,020,000.00
2038-2039	340,000.00		20,400.00	360,400.00
	\$ 2,655,000.00	\$1	,098,750.00	\$ 3,753,750.00

Note 12. Municipal Debt (continued):

B. Bond Anticipation Notes Payable – Short Term Debt

The Borough had no bond anticipation notes payable in the Utility Capital Fund at December 31, 2022.

C. Bonds and Notes Authorized But Not Issued

The Borough had \$860,000 of bonds and notes authorized but not issued in the Utility Capital Fund at December 31, 2022.

D. Loans Payable

New Jersey Environmental Infrastructure Trust

In 2010 the Borough finalized two loan agreements with the State of New Jersey Department of Environmental Protection, pursuant to the New Jersey Environmental Infrastructure Trust Financing Program.

The loan consists of two agreements, a Trust Loan Agreement of \$655,000.00 to be repaid over a 19 year period at interest rates ranging from 3.50% to 5.00%, and a no interest Fund Loan Agreement of \$1,964,000.00 to be repaid over a 19 year period. The proceeds of the loans are to provide for the design of a desalination system for the Water Plant.

<u>Year</u>	<u>Principal</u>	<u>Interest</u>	Total
2023	\$ 73,305.07	\$ 11,600.00	\$ 84,905.07
2024	73,305.07	10,000.00	83,305.07
2025	73,305.07	8,400.00	81,705.07
2026	73,305.07	6,800.00	80,105.07
2027	78,305.07	5,400.00	83,705.07
2028-2029	156,610.43	5,400.00	162,010.43
	\$ 528,135.78	\$ 47,600.00	\$ 575,735.78

Summary of Principal Debt

A summary of the changes in long-term and short term debt of the Borough is as follows:

Note 12. Municipal Debt (continued):

	Ι	Balance December 31, 2021	Accrued/ Increases	Retired/ Decreases		Balance December 31, 2022		Balance Due Within <u>One Year</u>
General Capital:								
General Bonds	\$	8,800,000.00	\$ -	\$	955,000.00	\$	7,845,000.00	\$ 995,000.00
Bond Anticipation Notes		567,731.00	517,731.00		567,731.00		517,731.00	517,731.00
Green Acres Loans		49,100.14	-		7,069.60		42,030.54	7,211.70
Capital Leases		997,000.00	-		141,000.00		856,000.00	141,000.00
Authorized but Not Issued		1,373,547.00	1,180,280.00		-		2,553,827.00	_
	\$	11,787,378.14	\$ 1,698,011.00	\$	1,670,800.60	\$	11,814,588.54	\$ 1,660,942.70
Utility Capital:								
Utility Bonds	\$	2,760,000.00	\$ _	\$	105,000.00	\$	2,655,000.00	\$ 110,000.00
Loans		596,440.85	-		68,305.07		528,135.78	73,305.07
Authorized but Not Issued		-	860,000.00		-		860,000.00	_
	\$	3,356,440.85	\$ 860,000.00	\$	173,305.07	\$	4,043,135.78	\$ 183,305.07

Note 13. Deferred Charges to be Raised in Succeeding Budgets

Certain expenditures are required to be deferred to budgets of succeeding years. At December 31, 2022 the following deferred charges are shown on the statement of assets, liabilities, reserves and fund balances of the following funds:

		Balance				Balance to	
	De	ecember 31,		2023 Budget	5	Succeeding	
<u>Description</u>		2022		Appropriation	<u>Budgets</u>		
Current Fund:							
Emergency Authorization (40A:4-53)	\$	120,000.00	\$	60,000.00	\$	60,000.00	

Note 14. Deferred Compensation Salary Account

The Borough offers its employees a Deferred Compensation Plan in accordance with Internal Revenue Code Section 457 which has been approved by the Director of the Division of Local Government Services. The Plan, available to all full time employees at their option, permits employees to defer a portion of their salary to future years. The deferred compensation is not available to participants until termination, retirement, death or unforeseeable emergency. Amounts deferred under Section 457 plans must be held in trust for the exclusive benefits of participating employees and not be accessible by the Borough or its creditors. Since the Borough does not have a fiduciary relationship with the Plan, the balances and activities of the Plan are not reported in the Borough's financial statements.

Note 15. Accrued Sick, Vacation and Compensation Time

As discussed in Note 1 and in accordance with accounting principles prescribed by the State of New Jersey, the cash basis of accounting is followed for recording the Borough's liability related to unused vacation, sick pay and compensation time. The Borough permits certain employees within limits to accumulate unused vacation, sick pay and compensation time, which may be taken as time off or paid at a later date at an agreed upon rate. In accordance with New Jersey accounting principles, this unused accumulated absences amount is not reported as a liability in the accompanying financial statements. It is estimated that accrued benefits for compensated absences are valued at \$884,369.23 at December 31, 2022.

The Borough has established a Trust Fund in accordance with NJSA 40A:4-39 to set aside funds for future payments of compensated absences. As of December 31, 2022, the Borough has reserved in the Other Trust Fund \$137,495.52 to fund compensated absences in accordance with NJSA 40A:4-39.

Note 16. Risk Management

The Borough is exposed to various risks of loss related to torts; theft of, damage to and destruction of assets; errors and omissions; injuries to employees; and natural disasters.

Joint Insurance Pool

The Borough is a member of the Municipal Excess Liability Joint Insurance Fund. The Fund provides the Borough with the following primary coverage and limits:

\$1,000,000.00
\$2,000,000.00
\$10,000,000.00
\$150,000,000.00
\$2,000,000.00
\$100,000,000.00
\$1,000,000.00

Contributions to the Funds are payable in one installments and are based on actuarial assumptions determined by the Funds' actuaries. The Fund publishes its own financial report for the year ended December 31, 2022which can be obtained on the Fund's website.

Note 16. Risk Management (continued)

New Jersey Unemployment Compensation Insurance

The Borough has elected to fund its New Jersey Unemployment Compensation Insurance under the "Reimbursement Method". Under this plan, the Borough is required to reimburse the New Jersey Unemployment Trust Fund, dollar-for-dollar, for unemployment benefits paid to its former employees who were laid off or furloughed and charged to its account with the State. The Borough is billed quarterly for amounts due to the State. The following is a summary of Borough contributions, reimbursements to the State for benefits paid and the ending balance of the Borough's unemployment trust fund for the current and previous two years:

				Amount		
Year	Year Contributions		Re	eimbursed	Enc	ding Balance
2022	\$	568.20	\$	8,911.49	\$	31,175.34
2021	:	29,541.77		3,159.18		39,518.63
2020		49.06		474.46		13,136.04

Note 17. Contingencies

Grantor Agencies

The Borough receives financial assistance from the State of New Jersey and the U.S. government in the form of grants. Entitlement to the funds is generally conditional upon compliance with terms and conditions of the grant agreements and applicable regulations, including the expenditure of the funds for eligible purposes. Substantially all grants, entitlements and cost reimbursements are subject to financial and compliance audits by grantors. As a result of these audits, costs previously reimbursed could be disallowed and require repayment to the grantor agency. As of December 31, 2022 the Borough estimates that no material liabilities will result from such audits.

Litigation

The Borough is a defendant in several legal proceedings that are in various stages of litigation. It is believed that the outcome, or exposure to the Borough, from such litigation is either unknown or potential losses, if any, would not be material to the financial statements.

Tax Appeals

Losses arising from tax appeals are recognized at the time a decision is rendered by an administrative or judicial body; however, municipalities may establish reserves transferred from tax collections or by budget appropriation for future payments of tax appeal losses. As of December 31, 2022 there were certain tax appeals on file against the Borough related to 2015 through 2022 tax years. The Borough has estimated the potential exposure to the Borough from such appeals is approximately \$188,166.55.

Note 18. Length of Service Awards Program

The Borough's length of service awards program ("LOSAP") is reported in the Borough's trust fund Statement of Assets, Liabilities, Reserves and Fund Balance - Regulatory Basis. The LOSAP provides tax deferred income benefits to active volunteer firefighters and emergency medical personnel.

The tax deferred income benefits for the active volunteer firefighters and emergency medical personnel serving the residents the of the Borough come from contributions made solely by the governing body of the Borough, on behalf of those volunteers who meet the criteria of a plan created by that governing body. Participants should refer to the Plan agreement for a more complete description of the Plan's provisions.

Contributions - If an active member meets the year of active service requirement, a length of service awards program must provide a benefit between the minimum contribution of \$100 and a maximum contribution of \$1,150.00 per year. While the maximum amount is established by statute, it is subject to periodic increases that are related to the consumer price index (N.J.S.A. 40A:14-185(f)). The Division of Local Government Services of the State of New Jersey will issue the permitted maximum annually. The Borough elected to contribute between \$100.00 and \$1,150.00 for the year ended December 31, 2022 per eligible volunteer, into the Plan, depending on how many years the volunteer has served. During the year ended December 31, 2022, the Borough contributed a total of \$49,977.52 to the plan. Participants direct the investment of the contributions into various investment options offered by the Plan. The Borough has no authorization to direct investment contributions on behalf of eligible volunteers nor has the ability to purchase or sell investment options offered by the Plan. The types of investment options, and the administering of such investments, rests solely with the plan administrator.

Participant Accounts - Each participant's account is credited with the Borough's contribution and Plan earnings, and charged with administrative expenses. The benefit to which a participant is entitled is the benefit that can be provided from the participant's vested account. The Borough has placed the amounts deferred, including earnings, in a trust maintained by a third-party administrator for the exclusive benefit of the plan participants and their beneficiaries. Such funds, although subject to the claims of the Borough's creditors until distributed as benefit payments, are not available for funding the operations of the Borough. The funds may also be used to pay the administrative fees charged by the Plan Administrator. Lincoln Financial Group ("Plan Administrator"), an approved Length of Service Awards Program provider, is the administrator of the Plan. The Borough's practical involvement in administering the Plan is essentially limited to verifying the eligibility of each participant and remitting the funds to the Plan Administrator.

Vesting - Benefits, plus actual earnings thereon, are one hundred percent (100%) vested after five (5) years of service.

Payment of Benefits - Upon retirement or disability, participants may select various payout options, which include lump sum, periodic, or annuity payments. In the case of death, with certain exceptions, any amount invested under the participant's account is paid to the beneficiary or the participant's estate. In the event of an unforeseeable emergency, as outlined in the Plan document, a participant or a beneficiary entitled to vested accumulated deferrals may request the local plan administrator to payout a portion of vested accumulated deferrals. During the year ended December 31, 2022 payouts of \$62,644.61 were made to vested participants.

Forfeited Accounts – During the year ended December 31, 2022, no accounts were forfeited.

Plan Information - Additional information about the Borough's length of service awards program can be obtained by contacting the Plan Administrator.

Note 19. Subsequent Events

As discussed in Note 1, the Borough has evaluated subsequent events through July 12, 2023, the date the financial statements were available to be issued.

The Borough is currently involved in a "quiet title" action with a plaintiff seeking a determination that the Borough does not own some or all of Lot 3 and Lot 3.01. Based on discussions with the Borough Attorney, it is anticipated that the case could settle for approximately \$872,000. However, as of July 12, 2023, the case is still pending and a final judgement is unknown at this time. As a result, no liability has been recorded on the Statement of Assets, Liabilities, Reserves and Fund Balance – Regulatory Basis.

This page intentionally left blank

SUPPLEMENTARY STATEMENTS

This page intentionally left blank

CURRENT FUND

This page intentionally left blank

BOROUGH OF KEANSBURG COUNTY OF MONMOUTH, NEW JERSEY CURRENT FUND

SCHEDULE OF CASH AND INVESTMENTS - TREASURER FOR THE YEAR ENDED DECEMBER 31, 2022

	Curren	nt Fund	Grant	Fund
Balance, December 31, 2021		\$ 6,460,298.60		\$ 592,224.51
Increased By Receipts:				
Non-Budget Revenues	\$ 567,335.90		\$ -	
State of New Jersey - Senior Citizens'				
and Veterans' Deductions	38,694.86		_	
Property Taxes Receivable	20,773,007.90		-	
Tax Title Liens Receivable	34,276.67		-	
Revenue Accounts Receivable	4,090,273.81		_	
Due To/From:	, ,			
State of N.J.	725.00		-	
Prepaid Taxes	182,807.53		-	
Property Tax Overpayments	31,877.93		-	
Payroll Deductions Payable	3,450,444.00		_	
Outside Liens Payable	282,755.49		_	
Various Reserves	95,232.00		_	
Accounts Payable	382,623.81		_	
Due from Grant Fund	6,914.00		_	
Due from Trust Other Fund			900,000.00	
Grants Receivable	-		39,447.44	
Grants Unappropriated	-		29,648.65	
11 1		29,936,968.90		969,096.09
		36,397,267.50		1,561,320.60
Decreased By Disbursements:				
2022 Budget Appropriations	16,732,089.89		-	
2021 Appropriation Reserves	586,521.24		-	
Local School Taxes	6,490,490.00		-	
County Taxes	1,981,706.29		-	
Outside Liens Payable	270,098.65		-	
Property Tax Overpayments	18,345.03		-	
Payroll Deductions Payable	3,421,207.62		-	
Accounts Payable	381,608.67		-	
Due to State of N.J. Marriage License	325.00		-	
Various Reserves	96,448.20		-	
Various Cancellations	8,737.72		-	
Payroll Adjustment	51,951.93		-	
Due to Current Fund	-		6,914.00	
Due to Water and Sewer Capital Fund	-		504,083.76	
Grants - Appropriated	-		1,034,818.91	
		30,039,530.24		1,545,816.67
Balance, December 31, 2022		\$ 6,357,737.26		\$ 15,503.93

BOROUGH OF KEANSBURG COUNTY OF MONMOUTH, NEW JERSEY CURRENT FUND SCHEDULE OF CHANGE FUND AND PETTY CASH FUND FOR THE YEAR ENDED DECEMBER 31, 2022

	Balance cember 31, 2022
Tax Collector	\$ 200.00
Municipal Court	150.00
Clerk & Vital Statistics	75.00
Construction Office	225.00
Code Enforcement Office	 25.00
	\$ 675.00

BOROUGH OF KEANSBURG COUNTY OF MONMOUTH, NEW JERSEY CURRENT FUND

SCHEDULE OF DUE FROM STATE OF NEW JERSEY -SENIOR CITIZENS' AND VETERANS' DEDUCTIONS FOR THE YEAR ENDED DECEMBER 31, 2022

Balance, December 31, 2021		\$ 7,141.34
Increased By:		
Senior Citizens' Deductions per		
Tax Billings	\$ 8,500.00	
Veterans' Deductions per Tax Billings	28,000.00	
Senior Citizens' and Veterans' Deductions		
Allowed By Tax Collector	2,000.00	
•	<u> </u>	38,500.00
Decreased By:		45,641.34
Cash Received From State of New Jersey	38,694.86	,
Senior Citizens' and Veterans' Deductions	,	
Disallowed By Tax Collector	805.14	
·		39,500.00
Balance, December 31, 2022		\$ 6,141.34

BOROUGH OF KEANSBURG COUNTY OF MONMOUTH, NEW JERSEY

Balance December 31, $\frac{2022}{}$	531,471.65	531,471.65								
Remitted Abated Cancelled	\$ 894.46 29,963.49	\$ 30,857.95 \$			\$ 20.982.295.15					\$ 20 982 295 15
Transfers to Tax Title <u>Lien</u>	19,960.23	\$ 19,960.23			\$ 20,899,605.43 82,689.72				8,470,068.20	12,512,226.95
Due From State of New Jersey	37,694.86	37,694.86			'		6,490,490.00		1,979,578.20	12,434,300.86
ons 2022	\$ 2,551.32 \$ 608,200.43 20,162,256.15	\$ 20,773,007.90					\$ 1,611,660.05		4,763.63	I
Collections 2021	200,948.77	200,948.77								
<u>Added</u>	\$ - \$ - 82,689.72	\$ 82,689.72 \$								
2022 <u>Levy</u>	20,899,605.43	\$ 20,899,605.43	ধ		54-4-63, 1 et seq.)					boses
Balance December 31, $\frac{2021}{}$	2,551.32 609,094.89	611,646.21	Analysis of Property Tax Levy	ield	General Purpose Tax Added/ Omitted Taxes (R.S. 54-4-63, 1 et seq.)	evy	Local District School Tax County Taxes: General Tax	Library Tax Open Space Fund Tax Health Tax	Added & Omitted Tax	Local Tax for Municipal Purposes Add: Additional Tax Levied
Year	2020 2021 2022	\$	Analys	Tax Yield	Gener	Tax Levy	Local County Gen	Libr Ope Hea	Add	Local Add:

BOROUGH OF KEANSBURG COUNTY OF MONMOUTH, NEW JERSEY CURRENT FUND

SCHEDULE OF TAX TITLE LIENS RECEIVABLE FOR THE YEAR ENDED DECEMBER 31, 2022

Balance, December 31, 2021		\$ 193,366.81
Increased By: Transfers From Taxes Receivable		19,960.23
		213,327.04
Decreased By: Collections Foreclosed	\$ 34,276.67 179,050.37	
		213,327.04
Balance, December 31, 2022		\$ -

BOROUGH OF KEANSBURG COUNTY OF MONMOUTH, NEW JERSEY CURRENT FUND SCHEDULE OF PROPERTY ACQUIRED FOR TAXES FOR THE YEAR ENDED DECEMBER 31, 2022

Balance, December 31, 2021 \$ 453,200.00

Increased By:

Foreclosures 565,700.00

Balance, December 31, 2022 and 2021 \$ 1,018,900.00

BOROUGH OF KEANSBURG COUNTY OF MONMOUTH, NEW JERSEY CURRENT FUND

SCHEDULE OF REVENUE ACCOUNTS RECEIVABLE FOR THE YEAR ENDED DECEMBER 31, 2022

		lance nber 31,	Accrued in		Balance December 31,
	<u>2</u>	021	<u>2022</u>	Collections	<u>2022</u>
Miscellaneous Revenues:					
Licenses:					
Alcoholic Beverages	\$	-	\$ 18,570.00	\$ 18,570.00	\$ -
Other		-	41,815.00	41,815.00	-
Fees and Permits		-	429,530.57	429,530.57	-
Fines and Costs:					
Municipal Court		-	386,758.46	386,758.46	-
Interest and Costs on Taxes		-	156,697.17	156,697.17	-
Parking Meters		-	315,488.90	315,488.90	-
Interest on Investments and Deposits		-	81,484.28	81,484.28	-
PILOT:					
Grandview Apartments		-	82,619.75	82,619.75	-
Rental of Borough Property		-	5,396.00	5,396.00	-
Church St. Corp - Fallon Manor		-	41,250.00	41,250.00	-
Church St. Corp - McGrath Towers		-	20,245.00	20,245.00	-
Cove on the Bay		-	205,112.72	205,112.72	-
Consolidated Municipal Property Tax Relief Aid		-	182,107.00	182,107.00	-
Energy Receipts Tax (P.L. 1997, Chaps. 162 & 167)		-	1,643,524.00	1,643,524.00	-
Uniform Construction Code Fees		-	154,134.00	154,134.00	-
Interlocal Service Agreement - School Resource Officer		-	63,000.00	63,000.00	-
Other Special Items:					
Uniform Fire Safety Act		-	4,864.00	4,864.00	-
Cable TV Fees		-	130,007.67	130,007.67	-
Leased Property - Cingular Wireless		-	46,838.04	46,838.04	-
Reserve for Demolitionm		-	75,000.00	75,000.00	
	\$		\$ 4,090,273.81	\$ 4,090,273.81	\$ -

BOROUGH OF KEANSBURG
COUNTY OF MONMOUTH, NEW JERSEY
GRANT FUND
SCHEDULE OF RESERVE FOR GRANTS - APPROPRIATED
FOR THE YEAR ENDED DECEMBER 31, 2022

· · · · · · · · · · · · · · · · · · ·	Balance December 31, $\frac{2021}{}$	Transferred from 2022 <u>Budget</u>	Transferred from Encumbrances <u>Payable</u>	Expended	Transferred to Encumbrances <u>Payable</u>	Dec	Balance December 31, $\frac{2022}{}$
Federal Grants: Local Law Enforcement Block Grant Story Grants	\$ 339.98				. €	€	339.98
State Crants. NJEDA - Neighborhood Comm Revitalization		1	108.49	ı	108.49		ı
Safe & Secure		32,400.00	1	32,400.00			1
Safe & Secure - Match		186,712.00	1	186,712.00			ı
Drunk Driving Enforcement Fund	2,440.71	720.00	•	2,125.20	•		1,035.51
Alcoholic Education	478.66		•	•	•		478.66
Body Armor	2,961.27	2,587.01	950.95	6,263.95	235.28		ı
FEMA - Hazard Mitigation Grant	1		24.86	•	24.86		ı
Clean Communities	4,197.10	19,939.32	2,000.00	12,278.32	•		13,858.10
Division Highway Safety	0.55	400.00	26,746.00		26,746.00		400.55
Recreational Trails Program	1,709.25		1		1		1,709.25
Recycling Tonnage Grant	16,436.34	3,991.90	•		•		20,428.24
State Parks Grant	2,391.06	894.46	1	ı	1		3,285.52
Summer Youth	2,154.32		1	1	1		2,154.32
Body Worn Camera Grant	48,912.00	•			•		48,912.00
NJDCA - Public Beach House Renovation	1	1,000,000.00	•	975,264.74	•		24,735.26
Bulletproof Vest Partnership Grant	1	10,460.45	1	6,486.70	2,112.12		1,861.63
	\$ 82,021.24	\$ 1,258,105.14	\$ 29,830.30	\$ 1,221,530.91	\$ 29,226.75	↔	119,199.02
2022 Budget Appropriations Cash Receipts - Local Match		\$ 1,071,393.14 186,712.00					

\$ 1,258,105.14

BOROUGH OF KEANSBURG COUNTY OF MONMOUTH, NEW JERSEY GRANT FUND

SCHEDULE OF RESERVE FOR GRANTS - UNAPPROPRIATED FOR THE YEAR ENDED DECEMBER 31, 2022

	De	Balance ecember 31, 2021	Т	ransferred To Budget propriations	Cash Received	ransferred to Water and ewer Capital	De	Balance ecember 31, 2022
Drunk Driving Enforcement Fund	\$	720.00	\$	720.00	\$ -	\$ _	\$	-
Clean Communities		19,939.32		19,939.32	20,002.07	-		20,002.07
Recycling Tonnage Grant		3,991.90		3,991.90	5,255.43	-		5,255.43
State Parks Grant		894.46		894.46	-	-		-
Body Armor		2,587.01		2,587.01	4,391.15	-		4,391.15
Division of Highway Safety		400.00		400.00	-	-		-
American Rescue Plan		504,083.76			 	 504,083.76		
	\$	532,616.45	\$	28,532.69	\$ 29,648.65	\$ 504,083.76	\$	29,648.65

BOROUGH OF KEANSBURG COUNTY OF MONMOUTH, NEW JERSEY CURRENT FUND SCHEDULE OF 2021 APPROPRIATION RESERVES FOR THE YEAR ENDED DECEMBER 31, 2022

	Balance, December 31, 2021	Transfer from Encumbrances	Balance after Modifications	Paid or Charged	Lapsed
GENERAL GOVERNMENT				 _	
Borough Council:	7,202.06	•	7 202 06		7 202 06
Other Expenses Office of the Borough Manager:	\$ 7,202.06	\$ -	\$ 7,202.06	\$ -	\$ 7,202.06
Salaries and Wages	26,315.41	_	26,315.41	_	26,315.41
Other Expenses	11,430.54	72.35	11,502.89	72.35	11,430.54
Office of the Borough Clerk:					
Salaries and Wages	7,423.82	- 505.42	7,423.82	1,188.00	6,235.82
Other Expenses Legal Services and Costs:	8,989.91	585.43	9,575.34	585.43	8,989.91
Other Expenses	9,682.53	1,080.00	10,762.53	5,787.85	4,974.68
Elections:	.,	,	-,	-,	,,,,,,,,,,,,,,,,,,,,,,,,,,,,,,,,,,,,,,,
Other Expenses	4,123.45	-	4,123.45	1,600.00	2,523.45
DEPARTMENT OF FINANCE					
Office of Director of Finance: Salaries and Wages	13,439.23		13,439.23	3,193.75	10,245.48
Other Expenses	268.78	455.67	724.45	571.82	152.63
Annual Audit	72,000.00	-	72,000.00	54,500.00	17,500.00
Division of Tax Collector:					
Salaries and Wages	6,208.84	-	6,208.84	1,102.00	5,106.84
Other Expenses Division of Tax Assessor:	17,605.78	-	17,605.78	-	17,605.78
Salaries and Wages	316.81	_	316.81	_	316.81
Other Expenses	388.30	-	388.30	-	388.30
DEPARTMENT OF PUBLIC SAFETY					
Police:					
Salaries and Wages	65,780.47 454.92	39,726.44	65,780.47 40,181.36	32,204.64 33,126.87	33,575.83 7,054.49
Other Expenses Dispatchers:	434.92	39,720.44	40,181.30	33,120.87	7,034.49
Salaries and Wages	21,376.45	_	21,376.45	8,993.87	12,382.58
Other Expenses	808.80	191.20	1,000.00	191.20	808.80
Detective Bureau:					
Other Expenses	2,321.48	5,873.22	8,194.70	6,120.22	2,074.48
Bureau of Street Crossing Guards: Other Expenses	813.35	275.00	1,088.35	275.00	813.35
DIVISION OF FIRE	013.33	273.00	1,000.33	273.00	013.33
Fire Department:					
Other Expenses	9,715.78	11,929.03	21,644.81	21,262.82	381.99
Emergency Medical Services	2 597 45	922.61	2.510.06	825.63	2 (04 42
Other Expenses UNIFORM CONSTRUCTION CODE	2,587.45	922.01	3,510.06	823.03	2,684.43
Code Enforcement:					
Salaries and Wages	20,587.63	-	20,587.63	7,642.34	12,945.29
Other Expenses	1,980.54	1,600.00	3,580.54	1,500.00	2,080.54
Uniform Safety Act:	4 222 20		4 222 20	2.7(0.00	1.5(2.22
Salaries and Wages Other Expenses	4,332.20 3,612.88	-	4,332.20 3,612.88	2,769.98	1,562.22 3,612.88
DEPARTMENT OF ENGINEERING AND PUBLIC WORKS	3,012.00		3,012100		3,012100
Division of Engineering:					
Other Expenses	39,722.80	-	39,722.80	23,503.50	16,219.30
Division of Streets and Roads: Salaries and Wages	20,923.81		20,923.81	18,688.82	2.234.99
Other Expenses	19,573.63	37,065.00	56,638.63	11,419.80	45,218.83
Division of Snow Removal:	,	-,,	20,020.00	,	,
Salaries and Wages	10,000.00	-	10,000.00	-	10,000.00
Other Expenses	0.46	4,050.00	4,050.46	2,984.69	1,065.77
Division of Parking Meter Maintenance: Salaries and Wages	3,465.50	_	3,465.50		3,465.50
Other Expenses	804.40	-	804.40	343.80	460.60
Division of Buildings and Grounds:					
Other Expenses	19,174.71	10,573.00	29,747.71	23,708.18	6,039.53
Municipal Garage:	6 101 50		(101 50	2 402 04	2 (00 55
Salaries and Wages Other Expenses	6,191.59 3,644.22	10,445.78	6,191.59 14,090.00	2,493.04 7,672.36	3,698.55 6,417.64
Sanitation:	3,044.22	10,743.70	17,070.00	7,072.30	0,417.04
Contract	3,666.72	105,666.66	109,333.38	86,815.23	22,518.15
Landfill Solid Waste Disposal Fees	49,670.47	9,320.83	58,991.30	3,306.58	55,684.72
DEPARTMENT OF HEALTH AND WELFARE					
Division of Health: Salaries and Wages	107.83	_	107.83	_	107.83
Other Expenses	750.50	-	750.50	-	750.50
Dog Regulation	5,418.00	-	5,418.00	3,056.00	2,362.00

BOROUGH OF KEANSBURG COUNTY OF MONMOUTH, NEW JERSEY CURRENT FUND SCHEDULE OF 2021 APPROPRIATION RESERVES FOR THE YEAR ENDED DECEMBER 31, 2022

	Balance, December 31, 2021	Transfer from Encumbrances	Balance after Modifications	Paid or Charged	Lapsed
DEPARTMENT OF RECREATION PARKS AND PLAYGROUNDS Division of Recreation Parks and Playgrounds:	2021	Elicumorances	Wodifications	Chargeu	Lapseu
Other Expenses Historical Society:	7,414.24	1,439.63	8,853.87	1,404.18	7,449.69
Other Expenses	2,827.51	-	2,827.51	-	2,827.51
MUNICIPAL PROSECUTOR Salaries and Wages	3,615.81	-	3,615.81	-	3,615.81
OTHER MUNICIPAL OPERATIONS MUNICIPAL LAND USE LAW (N.J.S.A. 40:55D-1) Planning Board of Adjustment:					
Salaries and Wages Other Expenses	2,908.90	250.44	3,159.34	725.00	- 2,434.34
Emergency Management Services:		230.44	,		2,434.34
Salaries and Wages Other Expenses	3,499.92 5,000.00	-	3,499.92 5,000.00	3,499.92 2,500.00	2,500.00
INSURANCES: N.J.S.A. 40A:4-45.3(00)					,
Group Insurance Plan for Employees Group Salary Insurance	169,504.19 21,431.06	260,000.00	429,504.19 21,431.06	169,504.19	260,000.00 21,431.06
Workers Compensation	5,374.11	-	5,374.11	-	5,374.11
Other Insurance - Liability Insurance	8,252.67	11,690.83	19,943.50	11,690.83	8,252.67
Disability Insurance SENIOR CITIZENS	25,000.00	-	25,000.00	-	25,000.00
Senior Citizens Center:					
Other Expenses MUNICIPAL COURT	2,000.00	-	2,000.00	-	2,000.00
Salaries and Wages	13,739.17	-	13,739.17	4,744.25	8,994.92
Other Expenses	7,063.16	2,413.31	9,476.47	2,656.20	6,820.27
MUNICIPAL LIBRARY Salaries and Wages	9.033.78		9,033.78		9,033.78
Other Expenses	4,198.01	222.35	4,420.36	-	4,420.36
PUBLIC EMPLOYEES OCCUPATIONAL SAFETY AND HEALTH ACT					
Board of Health: Other Expenses	2,000.00		2,000.00		2,000.00
UNIFORM CONSTRUCTION CODE APPROPRIATIONS	2,000.00		2,000.00		2,000.00
OFFSET BY DEDICATED REVENUES (N.J.A.C. 5:23-4.17)					
State Uniform Construction Code Officials: Salaries and Wages	7,000.00		7,000.00		7,000.00
Other Expenses	984.05	151.50	1,135.55	1,038.99	96.56
UNCLASSIFIED Utilities:					
Electricity	17,960.77	_	17,960.77	_	17,960.77
Street Lighting	22,759.71	-	22,759.71	-	22,759.71
Telephone Natural Gas	3,707.07	-	3,707.07	3,707.07	5,414.07
Gasoline and Fuel Oil	9,396.13 51,857.02	6,842.02	9,396.13 58,699.04	3,982.06 6,826.97	51,872.07
Telecommunications Costs	893.68	-	893.68	893.68	-
Celebration of Public Events	4,809.60	1,147.00	5,956.60	21.024.00	5,956.60
CONTINGENT Statutory Expenditures:	31,834.00	-	31,834.00	31,834.00	-
Contribution To:					
Social Security System (O.A.S.I.)	4,308.51	-	4,308.51	-	4,308.51
911 Emergency Dispatch - Police Other Expenses	1,594.00	_	1,594.00	_	1,594.00
Length of Service Award Program ("LOSAP")	4,600.00	-	4,600.00	-	4,600.00
CAPITAL IMPROVEMENT FUND: Acquisition of Equipment/Various Improvements	25,000.00	_	25,000.00		25,000.00
Acquisition of Equipment various improvements			25,000.00		23,000.00
Total General Appropriations §	982,449.12	\$ 523,989.30	\$ 1,506,438.42	\$ 612,513.11	\$ 893,925.31
2021 Appropriation Reserves			\$ 982,449.12		
Encumbrances Payable			523,989.30		
			\$ 1,506,438.42		
Cash Disbursements Transferred to Accounts Payable				\$ 586,521.24 25,991.87	
				\$ 612,513.11	

BOROUGH OF KEANSBURG COUNTY OF MONMOUTH, NEW JERSEY CURRENT FUND SCHEDULE OF ACCOUNTS PAYABLE

SCHEDULE OF ACCOUNTS PAYABLE FOR THE YEAR ENDED DECEMBER 31, 2022

Balance, December 31, 2021	\$ 192,984.28
Increased By:	
Cash Receipts - Employee Medical Contributions \$ 382,623.81	
Transferred From Appropriation Reserves25,991.87	
	 408,615.68
	601 7 00 06
D 1D	601,599.96
Decreased By:	
Cash Disbursements 381,608.67	
Cancelled 300.00	
	 381,908.67
Balance, December 31, 2022	\$ 219,691.29

BOROUGH OF KEANSBURG COUNTY OF MONMOUTH, NEW JERSEY CURRENT FUND

SCHEDULE OF ENCUMBRANCES PAYABLE FOR THE YEAR ENDED DECEMBER 31, 2022

Balance, December 31, 2021	\$ 523,989.30
Increased By:	
Transferred From Appropriation	581,026.39
	1,105,015.69
Decreased By:	
Transferred To Appropriation Reserves	523,989.30
Balance, December 31, 2022	\$ 581,026.39

EXHIBIT A-16

BOROUGH OF KEANSBURG COUNTY OF MONMOUTH, NEW JERSEY CURRENT FUND SCHEDULE OF PREPAID TAXES FOR THE YEAR ENDED DECEMBER 31, 2022

Balance, December 31, 2021	\$ 200,948.77
Increased By: Collection of 2022 Taxes	182,807.53
	383,756.30
Decreased By: Applied To 2021 Taxes	200,948.77
Balance, December 31, 2022	\$ 182,807.53

BOROUGH OF KEANSBURG COUNTY OF MONMOUTH, NEW JERSEY CURRENT FUND SCHEDULE OF PROPERTY TAX OVERPAYMENTS

CHEDULE OF PROPERTY TAX OVERPAYMENTS FOR THE YEAR ENDED DECEMBER 31, 2022

Balance, December 31, 2021	\$ -
Increased By: 2022 Tax Overpayments	31,877.93
Degraced Dru	31,877.93
Decreased By: Tax Overpayments Applied	18,345.03
Balance, December 31, 2022	\$ 13,532.90

BOROUGH OF KEANSBURG COUNTY OF MONMOUTH, NEW JERSEY CURRENT FUND

SCHEDULE OF LOCAL SCHOOL DISTRICT TAX PAYABLE FOR THE YEAR ENDED DECEMBER 31, 2022

Balance, December 31, 2021	\$ -
Increased By:	
Levy Calendar Year 2022	6,490,490.00
	6,490,490.00
Decreased By:	
Cash Disbursed	6,490,490.00
Balance, December 31, 2022	\$

BOROUGH OF KEANSBURG COUNTY OF MONMOUTH, NEW JERSEY CURRENT FUND

SCHEDULE OF COUNTY TAXES PAYABLE FOR THE YEAR ENDED DECEMBER 31, 2022

Balance, December 31, 2021		\$ 2,128.09
Increased By:		
2022 Tax Levy:		
County Tax	\$ 1,611,660.05	
County Library Tax	121,125.61	
County Open Space Fund Tax	208,821.76	
County Health Tax	33,207.15	
Due County for Added and		
Omitted Taxes	4,763.63	
		 1,979,578.20
Decreed Do		1,981,706.29
Decreased By:		1 001 707 20
Cash Disbursements		 1,981,706.29
Balance, December 31, 2022		\$

BOROUGH OF KEANSBURG COUNTY OF MONMOUTH, NEW JERSEY CURRENT FUND SCHEDULE OF OUTSIDE LIENS PAYABLE FOR THE YEAR ENDED DECEMBER 31, 2022

Balance, December 31, 2021	\$ -
Increased By: Cash Receipts	282,755.49
Decreased Day	282,755.49
Decreased By: Cash Disbursements	 270,098.65
Balance, December 31, 2022	\$ 12,656.84

EXHIBIT A-21

BOROUGH OF KEANSBURG COUNTY OF MONMOUTH, NEW JERSEY CURRENT FUND

SCHEDULE OF PAYROLL DEDUCTIONS PAYABLE FOR THE YEAR ENDED DECEMBER 31, 2022

Balance, December 31, 2021	\$ 151,558.49
Increased By: Cash Receipts	3,450,444.00
	3,602,002.49
Decreased By: Cash Disbursements	3,421,207.62
Balance, December 31, 2022	\$ 180,794.87

BOROUGH OF KEANSBURG COUNTY OF MONMOUTH, NEW JERSEY CURRENT FUND SCHEDULE OF DUE TO STATE FOR THE YEAR ENDED DECEMBER 31, 2022

	Balance December 31, 2021	Cash <u>Receipts</u>	<u>Decreased</u>	Balance December 31, 2022
Marriage Licenses	\$ 898.00	\$ 725.00	\$ 325.00	\$ 1,298.00
	\$ 898.00	\$ 725.00	\$ 325.00	\$ 1,298.00

BOROUGH OF KEANSBURG COUNTY OF MONMOUTH, NEW JERSEY CURRENT FUND

SCHEDULE OF VARIOUS RESERVES FOR THE YEAR ENDED DECEMBER 31, 2022

		Balance						Balance
	De	ecember 31,					D	ecember 31,
		<u>2021</u>	;	<u>Increased</u>	<u>I</u>	<u>Decreased</u>		<u>2022</u>
Revaluation	\$	9,614.75	\$	-	\$	9,614.75	\$	-
Tax Appeals		200,000.00		-		11,833.45		188,166.55
Municipal Relief Fund		-		95,232.00		-		95,232.00
Demolition Reimbursements		99,185.90				75,000.00		24,185.90
	\$	308,800.65	\$	95,232.00	\$	96,448.20	\$	307,584.45

BOROUGH OF KEANSBURG COUNTY OF MONMOUTH, NEW JERSEY GRANT FUND SCHEDULE OF GRANTS RECEIVABLE FOR THE YEAR ENDED DECEMBER 31, 2022

Balance December 31, $\frac{2022}{}$	<i>∽</i>	1	1	1	•	1	•	48,912.00	3,413.01	245.48	1,000,000.00	10,000.00	\$ 1.062.570.49
Transferred From Unappropriated	. €	720.00	19,939.32	3,991.90	894.46	2,587.01	400.00	•			•	1	\$ 28.532.69
Received	\$ 32,400.00		1	1	1	1	1		7,047.44	1	•	1	\$ 39,447.44
Budget Revenue <u>Realized</u>	\$ 32,400.00	720.00	19,939.32	3,991.90	894.46	2,587.01	400.00	•	10,460.45		1,000,000.00	1	\$ 1.071.393.14
Balance December 31, $\frac{2021}{}$	<u>↔</u>	•	•	•		•		48,912.00		245.48		10,000.00	\$ 59.157.48
	State Programs Safe and Secure Grant	Drunk Driving Enforcement	Clean Communities Grant	Recycling Tonnage Grant	State Parks Grant	Body Armor	Highway Safety Grant	Body Worn Camera Grant	Bulletproof Vest Partnership Grant	Click It or Ticket	NJDCA - Public Beach House Renovation	County Programs - Open Space	

EXHIBIT A-25

BOROUGH OF KEANSBURG COUNTY OF MONMOUTH, NEW JERSEY GRANT FUND

SCHEDULE OF ENCUMBRANCES PAYABLE FOR THE YEAR ENDED DECEMBER 31, 2022

Balance, December 31, 2021	\$ 29,830.30
Increased By:	
Transferred From Grants Appropriated	29,226.75
	59,057.05
Decreased By:	
Transferred To Grants Appropriated	29,830.30
Balance, December 31, 2022	\$ 29,226.75

This page intentionally left blank

TRUST FUND

This page intentionally left blank

BOROUGH OF KEANSBURG COUNTY OF MONMOUTH, NEW JERSEY TRUST FUND SCHEDULE OF CASH

FOR THE YEAR ENDED DECEMBER 31, 2022

	Animal Control <u>Fund</u>	Other Trust Funds
Balance, December 31, 2021	\$ 3,464.35	\$ 2,037,261.65
Increased By Receipts:		
Due To State of New Jersey	360.60	-
Dog License Fees	1,659.71	-
Adjustment to Change Fund	25.00	-
Various Reserves		1,281,417.41
	2,045.31	1,281,417.41
	5,509.66	3,318,679.06
Decreased By Disbursements: N.J. State Department of Health	360.60	-
Due to Grant Fund	-	900,000.00
Due to General Capital Fund	-	175,000.00
Various Reserves	-	1,328,542.32
	360.60	2,403,542.32
Balance, December 31, 2022	\$ 5,149.06	\$ 915,136.74

BOROUGH OF KEANSBURG COUNTY OF MONMOUTH, NEW JERSEY ANIMAL CONTROL TRUST FUND SCHEDULE OF DUE TO STATE OF NEW JERSEY FOR THE YEAR ENDED DECEMBER 31, 2022

Balance, December 31, 2021	\$ -
Increased By: State Registration Fees	360.60
Decreased By:	360.60
Disbursed To State	360.60
Balance, December 31, 2022	\$ -

BOROUGH OF KEANSBURG COUNTY OF MONMOUTH, NEW JERSEY ANIMAL CONTROL TRUST FUND SCHEDULE OF RESERVE FOR ANIMAL CONTROL FUND EXPENDITURES FOR THE YEAR ENDED DECEMBER 31, 2022

Balance, December 31, 2021			\$ 3,514.35
Increased By:			
License Fees Collected	\$	1,945.00	
Interest	•	75.31	
			2,020.31
			5,534.66
Decreased By:			
Statutory Excess Reserve to Current Fund		2,090.86	
Expenditures Per R.S. 4:19-15.11		360.60	
			 2,451.46
Balance, December 31, 2022			\$ 3,083.20

License Fees Collected

2021 2020	\$ 1,688.80 1,394.40
	\$ 3,083.20

BOROUGH OF KEANSBURG COUNTY OF MONMOUTH, NEW JERSEY TRUST - OTHER FUND SCHEDULE OF RESERVE FOR VARIOUS TRUST FUNDS FOR THE YEAR ENDED DECEMBER 31, 2022

	Balance			Balance		
	December 31,			December 31,		
	<u>2021</u>	Receipts	<u>Disbursements</u>	<u>2022</u>		
Tax Sale Premiums	\$ 573,800.00	\$ 462,000.00	\$ 360,900.00	\$ 674,900.00		
Omni Lease Deposit	265,324.71	70,689.39	2,129.98	333,884.12		
Recycling	14,538.85	14,015.36	16,671.20	11,883.01		
Recreation Activities and Programs	42,644.16	29,272.00	38,854.96	33,061.20		
Library & Art Camp Fees	8,906.85	1,049.00	575.00	9,380.85		
Tree Beautification	435.70	-	-	435.70		
Public Defender Fees	-	4,280.00	4,280.00	-		
Accumulated Absences	137,495.52	-	-	137,495.52		
Parking Offenses Adjudication Act	32,505.70	4,288.00	1,315.00	35,478.70		
Off Duty Police	42,480.31	299,765.62	316,271.60	25,974.33		
Forfeiture Funds	3,590.51	-	-	3,590.51		
Law Enforcement Trust	4,190.47	14,082.75	13,162.00	5,111.22		
Unemployment Compensation						
Insurance	39,518.63	568.20	8,911.49	31,175.34		
Escrow Deposits	362,963.04	392,188.62	380,548.92	374,602.74		
Performance Bonds/Engineering						
Fees	21,037.21	-	-	21,037.21		
Reserve for:						
Interest	6.48	141.85	-	148.33		
Redevelopment	14,391.97	-	-	14,391.97		
Storm Recovery	189,031.11	256,560.33	331,429.87	114,161.57		
Fire Safety	9,436.24	-	-	9,436.24		
Hurricane Sandy Relief	7,480.48			7,480.48		
	\$ 1,769,777.94	\$1,548,901.12	\$ 1,475,050.02	\$ 1,843,629.04		
	Cash Receipts/Disbursements Encumbrances	1,281,417.41 267,483.71	1,328,542.32 146,507.70			
		\$1,548,901.12	\$ 1,475,050.02			

BOROUGH OF KEANSBURG COUNTY OF MONMOUTH, NEW JERSEY LENGTH OF SERVICE AWARDS PROGRAM FUND ("LOSAP") SCHEDULE OF RESERVE FOR FUNDS HELD BY TRUSTEE FOR THE YEAR ENDED DECEMBER 31, 2022

Balance, December 31, 2021		\$	562,104.27
Increased By: Borough Contributions			49,977.52
			612,081.79
Decreased By:			
Withdrawals	\$ 62,644.61		
Loss on Investments	36,211.06		
Accounting Charges	1,300.00		
		_	100,155.67
Balance, December 31, 2022		\$	511,926.12

BOROUGH OF KEANSBURG COUNTY OF MONMOUTH, NEW JERSEY LENGTH OF SERVICE AWARDS PROGRAM FUND ("LOSAP") SCHEDULE OF INVESTMENTS FOR THE YEAR ENDED DECEMBER 31, 2022

Balance, December 31, 2021		\$ 562,104.27
Increased By:		
Borough Contributions		49,977.52
		612,081.79
Decreased By:		
Withdrawals	\$ 62,644.61	
Loss on Investments	36,211.06	
Accounting Charges	1,300.00	
		100,155.67
Balance, December 31, 2022		\$ 511,926.12

GENERAL CAPITAL FUND

This page intentionally left blank

BOROUGH OF KEANSBURG COUNTY OF MONMOUTH, NEW JERSEY GENERAL CAPITAL FUND SCHEDULE OF CASH AND INVESTMENTS - TREASURER FOR THE YEAR ENDED DECEMBER 31, 2022

Balance, December 31, 2021		\$ 199,772.04
Increased By:		
Grants Receivable	\$ 282,801.60	
Bond Anticipation Notes	517,731.00	
Interfunds Advanced	925,000.00	
Capital Improvement Fund	25,000.00	
•		1,750,532.60
		1,950,304.64
Decreased By:		
Bond Anticipation Notes	517,731.00	
Improvement Authorizations	1,406,463.32	
		1,924,194.32
Balance, December 31, 2022		\$ 26,110.32

BOROUGH OF KEANSBURG COUNTY OF MONMOUTH, NEW JERSEY GENERAL CAPITAL FUND E OF ANALYSIS OF GENERAL CAPITAL FUN

SCHEDULE OF ANALYSIS OF GENERAL CAPITAL FUND CASH FOR THE YEAR ENDED DECEMBER 31, 2022

		Balance December 31, 2022
Capital Improvement Fur State, Federal, Local Gra Due to Water and Sewer Due to Trust Fund Reserve for:	nts Receivable	\$ 219,708.96 (747,907.59) 750,000.00 175,000.00
Encumbrances Sewer Project - Boardy Payment of Debt Servi Capital Repairs - Pump FEMA Proceeds Reserve for Receivable	ice	736,673.92 50,000.00 46,250.00 150,000.00 326,748.68 85,000.00
Fund Balance		59,939.57
Ordinance Number	Improvement Description	
1062/1253/1371 1145 1184 1210/1272 1320 1322 1324 1325 1352/1426 1394 1448 1467 1494 1510 1522	RCA Holmdel Mt. Laurel Housing Removal of Underground Storage Tank Reconstruction of Twilight Avenue Improvements - St. John's Park Improvements to Carr Avenue Improvements to Center, Raritan and Seabreeze Demolition of Buildings Construction of Library and Recreation Fields St. John's Park Improvements to Police Station Acquisition Fire Truck/Energy Efficient Devices Improvements to Storm Water System Improvements to Parks and Playgrounds Improvements to Main St. Business Area	\$ 49,715.08 (18,632.33) (1,567.44) (143,961.00) 326.78 193.49 1,105.00 32,605.76 80,740.60 854.50 2,009.00 655.61 100.00 5,768.85
1522 1523 1524 1525 1526 1549	Terrace Place Vacinity Road Improvements Sinkhole Improvements Various Road Improvement Park Improvements Bulkhead Creek Rd/Laurel Outfall Extension - Beachway	31,868.19 8,770.75 37.08 0.09 3,309.32 16,761.61
1550 1553/1574/1584 1547 1568 1594	Raritan Avenue Drainage New Police Facility Acquisition of Property Acquisition of Property Road Improvements - Leola Ave & Highlands Blvd	364.81 47,724.31 1,981.57 10,296.20 (130,102.98)
1617 1640 1654 1665 1673	Improvements - Twilight & Beacon Roads Improvements to Highlands Blvd Improvements to Seabreeze Way and Oakwood Place Reconstruction of Baywalk West Maple Ave. Roadway Improvements, Seeley Ave. Drainage	2,324.66 (128,000.00) (175,446.86) (289,325.48)
1684 1698	Improvements, Raritan Ave. Stormwater Pump Station Upgrades Road Improvement Program Various Capital Equipment	(74,956.69) (1,170,635.33) 9,811.63 \$ 26,110.32

BOROUGH OF KEANSBURG COUNTY OF MONMOUTH, NEW JERSEY GENERAL CAPITAL FUND

SCHEDULE OF DEFERRED CHARGES TO FUTURE TAXATION - FUNDED FOR THE YEAR ENDED DECEMBER 31, 2022

Balance, December 31, 2021		\$	9,846,100.14
Decreased By:			
Serial Bonds Paid	\$ 955,000.00		
M.C.I.A. Leases Paid	141,000.00		
Green Trust Loan Paid	7,069.60		
			1,103,069.60
Balance, December 31, 2022		\$	8,743,030.54
		<u>Ana</u>	alysis of Balance
Funded Funded - Leases		\$	7,887,030.54 856,000.00
		\$	8,743,030.54

BOROUGH OF KEANSBURG
COUNTY OF MONMOUTH, NEW JERSEY
GENERAL CAPITAL FUND
SCHEDULE OF DEFFERRED CHARGES TO FUTURE TAXATION - UNFUNDED
FOR THE YEAR ENDED DECEMBER 31, 2022

										Anal	Analysis of Balance		
			Balance				Balance		Bond			1	Unexpended
Ordinance		Ď	December 31,	Current Year	Payments of	De	December 31,	A	Anticipation			П	Improvement
Number	Improvement Description		2021	Authorizations	BAN's		<u>2022</u>		Notes		Expenditures	Ā	Authorizations
1145	Removal of Underground Storage Tanks	↔	25,000.00	· · · · · · · · · · · · · · · · · · ·	· •	€	25,000.00	€		€	18,632.33	\$	6,367.67
1184	Reconstruction of Twilight Ave.		10,760.00	•	•		10,760.00		,		1,567.44		9,192.56
1210/1272	Improvements - St. John's Park		143,961.00				143,961.00		,		143,961.00		•
1553/1574/1584	New Police Facility		1.00				1.00		,		1.00		•
1594	Road Improvements - Leola Ave & Highland Blvd		140,000.00	•	•		140,000.00		,		130,102.98		9,897.02
1617	Improvements - Twilight & Beacon Roads		567,731.00	•	50,000.00		517,731.00		517,731.00		,		•
1640	Improvements - Highlands Blvd.		128,000.00	•	•		128,000.00		,		128,000.00		•
1654	Improvements to Seabreeze Way and Oakwood Place		237,500.00		•		237,500.00		,		175,446.86		62,053.14
1665	Reconstruction of Baywalk West		291,500.00		•		291,500.00		,		289,325.48		2,174.52
1673	Maple Ave. Roadway Improvements, Seeley Ave. Drainage												
	Improvements, Raritan Ave. Stormwater Pump												
	Station Upgrades		396,825.00				396,825.00		,		74,956.69		321,868.31
1684	Road Improvement Program		,	1,180,280.00	•		1,180,280.00				1,170,635.33		9,644.67
		∻	1,941,278.00	\$ 1,180,280.00	\$ 50,000.00	÷	3,071,558.00	€	517,731.00	∻	2,132,629.11	9	421,197.89

421,197.89

BOROUGH OF KEANSBURG COUNTY OF MONMOUTH, NEW JERSEY GENERAL CAPITAL FUND

SCHEDULE OF STATE, FEDERAL, AND LOCAL GRANTS RECEIVABLE FOR THE YEAR ENDED DECEMBER 31, 2022

Balance, December 31, 2021			\$ 795,856.19
Increased By: Grant Awards Cancelled Excess Funding Received - Ord #1477		\$ 232,600.00 2,253.00	
			 234,853.00
			1,030,709.19
Decreased By: Cash Receipts			282,801.60
Balance, December 31, 2022			\$ 747,907.59
Analysis of Balance	Ordinance <u>Number</u>		
D.O.T. Grant:			
Waterfront Bicycle & Pedestrian Corridor	1346		\$ 53,359.87
Maple Ave. Roadway Improvements	1673		89,719.70
Road Improvement Program	1684		232,600.00
CDBG - Road Improvements:			
Improvements to Highlands Blvd	1640		23,398.40
Improvements to Seabreeze Way and Oakwood Place	1654		50,000.00
CDBG - Improvement Main St. Businesses	1477		125,075.10
Monmouth County:			
CDBG Improvements - Twilight & Eacon Roads	1617		4,754.52
Property Acquisition	1568		19,000.00
Due from Developer - Raritan Ave. Stormwater Pump			
Station Upgrades	1673		 150,000.00
			\$ 747,907.59

BOROUGH OF KEANSBURG COUNTY OF MONMOUTH, NEW JERSEY GENERAL CAPITAL FUND SCHEDULE OF ENCUMBRANCES PAYABLE FOR THE YEAR ENDED DECEMBER 31, 2022

Balance, December 31, 2021	\$ 206,891.08
Increased By:	
Transferred From Improvement	
Authorizations	736,673.92
	943,565.00
Decreased By:	
Transferred To Improvement	
Authorizations	206,891.08
Balance, December 31, 2022	\$ 736,673.92

BOROUGH OF KEANSBURG
COUNTY OF MONMOUTH, NEW JERSEY
GENERAL CAPITAL FUND
SCHEDULE OF SERIAL BONDS PAYABLE
FOR THE YEAR ENDED DECEMBER 31, 2022

Balance December 31.	2022	\$ 460,000.00	270,000.00	7,115,000.00	\$ 7,845,000.00
	Decreased	\$ 430,000.00	145,000.00	380,000.00	\$ 955,000.00
Balance December 31.	2021	\$ 890,000.00	415,000.00	7,495,000.00	\$ 8,800,000.00
Interest	Rate	5.00%	2.375% 2.375%	5.00% 5.00% 5.00% 5.00% 5.00% 5.00% 6.00% 4.00% 4.00% 4.00% 4.00% 4.00%	
Outstanding December 31, 2022	Amount	\$ 460,000.00	140,000.00 130,000.00	395,000.00 420,000.00 420,000.00 420,000.00 420,000.00 420,000.00 420,000.00 420,000.00 420,000.00 420,000.00 420,000.00	
Out	Date	12/01/23	12/01/23* 12/01/24*	12/01/23 12/01/24 12/01/25 12/01/26 12/01/29 12/01/31 12/01/31 12/01/34 12/01/35 12/01/36 12/01/37 12/01/38	
	Original Issue	\$ 2,035,000.00	1,690,000.00	8,065,000.00	
Date of	Issue	03/02/16	11/08/12	12/03/19	
	Purpose	Refunding Bonds	Refunding Bonds	MCIA Pooled Loan Series 2019B	,

*Term Bonds

BOROUGH OF KEANSBURG COUNTY OF MONMOUTH, NEW JERSEY GENERAL CAPITAL FUND SCHEDULE OF BOND ANTICIPATION NOTES FOR THE YEAR ENDED DECEMBER 31, 2022

Balance December 31,	2022	\$ 517,731.00	\$ 517,731.00
	Decrease	\$ 567,731.00	\$ 567,731.00
	Increase	\$ 517,731.00	\$ 517,731.00
Balance December 31,	2021	\$ 567,731.00	\$ 567,731.00
Interest	Rate	1.19%	
Date of	Maturity	6/3/2023	
Date of	Issue	6/3/2022	
Date of Issue of Original	Note	6/19/2019	
	Improvement Description	Roadway Drainage	
Ordinance	Number	1617	

BOROUGH OF KEANSBURG COUNTY OF MONMOUTH, NEW JERSEY

GENERAL CAPITAL FUND
SCHEDULE OF MCIA EQUIPMENT LEASE PURCHASE OBLIGATIONS PAYABLE
FOR THE YEAR ENDED DECEMBER 31, 2022

Balance December 31,	2022	856,000.00							\$ 856,000.00
		⇔							8
	Decreased	\$ 141,000.00							\$ 141,000.00
Balance December 31,	2021	\$ 997,000.00							\$ 997,000.00
Interest	Rate	2.00%	2.00%	5.00%	5.00%	5.00%	5.00%	5.00%	
Outstanding December 31, 2022	Amount	\$ 148,000.00	154,000.00	100,000.00	105,000.00	111,000.00	116,000.00	122,000.00	
Outs Decemb	<u>Date</u>	10/01/23	10/01/24	10/01/25	10/01/26	10/01/27	10/01/28	10/01/29	
	Original Issue	\$ 1,249,000.00							
	Purpose	MCIA 2019							

BOROUGH OF KEANSBURG COUNTY OF MONMOUTH, NEW JERSEY GENERAL CAPITAL FUND

SCHEDULE OF GENERAL CAPITAL LOAN PAYABLE - GREEN ACRES LOAN FOR THE YEAR ENDED DECEMBER 31, 2022

Balance, December 31, 2021	\$ 49,100.14	
Decreased By:		
Paid By Current Fund	7,069.60	
Balance, December 31, 2022	\$ 42,030.54	

BOROUCH OF KEANSBURG
COUNTY OF MONMOUTH, NEW JERSEY
GENERAL CAPITAL FUND
SCHEDULE OF IMPROVEMENT AUTHORIZATIONS
FOR THE YEAR ENDED DECEMBER 31, 2022

				Bala	Balance		Transferred		Transferred	Balance	9
Ordinance		Ordi	Ordinance	December 31, 2021	31, 2021	2022	Encumbrances		Encumbrances	December 31, 2022	31, 2022
Number	Improvement Description	Date	Amount	Funded	Unfunded	Authorizations	Payable	Expended	Payable	Funded	Unfunded
1371	RCA Holmdel Mt. Laurel Housing	03/09/05	\$ 169,788.79	\$ 49,715.08	· · · · · · · · · · · · · · · · · · ·		· ·	· ·	· ·	\$ 49,715.08	
1145	Removal of Underground Storage Tank	08/31/93	75,000.00		6,367.67						6,367.67
1184	Reconstruction of Twilight Avenue	06/20/95	560,000.00		9,192.56						9,192.56
1320	Improvements to Carr Avenue	01/22/02	410,000.00	326.78			11,000.00		11,000.00	326.78	
1322	Improvements to Center, Raritan and Seabreeze	02/12/02	750,000.00	193.49			7,000.00		7,000.00	193.49	
1324	Demolition of Buildings	06/06/02	68,250.00	1,105.00						1,105.00	
1325	Construction of Library and Recreation Fields	06/06/02	1,800,000.00	32,605.76			•	•		32,605.76	
1352/1426	St. John's Park	11/13/03	201,106.00	80,740.60			•	•		80,740.60	
1394	Improvements to Police Station	09/28/05	75,000.00	854.50						854.50	
1432	Reconstruction & Improvements to Highland Blvd.	SFY 2008	310,000.00				33,530.91		33,530.91		
1448	Acquisition Fire Truck/Energy Efficient Devices	SFY 2008	625,000.00	2,009.00						2,009.00	
1467	Improvements to Storm Water System	SFY 2009	585,000.00	655.61						655.61	
1484	Improvements Highland Blvd./Center Ave.	TY 2009	425,000.00				32,955.80		32,955.80		
1494	Improvements to Parks and Playgrounds	03/24/10	190,000.00	100.00						100.00	
1510	Improvements to Main St. Business Area	08/24/11	410,000.00	5,768.85						5,768.85	
1522	Terrace Place Vicinity Road Improvements	06/13/12	640,000.00	31,868.19			•	•		31,868.19	
1523	Sinkhole Improvements	07/25/12	90,000.00	8,770.75			•	•		8,770.75	
1524	Various Road Improvement	07/25/12	1,800,000.00	37.08			•	•		37.08	
1525	Park Improvements	07/25/12	200,000.00	0.09			•	•		0.09	
1526	Bulkhead Creek Rd/Laurel	08/22/12	690,000.00	3,309.32			•	•		3,309.32	
1549	Outfall Extension - Beachway	03/26/14	440,000.00	16,761.61						16,761.61	
1550	Raritan Avenue Drainage	04/23/14	560,000.00	364.81						364.81	
1553/1574/1584	New Police Facility	06/25/14	6,947,474.00	47,725.31			9,195.31	•	9,195.31	47,725.31	
1547	Acquisition of Property	02/26/14	347,000.00	1,981.57						1,981.57	
1568	Acquisition of Property	09/23/15	70,000.00	10,296.20						10,296.20	
1586	Various Capital Improvements	12/14/16	500,000.00	1,690.75			10,000.00	11,690.75			
1594	Improvements to Leola/Highlands Blvd.	05/17/17	628,000.00		9,897.02		1,492.69		1,492.69		9,897.02
1617	Roadway/Drainage Improv/Twilight	08/15/18	972,276.00		2,324.66		52.59		52.59		2,324.66
1631	Various Capital Improvements	02/20/19	400,000.00	118.25			56,019.44	15,310.25	40,827.44		
1654	Improvements to Seabreeze Way and Oakwood Place	05/20/20	437,500.00		62,053.14						62,053.14
1665	Reconstruction of Baywalk West	10/21/20	295,000.00		22,174.52				20,000.00		2,174.52
1673	Maple Ave. Roadway Improvements, Seeley Ave. Drainage										
	Improvements, Raritan Ave. Stormwater Pump										
	Station Upgrades	07/01/21	999,800.00		380,761.77		45,644.34	92,654.75	11,883.05		321,868.31
1684	Road Improvement Program	01/26/22	1,475,000.00	•		1,475,000.00		1,274,399.47	190,955.86		9,644.67
1698	Various Capital Equipment	10/19/22	400,000.00			400,000.00		12,408.10	377,780.27	9,811.63	

423,522.55

\$ 305,001.23

\$ 736,673.92

\$ 1,406,463.32

206,891.08

\$ 1,875,000.00

\$ 296,998.60 \$ 492,771.34

\$ 262,120.00 1,180,280.00 200,000.00 232,600.00

Capital Improvement Fund Bond & Notes Authorized But Not Issued Capital Fund Balance NJDOT Grant \$ 1,875,000.00

BOROUGH OF KEANSBURG COUNTY OF MONMOUTH, NEW JERSEY GENERAL CAPITAL FUND SCHEDULE OF MISCELLANEOUS RESERVES FOR THE YEAR ENDED DECEMBER 31, 2022

	Balance December 31			Č	Balance December 31
	$\frac{2021}{}$	Increased	Decreased	Í	<u>2022</u>
Reserve for:					
Capital Improvement Fund	\$ 456,828.96	\$ 25,000.00	\$ 262,120.00	∽	219,708.96
Sewer Project - Boardwalk Restoration	50,000.00	ı	•		50,000.00
Payment of Debt Service	46,250.00	•	•		46,250.00
Capital Repairs - Pump Station/Stormwater	150,000.00	ı	•		150,000.00
FEMA Proceeds	326,748.68	1	1		326,748.68
	\$ 1,029,827.64	\$ 25,000.00	\$ 262,120.00	↔	792,707.64

BOROUGH OF KEANSBURG COUNTY OF MONMOUTH, NEW JERSEY GENERAL CAPITAL FUND SCHEDULE OF BONDS AND NOTES AUTHORIZED BUT NOT ISSUED FOR THE YEAR ENDED DECEMBER 31, 2022

Balance	December 31,	$\frac{2022}{}$	\$ 25,000.00	10,760.00	143,961.00	1.00	140,000.00	128,000.00	237,500.00	291,500.00		396,825.00	1,180,280.00	\$ 2,553,827.00
	Improvement	Authorizations		•	1	1	•	•	1	1		1	1,180,280.00	\$ 1,180,280.00
Balance	December 31,	$\frac{2021}{}$	\$ 25,000.00	10,760.00	143,961.00	1.00	140,000.00	128,000.00	237,500.00	291,500.00		396,825.00	1	\$ 1,373,547.00
		Improvement Description	Removal of Underground Storage Tank	Reconstruction of Twilight Avenue	Improvements - St. John's Park	New Police Facility	Improvements - Leola/Highland Blvd.	Improvements - Highlands Blvd.	Improvements to Seabreeze Way and Oakwood Place	Reconstruction of Baywalk West	Maple Ave. Roadway Construction, Seeley Ave. Drainage Improvements, and Raritan Ave. Stormwater Pump	Station Upgrade	Road Improvement Program	
	Ordinance	Number	1145	1184	1210	1553/1574	1594	1640	1654	1665	1673		1684	

This page intentionally left blank

WATER AND SEWER UTILITY FUND

This page intentionally left blank

BOROUGH OF KEANSBURG COUNTY OF MONMOUTH, NEW JERSEY WATER AND SEWER UTILITY FUND SCHEDULE OF CASH AND INVESTMENTS - TREASURER FOR THE YEAR ENDED DECEMBER 31, 2022

	Operating	Cap	Capital
Balance, December 31, 2021	\$ 2,379,734.25		\$ 1,077,912.74
Increased By Receipts: Consumer Accounts Receivable Interest on Sewer Rents Interest on Investments Non-Budget Revenue Rent Overpayments Prepaid Rents Grants Received - American Rescue Plan 2% Revenues Collected from Operating Fund	\$ 4,436,782.82 71,751.86 23,500.66 543.55 12,877.71 3,512.10	\$ - - 1,008,167.52 90,848.22	100001
	07:007,010,1	1	+1.010,000,1
Decreased By Disbursements: 2022 Budget Appropriations 2021 Appropriation Reserves Accounts Payable Improvement Authorizations Interfunds Advanced	6,928,702.95 3,703,052.45 176,348.39 5,000.00 - 3,884,400.84	1,297,457.86	2,176,928.48
Balance, December 31, 2022	\$ 3,044,302.11	ı	\$ 129,470.62

BOROUGH OF KEANSBURG COUNTY OF MONMOUTH, NEW JERSEY WATER AND SEWER UTILITY CAPITAL FUND SCHEDULE OF ANALYSIS OF WATER AND SEWER UTILITY CAPITAL CASH FOR THE YEAR ENDED DECEMBER 31, 2022

		Balance		
		D	December 31,	
			<u>2022</u>	
Excess Financing		\$	15,000.00	
Capital Improvemen	t Fund		88,500.00	
Encumbrances Payal			637,198.55	
Fund Balance			35,881.84	
Reserve for Debt Ser	rvice		97,671.40	
Due from Water and Sewer Operating			(750,000.00)	
0. 11				
Ordinance				
<u>Number</u>	Improvement Authorizations			
1441/1466	Design Desalination System Water Plant		8,897.00	
1513	Design Desalination System Water Plant		6,237.91	
1565	Various Water/Sewer Improvements		10,360.77	
1636	Various Water/Sewer Improvements		9,723.15	
1683	Rehabiliation of Water Storage Tank		(30,000.00)	
		\$	129,470.62	

EXHIBIT D-7

BOROUGH OF KEANSBURG COUNTY OF MONMOUTH, NEW JERSEY WATER AND SEWER UTILITY OPERATING FUND SCHEDULE OF CHANGE FUNDS FOR THE YEAR ENDED DECEMBER 31, 2022

Balance, December 31, 2021	\$ 250.00
Decreased By: Adjustment to Change Fund	100.00
Adjustment to Change Fund	100.00
Balance, December 31, 2022	\$ 150.00

BOROUGH OF KEANSBURG COUNTY OF MONMOUTH, NEW JERSEY WATER AND SEWER UTILITY OPERATING FUND SCHEDULE OF CONSUMER ACCOUNTS RECEIVABLE FOR THE YEAR ENDED DECEMBER 31, 2022

Balance, December 31, 2021		\$ 267,183.74
Increased By:		
Rents Levied		 4,376,814.59
		4,643,998.33
Decreased By:		
Collections \$	4,436,782.82	
Prepaid Applied	1,902.00	
Overpayments Applied	10,666.25	
_		 4,449,351.07
Balance, December 31, 2022		\$ 194,647.26

BOROUGH OF KEANSBURG COUNTY OF MONMOUTH, NEW JERSEY WATER AND SEWER UTILITY OPERATING FUND SCHEDULE OF DEPOSIT WITH BAYSHORE REGIONAL SEWERAGE AUTHORITY FOR THE YEAR ENDED DECEMBER 31, 2022

Balance, December 31, 2021	\$ 268,094.19
Increased By: Rent Adjustments	614.08
Rent Adjustments	 014.08

BOROUGH OF KEANSBURG COUNTY OF MONMOUTH, NEW JERSEY WATER AND SEWER UTILITY CAPITAL FUND SCHEDULE OF FIXED CAPITAL FOR THE YEAR ENDED DECEMBER 31, 2022

Account	Balance December 31, 2022 & 2021	
Acquired from KMUA:		
Phase I Construction		5,443,148.00
Phase II Construction		404,547.00
Phase III Construction		9,801,025.00
Phase IV Construction		6,653,481.00
Additional Construction		106,787.00
Office Renovations		28,369.00
Equipment		102,237.00
Engineering and Inspection		145,020.83
Vehicles		67,190.00
Office Annex		211,219.00
Pump		13,590.00
95 Construction		1,097,337.00
Improvements to Well #3		148,000.00
Improvements to Well #5		100,000.00
Equipment		3,660.00
	\$	24,325,610.83

BOROUGH OF KEANSBURG COUNTY OF MONMOUTH, NEW JERSEY WATER AND SEWER UTILITY CAPITAL FUND SCHEDULE OF FIXED CAPITAL AUTHORIZED AND UNCOMPLETED FOR THE YEAR ENDED DECEMBER 31, 2022

Ordinance <u>Number</u>	Improvement Description	Balance December 31, 2021	2022 Authorizations	<u>Adjustment</u>	Balance December 31, 2022
1441/1466/	Design Desalination System				
1493	Water Plant	\$ 3,125,000.00	\$ -	\$ -	\$ 3,125,000.00
1513	Desalinization System Water Plant	400,000.00	-	-	400,000.00
1565	Various Water/Sewer Improvements	1,200,000.00	-	-	1,200,000.00
1604	Design & Replace Well #5	895,000.00	-	-	895,000.00
1636	Various Water/Sewer Improvements	641,250.00	-	33,750.00	675,000.00
1683	Rehabiliation of Water Storage Tank		2,700,000.00		2,700,000.00
		\$ 6,261,250.00	\$ 2,700,000.00	\$ 33,750.00	\$ 8,995,000.00

BOROUGH OF KEANSBURG
COUNTY OF MONMOUTH, NEW JERSEY
WATER AND SEWER UTILITY OPERATING FUND
SCHEDULE OF 2021 APPROPRIATION RESERVES
FOR THE YEAR ENDED DECEMBER 31, 2022

Lapsed	\$ 22,497.86 667,030.90	689,528.76	602.81	602.81	\$ 690,131.57		
Paid or <u>Charged</u>	\$ 21,326.84	184,020.48		1	\$ 184,020.48	\$ 176,348.39 7,672.09	\$ 184,020.48
Balance After <u>Modifications</u>	\$ 43,824.70 829,724.54	873,549.24	602.81	602.81	\$ 874,152.05		
Encumbrances	\$ - 117,731.13	117,731.13	•	,	\$ 117,731.13		
Balance December 31, $\frac{2021}{}$	\$ 43,824.70 711,993.41	755,818.11	602.81	602.81	\$ 756,420.92		
	Operating: Salaries and Wages Other Expenses	Total Operating	Statutory Expenditures: Social Security System (O.A.S.I.)	Total Statutory Expenditures	Total Sewer Utility Fund Appropriations	Cash Accounts Payable	

BOROUGH OF KEANSBURG COUNTY OF MONMOUTH, NEW JERSEY WATER AND SEWER UTILITY OPERATING FUND SCHEDULE OF PREPAID RENTS FOR THE YEAR ENDED DECEMBER 31, 2022

Balance, December 31, 2021	\$ 1,902.00
Increased By: Cash Receipts	 3,512.10
	5,414.10
Decreased By: Applied to Current Year Rents	 1,902.00
Balance, December 31, 2022	\$ 3,512.10

EXHIBIT D-14

BOROUGH OF KEANSBURG COUNTY OF MONMOUTH, NEW JERSEY WATER AND SEWER UTILITY OPERATING FUND SCHEDULE OF ENCUMBRANCES PAYABLE FOR THE YEAR ENDED DECEMBER 31, 2022

Balance, December 31, 2021	\$ 117,731.13
Increased By:	
Appropriations	418,688.74
D. ID.	536,419.87
Decreased By:	
Transferred to Appropriation Reserves	 117,731.13
Balance, December 31, 2022	\$ 418,688.74

BOROUGH OF KEANSBURG COUNTY OF MONMOUTH, NEW JERSEY WATER AND SEWER UTILITY OPERATING FUND SCHEDULE OF WATER AND SEWER RENTS OVERPAYMENTS FOR THE YEAR ENDED DECEMBER 31, 2022

Balance, December 31, 2021	\$ 1	10,666.25
Increased By:		
Overpayments Created	1	12,877.71
	2	23,543.96
Decreased By:		
Overpayments Applied	1	10,666.25
Balance, December 31, 2022	\$ 1	12,877.71

BOROUGH OF KEANSBURG COUNTY OF MONMOUTH, NEW JERSEY WATER AND SEWER UTILITY OPERATING FUND SCHEDULE OF DUE FROM WATER AND SEWER UTILITY CAPITAL FUND FOR THE YEAR ENDED DECEMBER 31, 2022

Balance, December 31, 2021		\$ -
Increased By:		
Interest	\$ 2,061.82	
2% Revenue Collected	90,848.22	
		 92,910.04
		92,910.04
Decreased By:		
Due to Water/Sewer Operating Fund		92,910.04
Balance, December 31, 2022		\$ _

BOROUGH OF KEANSBURG COUNTY OF MONMOUTH, NEW JERSEY WATER AND SEWER UTILITY OPERATING FUND SCHEDULE OF ACCRUED INTEREST ON BONDS, NOTES AND LOANS FOR THE YEAR ENDED DECEMBER 31, 2022

Balance, Dece	mber 31, 2021					\$ 15,925.01
	Budget Appropriations 1 Bonds, Loans and No	tes				 142,542.98
Decreased By: Cash Disbur Accrued Into					\$ 141,302.50 2,261.33	 143,563.83
Balance, Dece	mber 31, 2022					\$ 14,904.16
Analysis of Ba	lance - December 31, 2	2022				
	Outstanding December 31, 2022	Interest Rate	<u>From</u>	<u>To</u>	<u>Period</u>	Amount
N.J.E.I.T. Loan	n: \$ 295,000.00	5.00%	08/01/22	12/31/22	5 months	\$ 4,833.33
Serial Bonds:	\$ 20,000.00	5.00%	12/01/22	12/31/22	30 days	83.33
MCIA Pooled	<u>Loan:</u> \$ 2,635,000.00	5.00%	12/01/22	12/31/22	30 Days	 9,987.49
						\$ 14,904.16

BOROUGH OF KEANSBURG COUNTY OF MONMOUTH, NEW JERSEY WATER AND SEWER UTILITY CAPITAL FUND SCHEDULE OF SERIAL BONDS FOR THE YEAR ENDED DECEMBER 31, 2022

Balance December 31,	2022	20,000.00	2,635,000.00																2,655,000.00
	Decreased	20,000.00	85,000.00																105,000.00 \$
		↔																	∞
Balance December 31,	2021	40,000.00	2,720,000.00																\$ 2,760,000.00
		\$																I	⊗
Interest	Rate	5.00%	5.00%	5.00%	5.00%	5.00%	5.00%	5.00%	5.00%	5.00%	5.00%	4.00%	4.00%	4.00%	4.00%	4.00%	4.00%	4.00%	
Outstanding December 31, 2022	Amount	20,000.00	90,000.00	130,000.00	135,000.00	145,000.00	150,000.00	160,000.00	170,000.00	170,000.00	170,000.00	170,000.00	170,000.00	170,000.00	170,000.00	170,000.00	170,000.00	170,000.00	
Outstanding cember 31, 20		↔																	
Dec	Date	12/01/23	12/01/23	12/01/25	12/01/26	12/01/27	12/01/28	12/01/29	12/01/30	12/01/31	12/01/32	12/01/33	12/01/34	12/01/35	12/01/36	12/01/37	12/01/38	12/01/39	
	Original Issue	\$ 95,000.00	2,890,000.00																
Date of	Issue	03/02/16	12/03/19																
	Purpose	2016 Refunding of General Obligation Bonds Series 2008	MCIA Pooled Loan Series 2019 B																

BOROUGH OF KEANSBURG COUNTY OF MONMOUTH, NEW JERSEY WATER AND SEWER UTILITY CAPITAL FUND SCHEDULE OF ENVIRONMENTAL INFRASTRUCTURE TRUST LOANS FOR THE YEAR ENDED DECEMBER 31, 2022

Balance December 31, $\frac{2022}{}$	295,000.00	233,135.78	\$ 528.135.78
Decreased	\$ 35,000.00 \$	33,305.07	\$ 68.305.07
Balance December 31, 2021	\$ 330,000.00	266,440.85	\$ 596.440.85
Interest <u>Rate</u>	4.00% 3.50% 4.00%	0.00 0.00 0.00 0.00 0.00 0.00 0.00 0.0	
Amount	\$ 40,000.00 40,000.00 45,000.00	11,101.69 22,203.38 11,101.69 22,203.38 11,101.69 22,203.38 11,101.69 22,203.38 11,101.69 22,203.38 11,101.69 22,203.38 11,101.69 22,203.38 11,101.69	
Date	08/01/23-25 08/01/26 08/01/27-29	02/01/23 08/01/23 02/01/24 08/01/24 02/01/25 02/01/26 08/01/26 08/01/27 02/01/27 02/01/28 08/01/29 08/01/29	
Date of Loan	03/10/10	03/10/10	
Amount	\$ 655,000.00	1,964,000.00	
Improvement Description	Trust Loan - Series A (DW-ARRA)	Fund Loan - Winter 2010	

EXHIBIT D-20

BOROUGH OF KEANSBURG COUNTY OF MONMOUTH, NEW JERSEY WATER AND SEWER UTILITY CAPITAL FUND RESERVE FOR CAPITAL PROJECTS FOR THE YEAR ENDED DECEMBER 31, 2022

Balance, December 31, 2021	\$	438,655.66
Increased By: 2% Revenue Collected from Utility Operating Fund		90,848.22
270 Revenue Conceied from Othicy Operating Fund		70,040.22
		529,503.88
Decreased By:		
Record Ord. #1683		431,832.48
Balance, December 31, 2022	\$	97,671.40
Balance, December 31, 2022	Ψ	77,071.40

BOROUGH OF KEANSBURG COUNTY OF MONMOUTH, NEW JERSEY WATER AND SEWER UTILITY CAPITAL FUND SCHEDULE OF IMPROVEMENT AUTHORIZATIONS FOR THE YEAR ENDED DECEMBER 31, 2022

ĺ								8	00	
1022	Unfunded		'	'			•	830,000.00	830,000.00	
ber 31, 2	ו	4	se						S	
Balance, December 31, 2022	Funded	1	8,897.00	6,237.91	10,360.77		9,723.15		35,218.83	
		,	S						S	
Transferred to Encumbrances	Payable				8,202.41	22,401.02	34,052.98	572,542.14	637,198.55	
Tr		4	S						S	
	Expended			,	,	•		1,297,457.86	\$ 1,297,457.86	
		•	s						S	
Transferred from Encumbrances	Payable			,	8,202.41	22,401.02	34,052.98	i	64,656.41	
Tr		•	S						S	1 11
2022	Authorizations	,	-	•	•	•	•	2,700,000.00	\$ 2,700,000.00	400,000.00 860,000.00 431,832.48 1,008,167.52 2,700,000.00
ж 31, 2021	Unfunded				,		,		1	Capital Improvement Fund s Authorized But Not Issued Reserve for Capital Projects Grants Receivable
ecembe		•	S						S	ital Imp norized] rve for C Gra
Balance, December 31, 2021	Funded		8,897.00	6,237.91	10,360.77	•	9,723.15	•	\$ 35,218.83	Capital Improvement Fund Bond & Notes Authorized But Not Issued Reserve for Capital Projects Grants Receivable
Ordinance	Amount		\$ 3,125,000.00	400,000.00	1,200,000.00	895,000.00	675,000.00	2,700,000.00		Во
	Improvement Description	441/1466/ Design Desalination System Water	Plant	Desalinization System Water Plant	Various Water/Sewer Improvements	Well #5	Various Water/Sewer Improvements	Rehabiliation of Water Storage Tank		
Ordinance	Number	1441/1466/	1493	1513	1565	1604/1648	1636	1683		

BOROUGH OF KEANSBURG COUNTY OF MONMOUTH, NEW JERSEY WATER AND SEWER UTILITY CAPITAL FUND SCHEDULE OF RESERVE FOR AMORTIZATION FOR THE YEAR ENDED DECEMBER 31, 2022

Balance, December 31, 2021		\$ 27,245,419.98
Increased By:		
Bonds Paid By Operating Budget	\$ 105,000.00	
Loans Paid By Operating Budget	68,305.07	
Prior Year Adjustment to Fixed Capital Authorized		
and Uncompleted	33,750.00	
-		
		207,055.07
		27,452,475.05
Decreased By:		
Prior Year Adjustment		99,875.24
Balance, December 31, 2022		\$ 27.352.599.81

BOROUGH OF KEANSBURG COUNTY OF MONMOUTH, NEW JERSEY WATER AND SEWER UTILITY CAPITAL FUND SCHEDULE OF RESERVE FOR DEFERRED AMORTIZATION FOR THE YEAR ENDED DECEMBER 31, 2022

Balance, December 31, 2021		\$ -
Increased By:		
Funded Improvement Authorizations	\$ 1,840,000.00	
Prior Year Adjustment	99,875.24	
		1,939,875.24
Balance, December 31, 2022		\$ 1,939,875.24

BOROUGH OF KEANSBURG COUNTY OF MONMOUTH, NEW JERSEY WATER AND SEWER UTILITY CAPITAL FUND SCHEDULE OF RESERVE FOR CAPITAL IMPROVEMENT FUND FOR THE YEAR ENDED DECEMBER 31, 2022

Balance, December 31, 2021	\$ 488,500.00
Decreased By:	
Improvement Authorization Ord. #1683	 400,000.00
Balance, December 31, 2022	\$ 88,500.00

EXHIBIT D-25

BOROUGH OF KEANSBURG COUNTY OF MONMOUTH, NEW JERSEY WATER AND SEWER UTILITY OPERATING FUND SCHEDULE OF MUNICIPAL LIENS FOR THE YEAR ENDED DECEMBER 31, 2022

Balance, December 31, 2021	\$ 6,099.79
Decreased By:	
Foreclosed	 6,099.79
Balance, December 31, 2022	\$ _

BOROUGH OF KEANSBURG COUNTY OF MONMOUTH, NEW JERSEY WATER AND SEWER UTILITY CAPITAL FUND SCHEDULE OF BONDS AND NOTES AUTHORIZED BUT NOT ISSUED FOR THE YEAR ENDED DECEMBER 31, 2022

Ordinance <u>Number</u>	Improvement Description	Balance December 31, <u>2021</u>	Improvement Authorizations	Balance December 31, 2022
1683	Rehabiliation of Water Storage Tank	\$ -	\$ 860,000.00	\$ 860,000.00
		\$ -	\$ 860,000.00	\$ 860,000.00

GENERAL FIXED ASSETS ACCOUNT GROUP

BOROUGH OF KEANSBURG COUNTY OF MONMOUTH, NEW JERSEY GENERAL FIXED ASSETS ACCOUNT GROUP SCHEDULE OF GENERAL FIXED ASSETS FOR THE YEAR ENDED DECEMBER 31, 2022

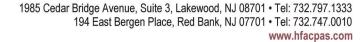
	Ι	Balance December 31, 2021		Additions]	Balance December 31, 2022
Land	\$	5,649,364.47	\$	-	\$	5,649,364.47
Buildings		6,471,728.52		975,264.74		7,446,993.26
Improvements		10,974,310.50		13,400.00		10,987,710.50
Machinery and Equipment		7,354,119.76	_	1,321,670.53		8,675,790.29
	\$	30,449,523.25	\$	2,310,335.27	\$	32,759,858.52

SINGLE AUDIT SECTION

BOROUGH OF KEANSBURG

PART II

SINGLE AUDIT SECTION FOR THE YEAR ENDED DECEMBER 31, 2022





INDEPENDENT AUDITOR'S REPORT ON COMPLIANCE FOR EACH MAJOR PROGRAM AND ON INTERNAL CONTROL OVER COMPLIANCE REQUIRED BY NEW JERSEY OMB CIRCULAR 15-08

The Honorable Mayor and Members of the Borough Council Borough of Keansburg Keansburg, New Jersey 07734

Report on Compliance for Each State Program

Opinion on Each State Program

We have audited the Borough of Keansburg's compliance with the types of compliance requirements identified as subject to audit in the *New Jersey State Aid/Grant Compliance Supplement* that could have a direct and material effect on each of Borough of Keansburg's major state programs for the year ended December 31, 2022. The Borough of Keansburg's major state programs are identified in the summary of auditor's results section of the accompanying schedule of findings and questioned costs.

In our opinion, the Borough of Keansburg complied, in all material respects, with the types of compliance requirements referred to above that could have a direct and material effect on each of its major state programs for the year ended December 31, 2022.

Basis for Opinion on Each State Program

We conducted our audit of compliance in accordance with auditing standards generally accepted in the United States of America; the standards applicable to financial audits contained in *Government Auditing Standards*, issued by the Comptroller General of the United States; the audit requirements of New Jersey OMB's Circular 15-08, *Single Audit Policy for Recipients of Federal Grants, State Grants and State Aid;* and audit requirements prescribed by the Division of Local Government Services, Department of Community Affairs, State of New Jersey. Our responsibilities under those standards and New Jersey OMB's Circular 15-08 are further described in the Auditor's Responsibilities for the Audit of Compliance section of our report.

We are required to be independent of the Borough of Keansburg and to meet our other ethical responsibilities, in accordance with relevant ethical requirements relating to our audit. We believe that the audit evidence we have obtained is sufficient and appropriate to provide a basis for our opinion on compliance for each state program. Our audit does not provide a legal determination of the Borough of Keansburg's compliance with the compliance requirements referred to above.

Responsibilities of Management for Compliance

Management is responsible for compliance with the requirements referred to above and for the design, implementation, and maintenance of effective internal control over compliance with the requirements of laws, statutes, regulations, rules, and provisions of contracts or grant agreements applicable to the Borough of Keansburg's state programs.

Auditor's Responsibilities for the Audit of Compliance

Our objectives are to obtain reasonable assurance about whether material noncompliance with the compliance requirements referred to above occurred, whether due to fraud or error, and express an opinion on the Borough of Keansburg's compliance based on our audit. Reasonable assurance is a high level of assurance but is not absolute assurance and therefore is not a guarantee that an audit conducted in accordance with generally accepted auditing standards, *Government Auditing Standards*, and New Jersey OMB's Circular 15-08 will always detect material noncompliance when it exists. The risk of not detecting material noncompliance resulting from fraud is higher than for that resulting from error, as fraud may involve collusion, forgery, intentional omissions, misrepresentations, or the override of internal control. Noncompliance with the compliance requirements referred to above is considered material if there is a substantial likelihood that, individually or in the aggregate, it would influence the judgment made by a reasonable user of the report on compliance about the Borough of Keansburg's compliance with the requirements of each state program as a whole.

In performing an audit in accordance with generally accepted auditing standards, *Government Auditing Standards*, and New Jersey OMB's Circular 15-08, we:

- Exercise professional judgment and maintain professional skepticism throughout the audit.
- Identify and assess the risks of material noncompliance, whether due to fraud or error, and design and perform audit procedures responsive to those risks. Such procedures include examining, on a test basis, evidence regarding the Borough of Keansburg's compliance with the compliance requirements referred to above and performing such other procedures as we considered necessary in the circumstances.
- Obtain an understanding of the Borough of Keansburg's internal control over compliance relevant to the audit in order to design audit procedures that are appropriate in the circumstances and to test and report on internal control over compliance in accordance with New Jersey OMB's Circular 15-08, but not for the purpose of expressing an opinion on the effectiveness of the Borough of Keansburg's internal control over compliance. Accordingly, no such opinion is expressed.

We are required to communicate with those charged with governance regarding, among other matters, the planned scope and timing of the audit and any significant deficiencies and material weaknesses in internal control over compliance that we identified during the audit.

Report on Internal Control over Compliance

A deficiency in internal control over compliance exists when the design or operation of a control over compliance does not allow management or employees, in the normal course of performing their assigned functions, to prevent, or detect and correct, noncompliance with a type of compliance requirement of a state program on a timely basis. A material weakness in internal control over compliance is a deficiency, or a combination of deficiencies, in internal control over compliance, such that there is a reasonable possibility that material noncompliance with a type of compliance requirement of a state program will not be prevented, or detected and corrected, on a timely basis. A significant deficiency in internal control over compliance is a deficiency, or a combination of deficiencies, in internal control over compliance with a type of compliance requirement of a state program that is less severe than a material weakness in internal control over compliance, yet important enough to merit attention by those charged with governance.

Our consideration of internal control over compliance was for the limited purpose described in the Auditor's Responsibilities for the Audit of Compliance section above and was not designed to identify all deficiencies in

internal control over compliance that might be material weaknesses or significant deficiencies in internal control over compliance. Given these limitations, during our audit we did not identify any deficiencies in internal control over compliance that we consider to be material weaknesses, as defined above. However, material weaknesses or significant deficiencies in internal control over compliance may exist that were not identified.

Our audit was not designed for the purpose of expressing an opinion on the effectiveness of internal control over compliance. Accordingly, no such opinion is expressed.

The purpose of this report on internal control over compliance is solely to describe the scope of our testing of internal control over compliance and the results of that testing based on the requirements of New Jersey OMB's Circular 15-08. Accordingly, this report is not suitable for any other purpose.

Respectfully Submitted,

HOLMAN FRENIA ALLISON, P.C.

Robert W. Allison Certified Public Accountant Registered Municipal Accountant RMA No. 483

Lakewood, New Jersey July 12, 2023

BOROUGH OF KEANSBURG COUNTY OF MONMOUTH, NEW JERSEY SCHEDULE OF EXPENDITURES OF STATE FINANCIAL ASSISTANCE FOR THE YEAR ENDED DECEMBER 31, 2022

State Program	State GMIS Number	Grant Award <u>Period</u>	Grant Award State Share	Program Expenditures	Passed through to Sub-recipients	Total Expenditures
New Jersev Department of Transportation: FY2022 NJDOT - Ordinance #1684 - Randall Place, Grove Place Road Improvements	480-078-6320-XXX	2022	232,600.00	\$ 232,600.00	· ·	\$ 232,600.00
Total New Jersey Department of Transportation				232,600.00		232,600.00
New Jersev Department of Community Affiars: Keansburg Public Beach Program - Beach Pavillion at Baywalk East	Unavailable	2022	1,000,000.00	975,264.74		975,264.74
Total New Jersey Department of Community Affairs				975,264.74		975,264.74
New Jersey Department of Law and Public Safety:						
Safe and Secure Communities Program FY2022	100-066-1020-107	2022	32,400.00	32,400.00	1	32,400.00
Safe and Secure Communities Program FY2022 - Match	100-066-1020-107	2022	186,712.00	186,712.00		186,712.00
Drunk Driving Enforcement Fund - FY2022	100-078-6400-6400	2022	2,125.20	2,125.20		2,125.20
Body Armor Replacement Fund - FY2022	066-1020-718-001	2022	6,263.95	6,263.95		6,263.95
Bulletproof Vest Partnership	Unavailable	2022	6,486.70	6,486.70		6,486.70
Total New Jersey Department of Law and Public Safety				233,987.85		233,987.85
New Jersey Department of Environmental Protection and Energy:						
Clean Communities Program - FY2022	042-4900-765-004	2022	12,278.32	12,278.32	•	12,278.32
Total New Jersey Department of Environmental Protection and Energy				12,278.32		12,278.32
Total Expenditures of State Financial Assistance				\$ 1,454,130.91	-	\$ 1,454,130.91

BOROUGH OF KEANSBURG NOTES TO SCHEDULES OF EXPENDITURES OF STATE FINANCIAL ASSISTANCE FOR THE YEAR ENDED DECEMBER 31, 2022

Note 1. Basis of Presentation

The accompanying schedules of expenditures of state financial assistance present the activity of all state financial assistance programs of the Borough of Keansburg. The Borough is defined in Note 1 of the basic financial statements. The information in these schedules is presented in accordance with the requirements of New Jersey OMB's Circular 15-08, Single Audit Policy for Recipients of Federal Grants, State Grants and State Aid. All state awards received directly from state agencies, as well as state financial assistance passed through other government agencies is included on the schedule of expenditures of state financial assistance.

Note 2. Summary of Significant Accounting Policies

The accompanying schedules of state financial assistance are presented using the modified accrual basis of accounting as promulgated by the State of New Jersey, Department of Community Affairs, Division of Local Government Services, which is described in the Notes to the Financial Statements, Note 1.

The amounts shown as current year expenditures represent only the state grant portion of the program costs. Such expenditures are recognized following the cost principles contained in the State of New Jersey OMB's Circular 15-08, Single Audit Policy for Recipients of Federal Grants, State Grants and State Aid, wherein certain types of expenditures are not allowable or are limited as to reimbursement.

Note 3. Relationship to Basic Financial Statements

Amounts reported in the accompanying schedules agree with amounts reported in the Borough's financial statements. Expenditures from awards are reported in the Borough's financial statements as follows:

	State
Grant Fund	\$ 1,221,530.91
General Capital Fund	232,600.00
Total	\$ 1,454,130.91

BOROUGH OF KEANSBURG NOTES TO SCHEDULES OF EXPENDITURES OF STATE FINANCIAL ASSISTANCE FOR THE YEAR ENDED DECEMBER 31, 2022

Note 4. Relationship to State Financial Reports

The regulations and guidelines governing the preparation of state financial reports vary by state agency and among programs administered by the same agencies. Accordingly, the amounts reported in the state financial reports do not necessarily agree with the amounts reported in the accompanying Schedules, which is prepared on the modified accrual basis of accounting as explained in Note 2.

Note 5. State Loans Outstanding

The Borough had no loan balances outstanding at December 31, 2022.

Note 6. Contingencies

Each of the grantor agencies reserves the right to conduct additional audits of the Borough's grant program for economy, efficiency and program results. However, the Borough's administration does not believe such audits would result in material amounts of disallowed costs.

Note 7. Major Programs

Major programs are identified in the Summary of Auditor's Results section of the Schedule of Findings and Questioned Costs.

BOROUGH OF KEANSBURG SCHEDULE OF FINDINGS AND QUESTIONED COSTS FOR THE YEAR ENDED DECEMBER 31, 2022

Section I - Summary of Auditor's Results

Financial Statements

Type of auditor's report issued		Unmo	Adverse - GAAP, dified - Regulatory Basis
Internal control over financial reporting:			
1) Material weakness(es) identified?		yes	Xno
2) Significant deficiency(ies) identifie	d?	yes	X none reported
Noncompliance material to financial states	ments noted?	yes	Xno
Federal Awards - Not Applicable			
State Financial Assistance			
Dollar threshold used to determine Type A	A programs		\$ 750,000.00
Auditee qualified as low-risk auditee?		yes	no
Internal control over major programs:			
1) Material weakness(es) identified?		yes	<u>X</u> no
2) Significant deficiency(ies) identifie	d?	yes	Xno
Type of auditor's report issued on complia	nce for major programs		Unmodified
Any audit findings disclosed that are required in accordance with New Jersey OMB's	*	yes	Xno
Identification of major programs:			
State Grant/Project Number(s)	Name of State Program		
Unavailable	New Jersey Department of Comm	unity Affairs -	Public Beach Program

BOROUGH OF KEANSBURG SCHEDULE OF FINDINGS & QUESTIONED COSTS FOR THE YEAR ENDED DECEMBER 31, 2022

Section II – Financial Statement Findings

This section identifies the significant deficiencies, material weaknesses and instances of noncompliance related to the basic financial statements that are required to be reported in accordance with *Government Auditing Standards* and with audit requirements prescribed by the Division of Local Government Services, Department of Community Affairs, State of New Jersey.

None.

BOROUGH OF KEANSBURG SCHEDULE OF FINDINGS & QUESTIONED COSTS FOR THE YEAR ENDED DECEMBER 31, 2022

Section III – State Financial Assistance Findings & Questioned Costs

This section identifies the significant deficiencies, material weaknesses and instances of noncompliance, including questioned costs, related to the audit of major state programs, as required by New Jersey OMB's Circular 15-08.

None.		
None.		

BOROUGH OF KEANSBURG SUMMARY SCHEDULE OF PRIOR YEAR AUDIT FINDINGS AND QUESTIONED COSTS AS PREPARED BY MANAGEMENT FOR THE YEAR ENDED DECEMBER 31, 2022

This section identifies the status of prior year findings related to the financial statements and state financial assistance that are required to be reported in accordance with *Government Auditing Standards*, and New Jersey OMB's Circular 15-08.

FINANCIAL STATEMENT FINDINGS

No Prior Year Findings.

STATE FINANCIAL ASSISTANCE

N/A – No State Single Audit in prior year.

FEDERAL AWARDS

N/A – No Federal Single Audit in prior year.

BOROUGH OF KEANSBURG

PART III

LETTER OF COMMENTS AND RECOMMENDATIONS – REGULATORY BASIS FOR THE YEAR ENDED DECEMBER 31, 2022

OFFICIALS IN OFFICE AND SURETY BONDS

The following officials were in office at December 31, 2022

<u>Name</u> <u>Title</u>

George F. Hoff Mayor

Thomas Foley

James Cocuzza, Sr.

Michael Donaldson

Sean Tonne

Raymond O'Hare

Patrick DeBlasio

Deputy Mayor

Councilmember

Councilmember

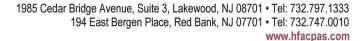
Borough Manager

Chief Financial Officer

Thomas Cusick Borough Clerk/Tax Collector

John O. Bennett, III, Esq. Borough Attorney Sharon Devaney Court Administrator

James DellaPietro Department of Public Works Supervisor Steve Ussman Water and Sewer Department Supervisor





Honorable Mayor and Members of the Borough Council Borough of Keansburg Keansburg, New Jersey 07734

In accordance with requirements prescribed by the Division of Local Government Services, Department of Community Affairs, State of New Jersey, the following are the *General Comments* and *Recommendations* for the year ended December 31, 2022.

GENERAL COMMENTS:

Contracts and Agreements required to be advertised by (N.J.S.A.40A:11-4)

N.J.S.A.40A:11-4 states every contract or agreement, for the performance of any work or furnishing or hiring of any materials or supplies, the cost or the contract price whereof is to be paid with or out of public funds not included within the terms of Section 3 of this act, shall be made or awarded only by the Governing Body of the contracting unit after public advertising for bids and bidding therefore, except as is provided otherwise in this act or specifically by any other Law. No work, materials or supplies shall be undertaken, acquired or furnished for a sum exceeding in the aggregate the bid threshold, except by contract or agreement.

The bid threshold in accordance with N.J.S.A. 40A:II-4 was \$44,000 for the year ended December 31, 2022.

It is pointed out that the governing body of the municipality has the responsibility of determining whether the expenditures in any category will exceed the statutory minimum within the fiscal year. Where question arises as to whether any contract or agreement might result in violation of the statute, the solicitor's opinion should be sought before a commitment is made.

Inasmuch as the system of records did not provide for an accumulation of payments for categories for the performance of any work or the furnishing or hiring of any materials or supplies, the results of such an accumulation could not reasonably be ascertained. Disbursements were reviewed, however, to determine whether any clear-cut violations existed.

Our examination of expenditures did not reveal any individual payments or contracts in excess of the bid threshold "for the performance of any work, or the furnishing of any materials, supplies or labor" other than those where bids had been previously sought by public advertisement or where a resolution had been previously adopted under the provisions of *N.J.S.A.40A:11-6*.

Collection of Interest on Delinquent Taxes and Assessments

N.J.S.54:4-67, provides the method for authorizing interest and the maximum rates to be charged for the nonpayment of taxes or assessments on or before the date when they would become delinquent.

The governing body on January 5, 2022 adopted the following resolution authorizing interest to be charged on delinquent taxes:

NOW THEREFORE, BE IT RESOLVED, that if said taxes are deemed to be delinquent for non-payment of taxes, the Tax Collector shall charge eight (8%) percent per annum on the first \$1,500.00 of the delinquency, and eighteen (18%) percent per annum on any amount in excess of \$1,500.00; and

BE IT FURTHER RESOLVED, by the Borough Council of the Borough of Keansburg, that the Tax Collector shall allow that no interest will be charged on payments received and made by the tenth calendar day following the date upon which the same became payable; and

BE IT FURTHER RESOLVED, by the Borough Council of the Borough of Keansburg, that the Tax Collector shall charge, in addition to the interest for delinquent taxes, as noted above, a penalty of six (6%) percent of the amount of the delinquency in taxes in excess of \$10,000.00 to a taxpayer who fails to pay the delinquency prior to the end of the calendar year.

It appears from an examination of the Collector's record that interest was collected in accordance with the foregoing resolution.

OTHER COMMENTS (FINDINGS):		
None.		
RECOMMENDATIONS:		
None.		

Appreciation

We express our appreciation for the assistance and courtesies extended to the members of the audit team.

Respectfully submitted,

HOLMAN FRENIA ALLISON, P. C.

Robert W. Allison Certified Public Accountant Registered Municipal Accountant RMA No. 483

Lakewood, New Jersey July 12, 2023